
# coronavirus.nt.gov.au

National advice hotline **1800 020 080 (tel:1800020080)** 

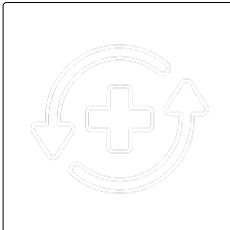
## **Current status**

### **Latest numbers**

Data last updated 08 October 2020 8:00am









# 34 people recovered



**744** required to quarantine



150 infringements issued



32,841 compliance checks completed

**53,102** arrived by air since 17 July 2020

52,991 arrived by road since 17 July 2020

1,816
arrived by sea or rail since 17 July 2020

| Date                  | Arrivals by road | Arrivals by air | Arrivals by sea | Arrivals by rail | Total for date |
|-----------------------|------------------|-----------------|-----------------|------------------|----------------|
| 28-29/03/2020         | 156              | 527             | 0               | 0                | 683            |
| 30/03/2020-5/4/2020   | 726              | 1333            | 2               | 0                | 2063           |
| 6/4/2020-12/04/2020   | 45               | 179             | 7               | 0                | 238            |
| 13/04/2020-19/04/2020 | 75               | 57              | 10              | 0                | 152            |
| 20/04/2020-26/04/2020 | ) 48             | 47              | 0               | 0                | 95             |
| 27/04/2020-3/5/2020   | 85               | 71              | 0               | 0                | 156            |
| 4/05/2020-10/05/2020  | 60               | 169             | 0               | 0                | 229            |
| 11/05/2020-17/05/2020 | 93               | 156             | 1               | 0                | 251            |
| 18/05/2020-24/05/2020 | 102              | 170             | 0               | 0                | 272            |
| 25/05/2020-31/05/2020 | 111              | 109             | 2               | 0                | 224            |
| 1/06/2020-7/06/2020   | 111              | 153             | 0               | 0                | 264            |
| 8/06/2020-14/06/2020  | 47               | 192             | 4               | 0                | 247            |
| 15/06/2020-21/06/2020 | 570              | 968             | 2               | 0                | 1542           |

| Date                  | Arrivals by road | Arrivals by air | Arrivals by<br>sea | Arrivals by rail | Total for date |
|-----------------------|------------------|-----------------|--------------------|------------------|----------------|
| 22/06/2020-27/06/2020 | 287              | 574             | 0                  | 0                | 861            |
| 28/06/2020-5/07/2020  | 373              | 352             | 0                  | 0                | 725            |
| 6/07/2020-12/07/2020  | 242              | 621             | 0                  | 0                | 863            |
| 13/07/2020-19/07/2020 | 340              | 643             | 0                  | 0                | 983            |
| 20/07/2020-26/07/2020 | 16               | 318             | 0                  | 0                | 334            |
| 27/07/2020-29/07/2020 | 90               | 1524            | 0                  | 0                | 1614           |

### **National data**

A quick overview of the current coronavirus (COVID-19) situation in Australia is available on the <u>Australian Government's Health Department website</u> (https://www.health.gov.au/news/health-alerts/novel-coronavirus-2019-ncov-health-alert/coronavirus-covid-19-current-situation-and-case-numbers).

It is updated based on information supplied to the Australian Government by all states and territories at 3pm the previous day. Therefore some of the Territory statistics may vary from the content on this website. The Northern Territory Government coronavirus site is updated more regularly, and is the best source of current Territory data.

### **Community Transmission**

Currently, there is no evidence of community transmission in the Northern Territory. States and Territories may introduce additional measures, such as enhanced testing, to control community transmission of infection if it occurs. It may be important that these additional measures are localised to a town, region, or larger geographical area depending on the circumstances.

The State or Territory Chief Health Officer will decide on these measures based on the local epidemiology of the disease.

Last updated: 13 September 2020