

CONTACT / FOR MEDIA

Q Search...

WHAT'S NEW ▼ TOPICS ▼ SERVICES ▼ RESEARCH AND EXPERT WORK ▼ STATISTICS ▼ PUBLICATIONS ▼ ABOUT US ▼ **INFECTIOUS DISEASES** AND **VACCINATIONS**

What's new

Diseases and disease

Vaccines A to Z

Information about vaccinations

Surveillance and registers

Services and contact information



- CORONAVIRUS COVID-19 LATEST UPDATES
- **SITUATION UPDATE ON CORONAVIRUS**

INFECTIOUS DISEASES AND VACCINATIONS

What's new

Coronavirus COVID-19 – Latest Updates

Situation update on coronavirus

Map application on corona cases

The COVID-19 epidemic: regional situation, recommendation s and restrictions

Statistics on deaths related to COVID-19

Situation update on coronavirus

Suomeksi / På svenska



Corona map

thl.fi/coronamap

The corona map is updated daily at noon. The map has information on daily numbers of confirmed cases and tested samples as well as cumulative numbers of confirmed cases and deaths. The map also shows the incidence of the disease, and the number of cases and tests by hospital district and municipality.

Updated on Thu, 31 December at 14:30.

Finland's situation in brief

- Reported cases in total: **36,107** (+249*)
- Tested samples in total approx. **2,466,500** (+6,700*)
- A total of **561** (+5*) deaths associated with the disease have been reported.
- Number of patients in hospital district hospitals: 80 (-3*)

BACK TO MAIN PAGE

Back to Coronavirus COVID-19 – Latest updates main page

WHAT'S NEW

31 Dec 2020

Fewer people were tested for coronavirus during Christmas week -Number of reported cases fell

23 Dec 2020

Coronavirus test recommended for Compilation of statistics for COVID-19 cases

- Number of patients in city and healthcare center hospitals: 92 (-6*)
- The number of people in intensive care: 27 (-3*) *The information was updated on Thursday 31 December and shows the change compared to yesterday. On the corona map, information about confirmed cases and tested specimens is updated every day. Case and sample volumes may be adjusted retrospectively as more information becomes available. Also see below for information on Reporting of data.
- Information on the regional epidemic situation by hospital district: Regional restrictions and recommendations
- Laboratories have a testing capacity of more than **26,000** samples per day. In addition, the introduction of antigen tests in some areas will further increase the capacity.
- An estimated 29,000 people have recovered, which is about 80% of reported cases. The estimate is based on the follow-up of the observed cases over a period of three weeks (21 days). A person is considered to have recovered, when they do not have any follow-up data related to the progress of the illness after 3 weeks have passed from diagnosis. The estimate is updated once a week on Wednesdays, the estimate was last updated on 30 December.

travellers arriving from the UK on or after 7 December, regardless of

21 Dec 2020

THL's study: Majority of people who have had a coronavirus infection retain antibodies for over six months

whether they have

symptoms or not

20 Dec 2020

THL recommends that passenger air traffic from the United Kingdom to Finland be interrupted for two weeks

17 Dec 2020

Alarming increase in infections among older adults

See all news on Coronavirus (>)

Coronavirus vaccines

Number of vaccination doses administered: 1767* *There are still problems in data transfer that are being fixed. The number of vaccinated persons will be specified retroactively.

Week	Vaccine doses received	Vaccine doses to be received
52/2020	approx. 10,000	
53/2020	approx. 40,000	
1/2021		approx. 50,000
2/2021		approx. 50,000

The number of doses is based on the vaccination register. The information was updated on 31 December.

On this page

- · Hybrid Strategy indicators
- Information by region
- Coronavirus-related deaths
- The current status of the epidemic in other countries
- Reporting of information

Indicators on the effectiveness of Finland's hybrid strategy

The effectiveness of Finland's hybrid strategy in combating the coronavirus epidemic is monitored using epidemiological, medical, and functional indicators.

The monitoring report by the Situational Picture and Modelling Working Group appointed by the Ministry of Social Affairs and Health is published once a week on the THL website: Monitoring of the coronavirus (in Finnish).

Information by region

The regional incidence will be monitored in the situation review for 14-day monitoring periods. A comparison of 14 day monitoring periods will reflect changes in incidence and the status of the epidemic over a longer period of time.

Regional incidence has changed as follows during the last **14 days** (15–28 December) compared to the previous 14-day monitoring period (1 December – 14 December):

- Incidence has increased in 4/21 regions compared to the previous 14 days.
- The largest number of new cases have been recorded in the hospital districts of Helsinki and Uusimaa,
 Southwest Finland, Pirkanmaa, Central Finland, North Ostrobothnia and Päijät-Häme.
- In the other regions where new cases have been diagnosed, there have been under a hundred new cases per region during the latest 14-day monitoring period.
- Incidence decreased or remained the same in 17/21 hospital districts.
- New cases were diagnosed in all regions during the most recent 14-day monitoring period.

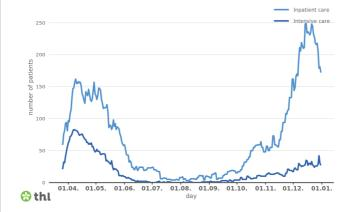
For more information on the regional epidemic situation by hospital district:

Regional restrictions and recommendations

People hospitalised due to coronavirus and deaths associated with the disease

Catchment area	In specialised health care	In healthcare center hospitals	In intensive care	Hospitalised, total number	Deaths (cumulative)
Helsinki University Hospital catchment area	43	46	17	106	386
Kuopio University Hospital catchment area	9	4	5	18	68
Oulu University Hospital catchment area	3	6	2	11	29
Tampere University Hospital catchment area	16	23	1	40	38
Turku University Hospital catchment area + Åland	9	13	2	24	40
Nationwide total	80	92	27	199	561

The table shows the number of patients that have been hospitalised due to COVID-19 and the number of deaths associated with the disease by catchment area. The figures are based on information reported by the hospital districts. The patient situation is reported by catchment area to ensure patient privacy. Turku University Hospital catchment area also includes data for Åland. Information has been updated on 31 December.



The graph shows the number of people in hospital care and intensive care in Finland. The figures are based on information reported by the hospital districts. The information was updated on 31 December. As of week 50, more comprehensive information on COVID-19 patients in city and health center hospitals has also been reported to THL.

About intensive care

- A national office for the coordination of intensive care headed by the Kuopio University Hospital (KUS) maintains the national situational picture on intensive care (in Finnish).
- Monthly reports provide more information on intensive care capacity, treatment periods, age and gender distribution and on the previous health status of patients.

Situation update on intensive care on 2/12/2020 (Office coordinating intensive care, in Finnish, PDF 715 kt)

Coronavirus-related deaths

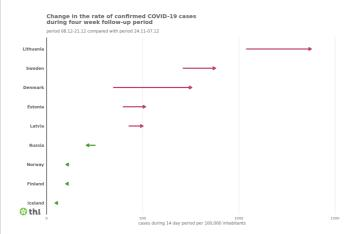
- The corona map has information on deaths related to COVID-19 according to the date of death, and on the age distribution of the deceased.
- More detailed information on where the deceased had been treated immediately prior to their death has been collected from hospital districts on all 561 individuals: Of the deceased, 23 per cent were in specialised medical care, 41 per cent in primary health care units, 35 per cent in social welfare 24-hour units and 1 per cent at home or elsewhere.
- Until Thursday 31 December, the National Infectious
 Diseases Register has accumulated information on
 537 fatalities and more detailed information is available
 on these. Of them, 50 percent were men and 50 percent
 were women. The median age of the deceased is 84.
- The majority (over 95 percent) of the deceased persons

for whom more detailed health information is available had one or more long-term illnesses.

 The coronavirus epidemic has not increased overall mortality in Finland. Deaths among working-age people are very rare and no deaths related to coronavirus disease in children and adolescents have been reported in Finland.

The current status of the epidemic in other countries

- We update the current status of the epidemic in other countries once a week on Wednesday. You can look at the global situation daily from the links below.
- Globally, the incidence of new cases is currently highest on the American continents and in Europe. A high number of cases is also still being reported in Russia.
- In Finland's neighbouring areas, incidence rates have risen in several countries, mostly in Denmark, Lithuania and Sweden.
- Number of cases in different countries (WHO)
- Coronavirus disease (COVID-19) outbreak (WHO)
- Numbers of cases in European countries (WHO)
- A summary of cases diagnosed in Europe on the ECDC website.
- COVID-19 (ECDC)



The graph shows the incidence of diagnosed COVID-19 cases in the Nordic countries, Baltic states and Russia for the two previous 14-day monitoring periods. The direction and colour of the arrow indicate a decrease (Green) or an increase (Red) in incidence. If the incidence has remained the same, it is shown in the graph with a green arrowhead. The graph's cases have been listed according to their reporting date based on publicly available information the European Centre for Disease Prevention and Control (ECDC). The graph is updated once a week on Wednesdays for the situation update. Graph updated on 30 December.

Reporting of information

- Hospital districts report the numbers for patients in hospital care and deaths associated with the disease.
 - The hospital districts report the number of patients hospitalised for coronavirus in their area to THL, regardless of where the patient is being treated. The number of patients in hospital district hospitals has been comprehensively reported throughout the epidemic. On the other hand, information reported by the hospital districts on the number of patients in city and healthcare center hospitals has been partly incomplete. Patients receiving intensive care have been recorded separately throughout the epidemic.
- New cases are reported to the National Infectious
 Diseases Register according to the date the sample was taken.
 - The reported new cases can be spread over several days due to reporting delays. Delays can be related to, for example, the recording of samples and data transfer.
 - The National Infectious Diseases Register
 automatically combines physician's reports and
 laboratory reports concerning the same person
 into a single case. As data is combined, daily case
 numbers may change and become more specific,
 - Information may also change regionally, if more background information is available on persons and the cases are then recorded in another area.
 - All confirmed COVID-19 cases are reported to the National Infectious Diseases Register regardless of where the cases are treated.
 - The National Infectious Diseases Register (NIDR)
 retrieves information on deaths from the
 Population Information System on all cases
 recorded in the NIDR. It is estimated that COVID-19
 has been involved in the chain of events leading to
 the death, if a person with a positive COVID-19 test
 result has died within one month after the initial
 sample collection. The estimated total number of
 deaths associated with the disease recorded in the
 National Infectious Diseases Register may differ
 from the numbers reported by hospital districts.
- Tested samples are reported according to their date of analysis.
 - Laboratories report the number of tested samples to the Finnish Institute for Health and Welfare by hospital district. Data on sample numbers may also change when these are checked and specified retrospectively.

 More information: Statistics on deaths related to COVID-19

See also

- THL corona map
- More information on the corona map.
- THL symptoms map
- More information on the Symptoms Map

Research

THL is researching the spread of the coronavirus epidemic in the population and regionally. For more information on studies, see below:

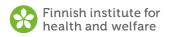
- Weekly report on the serological population study of the coronavirus epidemic
- Monitoring of coronavirus at wastewater treatment plants



Print

THL.FI

- **TOPICS**
- INFECTIOUS DISEASES AND VACCINATIONS
- WHAT'S NEW
- CORONAVIRUS COVID-19 LATEST UPDATES
- **SITUATION UPDATE ON CORONAVIRUS**















WHAT'S NEW	TOPICS	SERVICES	RESEARCH AND	STATISTICS
Press releases and news	Ageing	Information services and library	EXPERT WORK	Publication calendar
Events	Alcohol, tobacco and		Research at THL Projects Programmes THL Biobank	Statistics by topic
For media	addictions	Registry and archives		Data and services
News application	Chronic diseases	Special government services in social welfare and health care		Statistical databases
	Environmental health			
	Functioning		Population studies	statistics
	Gender equality		Data policy	Information for
	Health and welfare			researchers
	inequalities	PUBLICATIONS	ABOUT US	
	Infectious diseases and			

vaccinations Peer-reviewed scientific What is THL? articles (A1) Information Organisation management in social Peer-reviewed review Personnel welfare and healthcare articles in scientific journals (A2) Strategy Lifestyles and nutrition Non-refereed scientific Funding Show more... articles (B) Cooperation Scientific books Career opportunities (monographs) (C) Contact us Publications intended for professional communities (D) Publications intended for the general public (E)

© THL 2020 — FINNISH INSTITUTE FOR HEALTH AND WELFARE, PO BOX 30, FI-00271 HELSINKI • +358 29 524 6000 • FEEDBACK • ABOUT • CONTACT

Administrative sector of the Ministry of Social Affairs and Health



THL studies population health and welfare, effectiveness of health and welfare policies and services, environmental health as well as social problems.