						SUOMEKS	I PÅ SV	/ENSKA	IN ENGLISH
	h institute f 1 and welfa			CONTACT / FOR	MEDIA	Search			Q
WHAT'S NEW 🔻	TOPICS -	SERVICES -	RES	SEARCH AND EXPER	T WORK 🔻	STATIS	rics 🔻		
		PUBLICATIONS	5 <b>-</b>	ABOUT US 🔻					
								DISE AND	CTIOUS ASES CINATIONS
	What	<b>'s new</b> Dise		nd disease	Vaccir	nes A to Z			
					Inforn	nation abou	ut vaccina	ations	
	Surve	illance and regi	sters	Services and co	ontact info	rmation			

WHAT'S NEW

CORONAVIRUS COVID-19 – LATEST UPDATES

**ES AND VACCINATIONS** 

**SITUATION UPDATE ON CORONAVIRUS** 

INFECTIOUS DISEASES AND VACCINATIONS

What's new

Coronavirus COVID-19 – Latest Updates

Situation update on coronavirus

Map application on corona cases

The COVID-19 epidemic: regional situation, recommendation s and restrictions

Statistics on deaths related to COVID-19

# Situation update on coronavirus

Suomeksi / På svenska



The corona map is updated daily at noon. The map has information on daily numbers of confirmed cases and tested samples as well as cumulative numbers of confirmed cases and deaths. The map also shows the incidence of the disease, and the number of cases and tests by hospital district and municipality.

Updated on Thu, January 14th at 14:00.

# Finland's situation in brief

- Reported cases in total: **39,593** (+258\*)
- Tested samples in total approx. 2,619,000 (+21,000\*)
- A total of **616** (+6\*) deaths associated with the disease have been reported.
- Number of patients in hospital district

### BACK TO MAIN PAGE

Back to Coronavirus COVID-19 – Latest updates main page

### WHAT'S NEW

14 Jan 2021

COVID-19 vaccinations have progressed to nursing homes in the majority of Finland effective practices in place for extensive vaccinations

11 Jan 2021

hospitals: **71** (+1\*)

- Number of patients in city and healthcare center hospitals: 55 (+3\*)
- The number of people in intensive care: 29 (+1\*)

\*The information was updated on Thursday, January 14th and shows the change compared to yesterday. On the corona map, information about confirmed cases and tested specimens is updated every day. Case and sample volumes may be adjusted retrospectively as more information becomes available. The number of patients hospitalized for coronavirus and the deaths associated with the disease is based on the information reported to THL by the hospital districts. Also see below for information on Reporting of data.

- Information on the regional epidemic situation by hospital district: Regional restrictions and recommendations
- Laboratories have a testing capacity of more than
   26,000 samples per day. In addition, the introduction of antigen tests in some areas will further increase the capacity.
- The estimate of recovered patients will no longer be included in the situation update. The majority of those infected with coronavirus recover after having a mild disease. However, some long-term symptoms may be associated with the coronavirus disease. There are some long-term symptoms that are typical of the disease, and they are known as long COVID. THL blog: Are persistent coronavirus symptoms a separate disease? – what we know about "long COVID" (in finnish).

## Coronavirus vaccines

The information on the number of vaccination doses administered is based on information from Finnish National Vaccination Register. The information is specified retroactively and therefore the actual administered number of vaccination doses is higher than reported. According to THL's estimation, the actual number of administered vaccinations is approx. 50,000 doses (January 13th). Data transfer begins in several places on this week, and even then the information will be specified retroactively to the register. The vaccinations have started well in all catchment areas.

Catchment area Finnish National Vaccination Register's information on the administered vaccination doses More cases caused by the mutated coronavirus variant diagnosed in Finland

11 Jan 2021

THL updated the mask recommendation – wearing a mask is now recommended for people over 12 years of age

8 Jan 2021

In a sample of more than 600 coronavirus tests taken in the autumn no British or South African variants of the virus were found

5 Jan 2021

Cases of the new COVID-19 variant found in the UK diagnosed in Finland

See all news on Coronavirus

Catchment area	Finnish National Vaccination Register's information on the administered vaccination doses
Helsinki University Hospital catchment area	10,731
Kuopio University Hospital catchment area	6,304
Oulu University Hospital catchment area	5,810
Tampere University Hospital catchment area	5,166
Turku University Hospital catchment area + Åland	5,022
Nationwide total	33,033*

The table shows the number of vaccination doses administered by catchment area. The figures are based on information from Finnish National Vaccination Register. Turku University Hospital catchment area also includes data for Åland. The information was updated on January 14th.

\*NB! There are still several problems in data transfer, so the actual number of administered vaccinations is significantly higher. The number of vaccinated persons will be specified retroactively.

Week	Vaccine doses received	Vaccine doses to be received
52 - 53/2020	approx. 50,000	

1/2021	approx. 50,000	
2 - 4/2021		approx. 50,000/week

### On this page

- Hybrid Strategy indicators
- Information by region
- Coronavirus-related deaths
- The current status of the epidemic in other countries
- Reporting of information

# Indicators on the effectiveness of Finland's hybrid strategy

The effectiveness of Finland's hybrid strategy in combating the coronavirus epidemic is monitored using epidemiological, medical, and functional indicators.

The monitoring report by the Situational Picture and Modelling Working Group appointed by the Ministry of Social Affairs and Health is published once a week on the THL website: Monitoring of the coronavirus (in Finnish).

## Information by region

The regional incidence will be monitored in the situation review for 14-day monitoring periods. A comparison of 14 day monitoring periods will reflect changes in incidence and the status of the epidemic over a longer period of time.

Regional incidence has changed as follows during the last **14 days** (29th December–11th January) compared to the previous 14-day monitoring period (15th December– 28th December):

- Incidence has increased in 10/21 regions compared to the previous 14 days.
- The largest number of new cases have been recorded in the hospital districts of Helsinki and Uusimaa, Southwest Finland, North Ostrobothnia, Pirkanmaa, Kymenlaakso and Vaasa.
- In other regions, there have been under a hundred new cases per region during the latest 14-day monitoring period.
- Incidence decreased or remained the same in 11/21 hospital districts.

• New cases were diagnosed in all regions during the most recent 14-day monitoring period.

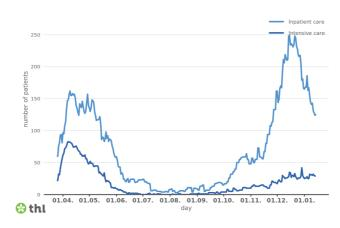
For more information on the regional epidemic situation by hospital district: Regional restrictions and recommendations

# People hospitalised due to coronavirus and deaths associated with the disease

Catchment area	ln specialised health care	ln healthcare center hospitals	ln intensive care	Hospitalised, total number	Deaths (cumulative)
Helsinki University Hospital catchment area	39	33	17	89	417
Kuopio University Hospital catchment area	5	5	4	14	73
Oulu University Hospital catchment area	4	8	2	14	34
Tampere University Hospital catchment area	9	6	0	15	49
Turku University Hospital catchment area + Åland	14	3	6	23	43
Nationwide total	71	55	29	155	616

The table shows the number of patients that have been hospitalised due to COVID-19 and the number of deaths associated with the disease by catchment area. The figures are based on information reported by the hospital districts. The patient situation is reported by catchment area to ensure patient privacy. Turku University Hospital catchment area also includes data for Åland. Information has been updated on January 14th.

Covid-19 patients in hospital



The graph shows the number of people in hospital care and intensive care in Finland. The figures are based on information reported by the hospital districts. The information was updated on January 14th. As of week 50, more comprehensive information on COVID-19 patients in city and health center hospitals has also been reported to THL.

### About intensive care

- A national office for the coordination of intensive care headed by the Kuopio University Hospital (KUS) maintains the national situational picture on intensive care (in Finnish).
- Monthly reports provide more information on intensive care capacity, treatment periods, age and gender distribution and on the previous health status of patients.

Situation update on intensive care on 2/12/2020 (Office coordinating intensive care, in Finnish, PDF 715 kt)

### Coronavirus-related deaths

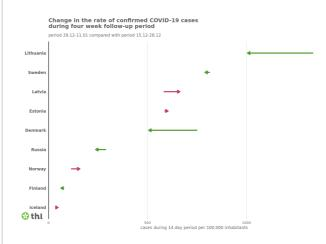
- The corona map has information on deaths related to COVID-19 according to the date of death, and on the age distribution of the deceased.
- More detailed information on where the deceased had been treated immediately prior to their death has been collected from hospital districts on all 616 individuals: Of the deceased, 24 per cent were in specialised medical care, 40 per cent in primary health care units, 34 per cent in social welfare 24-hour units and 2 per cent at home or elsewhere.
- By Thursday January 14th, the National Infectious
  Diseases Register has accumulated information on
  599 fatalities and more detailed information is available
  on these. Of them, 50 percent were men and 50 percent
  were women. The median age of the deceased is 84.
- The majority (over 95 percent) of the deceased persons

for whom more detailed health information is available had one or more long-term illnesses.

• The coronavirus epidemic has not increased overall mortality in Finland. Deaths among working-age people are very rare and no deaths related to coronavirus disease in children and adolescents have been reported in Finland.

# The current status of the epidemic in other countries

- We update the current status of the epidemic in other countries once a week on Thursday. You can look at the global situation daily from the links below.
- Globally, the incidence of new cases is currently highest on the American continents and in Europe. The incidence of new cases is also growing in southern Africa. In Europe, the incidence of new cases is growing especially in Ireland and Great Britain.
- In Finland's neighbouring areas, incidence rates have risen in several countries, mostly in Latvia.
- Number of cases in different countries (WHO)
- Coronavirus disease (COVID-19) outbreak (WHO)
- Numbers of cases in European countries (WHO)
- A summary of cases diagnosed in Europe on the ECDC website.
- COVID-19 (ECDC)



The graph shows the incidence of diagnosed COVID-19 cases in the Nordic countries, Baltic states and Russia for the two previous 14-day monitoring periods. The direction and colour of the arrow indicate a decrease (Green) or an increase (Red) in incidence. If the incidence has remained the same, it is shown in the graph with a green arrowhead. The graph's cases have been listed according to their reporting date based on publicly available information the European Centre for Disease Prevention and Control (ECDC). The graph is updated once a week on Thursdays for the situation update.

### **Reporting of information**

- Hospital districts report the numbers for patients in hospital care and deaths associated with the disease.
  - The hospital districts report the number of patients hospitalised for coronavirus in their area to THL, regardless of where the patient is being treated. The number of patients in hospital district hospitals has been comprehensively reported throughout the epidemic. On the other hand, information reported by the hospital districts on the number of patients in city and healthcare center hospitals has been partly incomplete. Patients receiving intensive care have been recorded separately throughout the epidemic.
- New cases are reported to the National Infectious Diseases Register according to the date the sample was taken.
  - The reported new cases can be spread over several days due to reporting delays. Delays can be related to, for example, the recording of samples and data transfer.
  - The National Infectious Diseases Register automatically combines physician's reports and laboratory reports concerning the same person into a single case. As data is combined, daily case numbers may change and become more specific,
  - Information may also change regionally, if more background information is available on persons and the cases are then recorded in another area.
  - All confirmed COVID-19 cases are reported to the National Infectious Diseases Register regardless of where the cases are treated.
  - The National Infectious Diseases Register (NIDR) retrieves information on deaths from the Population Information System on all cases recorded in the NIDR. It is estimated that COVID-19 has been involved in the chain of events leading to the death, if a person with a positive COVID-19 test result has died within one month after the initial sample collection. The estimated total number of deaths associated with the disease recorded in the National Infectious Diseases Register may differ from the numbers reported by hospital districts.
- Tested samples are reported according to their date of analysis.
  - Laboratories report the number of tested samples to the Finnish Institute for Health and Welfare by hospital district. Data on sample numbers may

also change when these are checked and specified retrospectively.

 More information: Statistics on deaths related to COVID-19

### See also

- THL corona map
- More information on the corona map.
- THL symptoms map
- More information on the Symptoms Map

### Research


THL is researching the spread of the coronavirus epidemic in the population and regionally. For more information on studies, see below:

- Weekly report on the serological population study of the coronavirus epidemic
- Monitoring of coronavirus at wastewater treatment plants

🗭 Print

#### THL.FI

- **TOPICS**
- **INFECTIOUS DISEASES AND VACCINATIONS**
- **WHAT'S NEW**
- CORONAVIRUS COVID-19 LATEST UPDATES
- **> SITUATION UPDATE ON CORONAVIRUS**





WHAT'S NEW Press releases and news Events For media News application	TOPICS Ageing Alcohol, tobacco and addictions Chronic diseases Environmental health	SERVICES Information services and library Registry and archives Special government services in social welfare and health care	RESEARCH AND EXPERT WORK Research at THL Projects Programmes THL Biobank	STATISTICS Publication calendar Statistics by topic Data and services Statistical databases Information on
News application		services in social	THL Biobank Population studies Data policy	

inequalitiesPUBLICATIONSABOUT USInfectious diseases and vaccinationsPeer-reviewed secient if articles (A1)What is THL? organisationInformationPeer-reviewed review articles in scientific journals (A2)PersonnelInfestyles and nutritionNon-refered scientific articles (B)Funding cooperationShow moreScientific books (monographs) (C)Graer opportunitiesPublications intended for professional communities (D)Contact usPublications intended for the general public (E)Publications intended for the general public (E)Solutions intended for the general public (E)				
vaccinations articles (A1) Information Peer-reviewed review management in social welfare and healthcare Lifestyles and nutrition Non-refereed scientific show more Show more Personnel Funding articles (B) Scientific books (monographs) (C) Publications intended for professional communities (D) Publications intended for the general public		inequalities	PUBLICATIONS	ABOUT US
InformationPeer-reviewed review articles in scientific journals (A2)PersonnelLifestyles and nutritionNon-refereed scientific journals (A2)Funding CooperationShow moreScientific books (monographs) (C)Career opportunitiesPublications intended for professional communities (D)Contact usPublications intended for the general publicPublications intended for the general public		vaccinations Information		What is THL?
management in social welfare and healthcare     articles in scientific journals (A2)     Personnel       Lifestyles and nutrition     Non-refereed scientific articles (B)     Funding articles (B)       Show more     Scientific books (monographs) (C)     Career opportunities       Publications intended for professional communities (D)     Publications intended for the general public     Contact us			articles (A1)	Organisation
welfare and healthcarejournals (A2)StrategyLifestyles and nutritionNon-refereed scientific articles (B)Funding CooperationShow moreScientific books (monographs) (C)Career opportunitiesPublications intended for professional communities (D)Contact usPublications intended for the general publicPublications intended for the general public				Personnel
Show more       articles (B)       Cooperation         Scientific books (monographs) (C)       Career opportunities         Publications intended for professional communities (D)       Contact us         Publications intended for the general public       Fublications intended		-		Strategy
Show more       Scientific books (monographs) (C)       Career opportunities         Publications intended for professional communities (D)       Contact us         Publications intended for the general public       Publications intended		Lifestyles and nutrition	Non-refereed scientific	Funding
(monographs) (C)       Career opportunities         Publications intended       Contact us         for professional       communities (D)         Publications intended       Fullications intended         for the general public       Fullications intended		Show more	articles (B)	Cooperation
Publications intended for professional communities (D) Publications intended for the general public	L			Career opportunities
communities (D) Publications intended for the general public			Publications intended	Contact us
Publications intended for the general public				
for the general public				
	_			

© THL 2021 — FINNISH INSTITUTE FOR HEALTH AND WELFARE, PO BOX 30, FI-00271 HELSINKI • +358 29 524 6000 • <u>FEEDBACK</u> • <u>ABOUT</u> • <u>CONTACT</u>

 $\odot$ 

Administrative sector of the Ministry of Social Affairs and Health THL studies population health and welfare, effectiveness of health and welfare policies and services, environmental health as well as social problems.