

WHAT'S NEW

CORONAVIRUS COVID-19 – LATEST UPDATES

ES AND VACCINATIONS

SITUATION UPDATE ON CORONAVIRUS

INFECTIOUS DISEASES AND VACCINATIONS

What's new

Coronavirus COVID-19 – Latest Updates

Situation update on coronavirus

Map application on corona cases

The COVID-19 epidemic: regional situation, recommendation s and restrictions

Statistics on deaths related to COVID-19

Situation update on coronavirus

Suomeksi / På svenska



The corona map is updated daily at noon. The map has information on daily numbers of confirmed cases and tested samples as well as cumulative numbers of confirmed cases and deaths. The map also shows the incidence of the disease, and the number of cases and tests by hospital district and municipality.

Updated on Thurs., February 4th at 15:00

Finland's situation in brief

- Reported cases in total: **46,493** (+444)
- Tested samples in total approx. 2,891,900 (+11,800)
- The capacity to detect infections caused by coronavirus variants is constantly being expanded. By February 4th, a total of **211** cases caused by the recently described

BACK TO MAIN PAGE

Back to Coronavirus COVID-19 – Latest updates main page

WHAT'S NEW

4 Feb 2021

New COVID-19 cases still reported in large numbers across Finland — contact tracing takes time but is effective

4 Feb 2021

Expert group on vaccines

Compilation of statistics for COVID-19 cases

Coronavirus infections in schools coronavirus variants have been identified in Finland. Of these, 194 are variants first detected in the UK (known as 20B/501Y.V1 or B.1.1.7) and 17 are variants first detected in South Africa (known as 20C/501Y.V2 or B.1.351).

- A total of **688** (+3*) deaths associated with the disease have been reported.
- Number of patients in specialised medical care wards: 87 (+4*)
- Number of patients in city and healthcare center hospitals: 18 (-5*)
- Number of patients in primary health care wards: **23** (+0*)
- Laboratories have a testing capacity of more than
 26,000 samples per day. In addition, the introduction of antigen tests in some areas will further increase the capacity.
- Information on the regional epidemic situation by hospital district: Regional restrictions and recommendations

*The information was updated on Thursday, February 4th and shows the change compared to yesterday. On the corona map, information about confirmed cases and tested specimens is updated every day. Case and sample volumes may be adjusted retrospectively as more information becomes available. The number of patients hospitalized for coronavirus and the deaths associated with the disease is based on the information reported to THL by the hospital districts.

- More information:
 - Travel and the coronavirus pandemic
 - Compilation of statistics for COVID-19 cases
 - Statistics on deaths related to COVID-19

On this page

- Coronavirus vaccines
- Hybrid Strategy indicators
- Information by region
- Coronavirus-related deaths
- The current status of the epidemic in other countries

Coronavirus vaccines

THL reports vaccination progress daily on its website: COVID-19 vaccination progress (in Finnish). recommends longer gap between coronavirus vaccinations and giving AstraZeneca vaccine to those under 70

3 Feb 2021

VRN and THL: A versatile and healthy diet is more essential in the prevention of coronavirus than individual food supplements

2 Feb 2021

THL recommends avoiding all travel to Portugal and Brazil

29 Jan 2021

New travel restrictions take effect on Wednesday, 27.1. – changes to travel guidelines

See all news on Coronavirus

- Data on vaccine doses administered is based on the THL vaccination registry. The vaccination registry information is updated daily at approximately 1 p.m. Vaccination information may be transferred to the vaccination register with a delay of a few days. The information is updated retrospectively.
- When looking at the data, it is worthwhile to take into account the distribution of the covid vaccines. Some covid vaccines are on their way to different vaccination points according to a distribution plan prepared by hospital pharmacies. Some vaccines are waiting for the vaccination at different vaccination points.
- ECDC: Vaccine Tracker (vaccination progress in Europe)

Number of received vaccine doses and estimated number of future vaccine doses in Finland

Week	Received vaccine doses	Estimated number of future vaccine doses	Total amount of vaccine doses
52/2020 - 5/2021	281,000		281,000
6/2021		84,000	365,000
7/2021		84,000	449,000
8/2021		171,000	620,000
9/2021		161,000	781,000

The table presents the total number of coronavirusvaccine doses received, estimated number of future vaccine doses and the total amount of vaccine doses in Finland. Updated 3.2.

Number of vaccine doses in hospital pharmacies by special catchment area

Catchment area	Number of doses in the pharmaceutical distribution centres on 3 February 2021
Helsinki University Hospital catchment area	15,895

Kuopio University Hospital catchment area	6,374
Oulu University Hospital catchment area	7,920
Tampere University Hospital catchment area	3,646
Turku University Hospital catchment	13,272
In total	47,107

The table shows the number of Pfizer-BioNTechin coronavirusvaccine doses in the pharmaceutical distribution centres by special catchment area. Storage situation on February 2nd 2021. Updated February 4th.

Indicators on the effectiveness of Finland's hybrid strategy

The effectiveness of Finland's hybrid strategy in combating the coronavirus epidemic is monitored using epidemiological, medical, and functional indicators.

The monitoring report by the Situational Picture and Modelling Working Group appointed by the Ministry of Social Affairs and Health is published once a week on the THL website: Monitoring of the coronavirus (in Finnish).

Information by region

The regional incidence will be monitored in the situation review for 14-day monitoring periods. A comparison of 14 day monitoring periods will reflect changes in incidence and the status of the epidemic over a longer period of time.

Regional incidence has changed as follows during the last **14 days** (19th January– 1st February) compared to the previous 14-day monitoring period (5th–18th January):

- Incidence has increased in 14/21 regions compared to the previous 14 days.
- The largest number of new cases have been recorded in the hospital districts of Helsinki and Uusimaa, Southwest Finland, Central Finland, Pirkanmaa, North Ostrobothnia, North Savo, Vaasa and Kymenlaakso.

In other regions, there have been under a hundred new


- cases per region during the latest 14-day monitoring period.
- Incidence decreased or remained the same in 7/21 hospital districts.
- New cases were diagnosed in all regions during the most recent 14-day monitoring period.

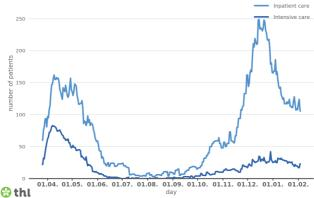
For more information on the regional epidemic situation by hospital district: Regional restrictions and recommendations

People hospitalised due to coronavirus and deaths associated with the disease

Catchment area	In specialised health care	ln healthcare center hospitals	In intensive care	Hospitalised, total number	Deaths (cumulative)
Helsinki University Hospital catchment area	39	7	15	61	466
Kuopio University Hospital catchment area	8	0	1	9	78
Oulu University Hospital catchment area	8	5	2	15	32
Tampere University Hospital catchment area	19	2	2	23	53
Turku University Hospital catchment area + Åland	13	4	3	20	59
Nationwide total	87	18	23	128	688

The table shows the number of patients that have been hospitalised due to COVID-19 and the number of deaths associated with the disease by catchment area. The figures are based on information reported by the hospital districts. The patient situation is reported by catchment area to ensure patient privacy. Turku University Hospital catchment area also includes data for Åland. Information has been updated on February 4th.





The graph shows the number of people in hospital care and intensive care in Finland. The figures are based on information reported by the hospital districts. The information was updated on February 4th. As of week 50, more comprehensive information on COVID-19 patients in city and health center hospitals has also been reported to THL.

About intensive care

- A national office for the coordination of intensive care headed by the Kuopio University Hospital (KUS) maintains the national situational picture on intensive care (in Finnish).
- Monthly reports provide more information on intensive care capacity, treatment periods, age and gender distribution and on the previous health status of patients.

Situation update on intensive care on 20/1/2021 (Office coordinating intensive care, in Finnish, PDF 715 kt)

Coronavirus-related deaths

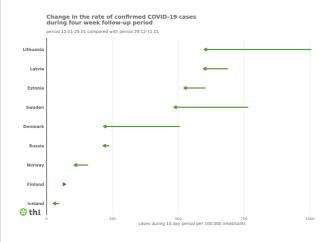
- The corona map has information on deaths related to COVID-19 according to the date of death, and on the age distribution of the deceased.
- More detailed information on where the deceased had been treated immediately prior to their death has been collected from hospital districts on all 688 individuals: Of the deceased, 24 per cent were in specialised medical care, 40 per cent in primary health care units, 34 per cent in social welfare 24-hour units and 2 per cent at home or elsewhere.
- So far, the National Infectious Diseases Register has accumulated information on 678 fatalities and more detailed information is available on these. Of them, 50 percent were men and 50 percent were women. The median age of the deceased is 84.
- The majority (over 95 percent) of the deceased persons

for whom more detailed health information is available had one or more long-term illnesses.

- The coronavirus epidemic has not increased overall mortality in Finland. Deaths among working-age people are very rare and no deaths related to coronavirus disease in children and adolescents have been reported in Finland.
- More information: Statistics on deaths related to COVID-19

The current status of the epidemic in other countries

- We update the current status of the epidemic in other countries once a week on Fridays. You can look at the global situation daily from the links below.
- Globally, the incidence of new cases is currently highest on the American continents, in Europe and in South Africa. In Europe, the incidence of new cases is growing especially in Spain, Portugal, Czech Republic and Ireland.
- Compared to Finland, the incidence rate of new cases is considerably higher in nearly all of Finland's neighbouring states. The incidence rate is highest in Lithuania, Latvia, Estonia and Sweden.
- Of Finland's neighbouring states, the incidence rate has decreased in all other countries but Finland.
- Number of cases in different countries (WHO)
- Coronavirus disease (COVID-19) outbreak (WHO)
- Numbers of cases in European countries (WHO)
- A summary of cases diagnosed in Europe on the ECDC website.
- COVID-19 (ECDC)



The graph shows the incidence of diagnosed COVID-19 cases in the Nordic countries, Baltic states and Russia for the two previous 14-day monitoring periods. The direction and colour

of the arrow indicate a decrease (Green) or an increase (Red) in incidence. If the incidence has remained the same, it is shown in the graph with a green arrowhead. The graph's cases have been listed according to their reporting date based on publicly available information the European Centre for Disease Prevention and Control (ECDC). The graph is updated once a week on Fridays for the situation update. Graph updated on January 29th.

See also

- THL corona map
- More information on the corona map.
- THL symptoms map
- More information on the Symptoms Map

Research


THL is researching the spread of the coronavirus epidemic in the population and regionally. For more information on studies, see below:

- Weekly report on the serological population study of the coronavirus epidemic
- Monitoring of coronavirus at wastewater treatment plants

🖶 Print

THL.FI

- TOPICS
- **INFECTIOUS DISEASES AND VACCINATIONS**
- **WHAT'S NEW**
- **CORONAVIRUS COVID-19 LATEST UPDATES**
- **» SITUATION UPDATE ON CORONAVIRUS**





	WHAT'S NEW	TOPICS	SERVICES	RESEARCH AND	STATISTICS
	Press releases and news	Ageing	Information services		Publication calendar
	Events	Alcohol, tobacco and	and library	Research at THL	Statistics by topic
	For media	addictions	Registry and archives	Projects	Data and services
	News application	Chronic diseases	Special government	Programmes	Statistical databases
News application	Environmental health	services in social	THL Biobank		
		welfare and health care		Information on	
		Functioning		Population studies	statistics

	Gender equality		Data policy	Information for
	Health and welfare inequalities			researchers
	inequalities	PUBLICATIONS	ABOUT US	
	Infectious diseases and vaccinations Information management in social welfare and healthcare	Peer-reviewed scientific articles (A1)	What is THL?	
			Organisation	
		Peer-reviewed review articles in scientific	Personnel	
		journals (A2)	Strategy	
	Lifestyles and nutrition	Non-refereed scientific articles (B)	Funding	
			Cooperation	
		Scientific books (monographs) (C)	Data protection	
		Publications intended	Career opportunities	
		for professional communities (D)	Contact us	
		Publications intended		

About cookies

Cookies help us to develop our website and to improve its content and availability. Some cookies are necessary to ensure that the website functions properly. You can accept all cookies or just the necessary cookies. To change settings, click Cookie Settings. You can access the settings later from the Cookie practices page of the thl.fi website.

ACCEPT ONLY NECESSARY COOKIES

ACCEPT ALL COOKIES

Cookie settings

×