Finnish institute for health and welfare		CONTACT	CONTACT / FOR MEDIA			Q	
'HAT'S NEW ▼ TOP	PICS - SERVICES -	RESEARCH AND EX	XPERT WORK 🔻	STATISTICS -	PUBLICATI	ons 🔻	
	ABOUT US 🔻						
	What's new Dis	seases and disease	ļ	NFECTIO AND VACC			
		ntrol		nation about va	ccinations		
	Surveillance and re		s and contact info		centations		
NP SES A VHAT'S NEW CORONAVIRUS COVID-19	ND VACCINATIONS						
NFECTIOUS DISEASES AND /ACCINATIONS //hat's new Coronavirus COVID-	CORONAVIRUS Situation Suomeksi / På svensk	ansmission ers by region	Corona maj		BACK TO MAI Back to Coro COVID-19 – Li	navirus	
NFECTIOUS DISEASES AND /ACCINATIONS // what's new Coronavirus COVID- 19 – Latest Updates	CORONAVIRUS Situation Suomeksi / På svensk	ansmission ers by region updated daily at no	Corona maj		Back to Coro	navirus atest	
SITUATION UPDATE ON O INFECTIOUS DISEASES AND VACCINATIONS What's new Coronavirus COVID- 19 – Latest Updates Situation update on coronavirus Map application on corona cases	CORONAVIRUS Situation Suomeksi / På svensk E E E The corona map is On this pag	ansmission ers by region updated daily at no e e us situation in Finla	<b>Corona maj</b> bon.		Back to Coro COVID-19 – La	navirus atest 1 page	
NFECTIOUS DISEASES AND /ACCINATIONS // ACCINATIONS // hat's new Coronavirus COVID- 19 – Latest Updates Situation update on coronavirus	CORONAVIRUS SUOMEKSI / På svensk Suomeksi / På sven	ansmission ers by region updated daily at no e cus situation in Finla ariants accines y region bout hospital care ve care	<b>Corona maj</b> bon.		Back to Coro COVID-19 – La updates main WHAT'S NEW 23 Feb 2021 Amendments Communicate Diseases Act regional auth more means coronavirus	navirus atest n page s to ble give porities	
NFECTIOUS DISEASES AND /ACCINATIONS /ACCINATIONS // ACCINATIONS // ACCINATION (ACCINATIONS) // ACCINATION (ACCINATION) // ACCINATION) // ACCINATION (ACCINATION) // ACCINATION (ACCINATION	CORONAVIRUS SUOMEKSI / På svensk Suomeksi / På sven	ansmission ers by region updated daily at no e e us situation in Finla ariants accines y region bout hospital care /e care elated deaths	Corona maj	₽ ▷	Back to Coro COVID-19 – La updates main WHAT'S NEW 23 Feb 2021 Amendments Communicat Diseases Act regional auth more means	navirus atest n page s to ole give norities to curb an n the n	

Updated on Tues., March 2nd at 12:30

Coronavirus infections in schools

# The Coronavirus situation in Finland in brief

- Reported cases in total: 58,645 (+581\*)
- Total of 1,239\* cases caused by the coronavirus variants have been identified in Finland:
  - B.1.1.7 UK variants: 1,174
  - B.1.1.7 South African variants: 64
  - P.1 Brazilian variant: 1
- Tested samples in total approx. 3,368,100 (+49,200\*)
- Cumulative number of reported deaths associated with the disease: 755 (+5\*)
- Number of patients in specialised medical care wards: 108 (+1\*)
- Number of patients in primary healthcare wards: 100 (+7\*)
- Number of patients in intensive care: 39 (+0\*)
- COVID-19 vaccination progress (in Finnish)

\*The information was updated on Tuesday, March 2nd and shows the change compared to yesterday. On the corona map, information about confirmed cases and tested specimens is updated every day. Case and sample volumes may be adjusted retrospectively as more information becomes available. The numbers of variant strains are based on the data reported to the National Infectious Diseases Register. The number of patients hospitalized for coronavirus and the deaths associated with the disease is based on the information reported to THL by the hospital districts.

- More information:
  - Regional restrictions and recommendations
  - Travel and the coronavirus pandemic
  - Compilation of statistics for COVID-19 cases
  - Statistics on deaths related to COVID-19

#### Coronavirus variants

Viruses typically change over time. These variant viruses may differ from the previously virus strain in their characteristics, such as transmissibility. Several different coronavirus variants are currently circulating around the world.

Virus variants are identified by sequencing the whole or part of the genome of the virus. A sample of COVID-19 cases

#### 18 Feb 2021

Recommendation: all passengers arriving in Finland should have a negative coronavirus test result

#### 12 Feb 2021

Enjoy your winter holiday out of doors – ski tracks, slopes, and forests are now the safest places for a holiday

#### 9 Feb 2021

The impact of the COVID-19 crisis on gender equality in Finland

See all news on Coronavirus identified in Finland is selected for sequencing each week. The capacity to detect coronavirus variants is constantly being expanded. THL assesses the spread of coronavirus variants in collaboration with regional and national health authorities, and the European Center for Disease Prevention and Control (ECDC).

The transmission of the new coronavirus variants can be prevented by the same measures that were used to limit the spread of the previously circulating coronavirus strain.

Read more on coronavirus variants and ther monitoring:

• Coronavirus variants (in Finnish)

### Coronavirus vaccines

THL reports vaccination progress daily on its website:

COVID-19 vaccination progress (in Finnish).

Data on vaccine doses administered is based on the THL vaccination registry. The vaccination registry information is updated daily at approximately 1 p.m. Vaccination information may be transferred to the vaccination register with a delay of a few days. The information is updated retrospectively.

Vaccination progress in Europe:

COVID-19 Vaccine Tracker (ECDC)

# Number of received vaccine doses and estimated number of future vaccine doses in Finland

Week	Number of received vaccine doses	Estimated number of future vaccine doses	Total number of vaccine doses
52/2020 - 8/2021	623,000		623,000
9/2021		135,000	758,000
10/2021		83,000	841,000
11/2021		157,000	998,000

*The table presents the total number of coronavirus vaccine doses received, estimated number of future vaccine doses and the total amount of vaccine doses in Finland. The table is updated once a week on Mondays. Updated March 1st 2021.* 

## Information by region

Regional incidence has changed as follows during the last 14 days (14th–27th February) compared to the previous 14-day monitoring period (31st January–13th February):

- The incidence has increased in 15/21 regions compared to the previous 14 days.
- The largest number of new cases have been recorded in the hospital districts of Helsinki and Uusimaa, Southwest Finland, Satakunta, Vaasa, Pirkanmaa, North Ostrobothnia, South Karelia, Päijät-Häme, South Savo, Kanta-Häme, Central Finland and Åland.
- In other regions, there have been under a hundred new cases per region during the latest 14-day monitoring period.
- The incidence decreased or remained the same in 6/21 hospital districts.
- New cases were diagnosed in all regions during the most recent 14-day monitoring period.

For more information on the regional epidemic situation by hospital district:

• Regional restrictions and recommendations

## Information about hospital care

Hospital districts report the numbers of people having contracted COVID-19 and the deaths associated with the disease to the National Infectious Diseases Register.

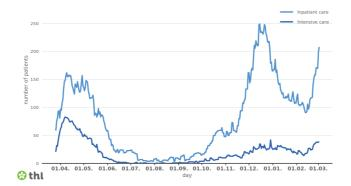
# People hospitalised due to coronavirus and deaths associated with the disease

Catchment area	In specialised medical wards	In primary healthcare wards	In intensive care wards	Hospitalised, total number	Deaths (cumulative)
Helsinki University Hospital catchment area	70	26	27	123	497
Kuopio University Hospital catchment area	8	18	1	27	79
Oulu University Hospital catchment area	9	37	4	50	37

Tampere University Hospital catchment area	12	15	3	30	63
Turku University Hospital catchment area + Åland	9	4	4	17	79
Nationwide total	108	100	39	247	755

The table shows the number of patients that have been hospitalised due to COVID-19 and the number of deaths associated with the disease by catchment area. The figures are based on information reported by the hospital districts. The patient situation is reported by catchment area to ensure patient privacy. Turku University Hospital catchment area also includes data for Åland. Information has been updated on March 2nd.

Covid-19 patients in hospital



The graph shows the number of people in hospital care and intensive care in Finland. The figures are based on information reported by the hospital districts. The information was updated on March 2nd. As of week 50, more comprehensive information on COVID-19 patients in city and health center hospitals has also been reported to THL.

### About intensive care

A national office for the coordination of intensive care headed by the Kuopio University Hospital (KUS) maintains:

- The national situational picture on intensive care (in Finnish)
- Situation update on intensive care on 20/1/2021 (Office coordinating intensive care, in Finnish, pdf 715 kt)

## Coronavirus-related deaths

The corona map has information on deaths related to COVID-19 according to the date of death, and on the age distribution

#### of the deceased.

The Corona map

The National Infectious Diseases Register has accumulated information on 773 fatalities:

- The median age of the deceased is 83.
- 51% of the deceased were men and 49% women.
- Among the deceased persons on which more detailed health information is available in the National Infectious Diseases Register, the majority (over 95%) had one or more chronic diseases.

Place of care of the deceased persons immediately prior to their death:

- 25% in specialised medical care
- 40% in primary health care units
- 33% in 24-hour social welfare units
- 2% at home or elsewhere

The coronavirus epidemic has not increased overall mortality in Finland. Deaths among working-age people are very rare and no deaths related to coronavirus disease in children and adolescents have been reported in Finland.

More information about statistics:

• Statistics on deaths related to COVID-19

# Indicators on the effectiveness of Finland's hybrid strategy

The effectiveness of Finland's hybrid strategy in combating the coronavirus epidemic is monitored using epidemiological, medical, and functional indicators.

The monitoring report by the Situational Picture and Modelling Working Group appointed by the Ministry of Social Affairs and Health is published once a week on the THL website: Monitoring of the coronavirus (in Finnish).

# The current status of the epidemic in other countries

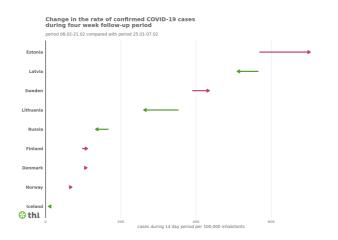
We update the section on the status of the epidemic in other countries once a week on Fridays. For daily information on the global situation, please see the links below:

- Number of cases in different countries (WHO)
- Coronavirus disease (COVID-19) outbreak (WHO)
- Numbers of cases in European countries (WHO)

- A summary of cases diagnosed in Europe (ECDC)
- COVID-19 (ECDC)

As in previous weeks, the incidence of new cases is globally highest on the American continents, in Europe and North Asia. In Europe the incidence of new cases is highest in Czech Republic, Slovakia, Slovenia and Latvia.

During the 4-week-monitoring period, in Finland's neighbouring states in the Nordic countries, in Baltic countries and in Russia, the incidence of new cases has increased most in Sweden and Estonia. In Norway and Iceland the incidence of new cases was under 100 per 100,000 inhabitants in the previous 14-day period.



The graph shows the incidence of diagnosed COVID-19 cases in the Nordic countries, Baltic states and Russia for the two previous 14-day monitoring periods. The direction and colour of the arrow indicate a decrease (Green) or an increase (Red) in incidence. If the incidence has remained the same, it is shown in the graph with a green arrowhead. The graph's cases have been listed according to their reporting date based on publicly available information the European Centre for Disease Prevention and Control (ECDC). The graph is updated once a week on Fridays for the situation update. Graph updated on February 26th.

#### See also

- THL Corona map
- More information on the corona map
- THL symptoms map
- More information on the Symptoms Map

#### Research

THL is researching the spread of the coronavirus epidemic in the population and regionally. For more information on studies, see below:

• Weekly report on the serological population study of the coronavirus epidemic

• Monitoring of coronavirus at wastewater treatment plants


# In this section

- The COVID-19 epidemic: regional situation, recommendations and restrictions
- Map application on corona cases
- Compilation of statistics for COVID-19 cases
- Statistics on deaths related to COVID-19
- Coronavirus infections in schools

#### 🖶 Print

#### THL.FI

- TOPICS
- ▶ INFECTIOUS DISEASES AND VACCINATIONS
- WHAT'S NEW
- CORONAVIRUS COVID-19 LATEST UPDATES
- SITUATION UPDATE ON CORONAVIRUS





WHAT'S NEW	TOPICS	SERVICES	RESEARCH AND EXPERT	STATISTICS
Press releases and news	Ageing	Information services	WORK Research at THL	Publication calendar
Events	Alcohol, tobacco and	and library		Statistics by topic
For media	addictions	Registry and archives	Projects	Data and services
News application	Chronic diseases	Special government	Programmes	Statistical databases
news application	Environmental health	services in social	THL Biobank	
	Functioning	welfare and health care	Population studies	Information on statistics
	0		Data policy	Information for
	Gender equality			
Н	Health and welfare		Research news	researchers
	inequalities Infectious diseases and vaccinations			PUBLICATIONS
				Peer-reviewed scientific
				articles (A1)
	Information			Peer-reviewed review
	management in social			articles in scientific
	welfare and healthcare			journals (A2)
	Lifestyles and nutrition			Journals (AZ)
	Lifestyles and nutrition			Non-refereed scientific
	Show more			articles (B)
				Scientific books

(monographs) (C)

Publications intended for professional communities (D)

Publications intended for the general public (E)

ABOUT US
What is THL?
Organisation
Personnel
Strategy
Funding
Cooperation
Data protection

# About cookies

Cookies help us to develop our website and to improve its content and availability. Some cookies are necessary to ensure that the website functions properly. You can accept all cookies or just the necessary cookies. To change settings, click Cookie Settings. You can access the settings later from the Cookie practices page of the thl.fi website.

ACCEPT ONLY NECESSARY COOKIES A

ACCEPT ALL COOKIES

Cookie settings

×