

CONTACT / FOR MEDIA

Q Search...

VACCINATIONS

WHAT'S NEW ▼ TOPICS -SERVICES ▼ RESEARCH AND DEVELOPMENT ▼ STATISTICS ▼ PUBLICATIONS ▼ ABOUT US ▼ **INFECTIOUS DISEASES** AND

What's new

Diseases and disease

Vaccines A to Z

Information about vaccinations

Surveillance and registers

Services and contact information



- CORONAVIRUS COVID-19 LATEST UPDATES
- SITUATION UPDATE ON CORONAVIRUS

INFECTIOUS DISEASES AND VACCINATIONS

What's new

Coronavirus COVID-19 – Latest Updates

Situation update on coronavirus

Map application on corona cases

The COVID-19 epidemic: regional situation, recommendation s and restrictions

Statistics on deaths related to COVID-19

Situation update on coronavirus

Suomeksi / På svenska



Corona map >

The corona map is updated daily at noon.

On this page

- The Coronavirus situation in Finland in brief
- Coronavirus variants
- Coronavirus vaccines
- Information by region
- Information about hospital care
- About intensive care
- Coronavirus-related deaths
- Hybrid Strategy indicators
- The current status of the epidemic in other countries

BACK TO MAIN PAGE

Back to Coronavirus COVID-19 – Latest updates main page

WHAT'S NEW

11 Mar 2021

COVID-19 situation remains difficult in Finland, with new cases at record level

5 Mar 2021

COVID-19 situation worsening quickly across Finland, with sharp rise in

Compilation of statistics for COVID-19 cases

Coronavirus infections in schools

Research

Updated on Fri., March 12th at 13:40

The Coronavirus situation in Finland in brief

- Reported cases in total: **65,315** (+706*)
- Tested samples in total approx. **3,572,800** (+18,300*)
- Cumulative number of reported deaths associated with the disease: 786 (+3*)
- Number of patients in specialised medical care wards: 128 (+1*)
- Number of patients in primary healthcare wards: 89 (-3*)
- Number of patients in intensive care: 47 (+6*)
- COVID-19 vaccination progress (in Finnish)

*The information was updated on Friday, March
12th and shows the change compared to yesterday. On
the corona map, information about confirmed cases and
tested specimens is updated every day. Case and
sample volumes may be adjusted retrospectively as
more information becomes available. The numbers of
variant strains are based on the data reported to the
National Infectious Diseases Register. The number of
patients hospitalized for coronavirus and the deaths
associated with the disease is based on the information
reported to THL by the hospital districts.

- More information:
 - Regional restrictions and recommendations
 - Travel and the coronavirus pandemic
 - Compilation of statistics for COVID-19 cases
 - Statistics on deaths related to COVID-19

Coronavirus variants

Viruses typically change over time. These variant viruses may differ from the previously virus strain in their characteristics, such as transmissibility. Several different coronavirus variants are currently circulating around the world. The transmission of the new coronavirus variants can be prevented by the same measures that were used to limit the spread of the previously circulating coronavirus strain.

Total of **1,736** cases caused by the coronavirus variants have been identified in Finland:

incidence of new cases

4 Mar 2021

Infectious disease allowance is available also to workers who are not covered under the Finnish National Health Insurance scheme

23 Feb 2021

Amendments to Communicable Diseases Act give regional authorities more means to curb coronavirus

23 Feb 2021

Students in quarantine can participate in the matriculation examination by special arrangement

See all news on Coronavirus

- B.1.1.7 UK variants: 1,633
- B.1.1.7 South African variants: 102
- P.1 Brazilian variant: 1

Updated March 12th 2021. The information is updated once a week on Fridays.

Read more on coronavirus variants and ther monitoring:

• Coronavirus variants (in Finnish)

Coronavirus vaccines

THL reports vaccination progress daily on its website:

• COVID-19 vaccination progress (in Finnish).

Data on vaccine doses administered is based on the THL vaccination registry. The vaccination registry information is updated daily at approximately 1 p.m. Vaccination information may be transferred to the vaccination register with a delay of a few days. The information is updated retrospectively.

Vaccination progress in Europe:

• COVID-19 Vaccine Tracker (ECDC)

Number of received vaccine doses and estimated number of future vaccine doses in Finland

Week	Number of received vaccine doses	Estimated number of future vaccine doses	Total number of vaccine doses
52/2020 - 9/2021	745,000		745,000
10/2021		160,000	905,000
11/2021		90,000	995,000
12/2021		175,000	1,170,000

The table presents the total number of coronavirus vaccine doses received, estimated number of future vaccine doses and the total amount of vaccine doses in Finland. The table is updated once a week on Mondays. Updated March 8th 2021.

Information by region

Regional incidence has changed as follows during the last 14

days (24th February – 9th March) compared to the previous 14-day monitoring period (10th–23rd February):

- The incidence has increased in 10/21 regions compared to the previous 14 days.
- More than 100 new cases have been recorded in the hospital districts of Helsinki and Uusimaa, Southwest Finland, Pirkanmaa, Satakunta, North Ostrobothnia, Päijät-Häme, South Karelia, Kanta-Häme, Central Finland and Vaasa as well as on Åland.
- The incidence decreased or remained the same in 11/21 hospital districts.
- New cases were diagnosed in all regions during the most recent 14-day monitoring period.

For more information on the regional epidemic situation by hospital district:

• Regional restrictions and recommendations

Information about hospital care

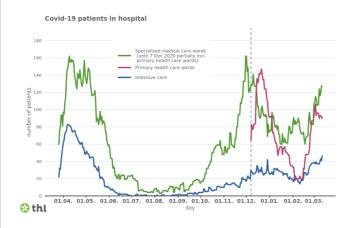
Hospital districts report the numbers of people having contracted COVID-19 and the deaths associated with the disease to the National Infectious Diseases Register.

People hospitalised due to coronavirus and deaths associated with the disease

Catchment area	In specialised medical wards	In primary healthcare wards	In intensive care wards	Hospitalised, total number	Deaths (cumulative)
Helsinki University Hospital catchment area	87	44	29	160	513
Kuopio University Hospital catchment area	9	2	1	12	79
Oulu University Hospital catchment area	5	22	5	32	47
Tampere University Hospital catchment area	8	12	3	23	65

Turku University Hospital catchment area + Åland	19	9	9	37	82
Nationwide total	128	89	47	264	786

The table shows the number of patients that have been hospitalised due to COVID-19 and the number of deaths associated with the disease by catchment area. The figures are based on information reported by the hospital districts. The patient situation is reported by catchment area to ensure patient privacy. Turku University Hospital catchment area also includes data for Åland. The table has been updated on March 12th. 18/21 hospital districts reported up to date information to THL.



The graph shows the number of people in specialised medical care wards (green), primary health care wards (red) and intensive care (blue) in Finland. The figures are based on information reported by the hospital districts. The graph was updated on March 12th. 18/21 hospital districts reported up to date information to THL. As of week 50, comprehensive information on COVID-19 patients in primary health care wards has also been reported to THL.

About intensive care

A national office for the coordination of intensive care headed by the Kuopio University Hospital (KUS) maintains:

- The national situational picture on intensive care (in Finnish)
- Situation update on intensive care on 3/3/2021 (Office coordinating intensive care, in Finnish, pdf 715 kt)

Coronavirus-related deaths

The corona map has information on deaths related to COVID-19 according to the date of death, and on the age distribution of the deceased.

• The Corona map

The National Infectious Diseases Register has accumulated information on 801 fatalities:

- The median age of the deceased is 83.
- 51% of the deceased were men and 49% women.
- Among the deceased persons on which more detailed health information is available in the National Infectious Diseases Register, the majority (over 95%) had one or more chronic diseases.

Place of care of the deceased persons immediately prior to their death:

- 25% in specialised medical care
- 41% in primary health care units
- 32% in 24-hour social welfare units
- 2% at home or elsewhere

The coronavirus epidemic has not increased overall mortality in Finland. Deaths among working-age people are very rare and no deaths related to coronavirus disease in children and adolescents have been reported in Finland.

More information about statistics:

• Statistics on deaths related to COVID-19

Indicators on the effectiveness of Finland's hybrid strategy

The effectiveness of Finland's hybrid strategy in combating the coronavirus epidemic is monitored using epidemiological, medical, and functional indicators.

The monitoring report by the Situational Picture and Modelling Working Group appointed by the Ministry of Social Affairs and Health is published once a week on the THL website: Monitoring of the coronavirus (in Finnish).

The current status of the epidemic in other countries

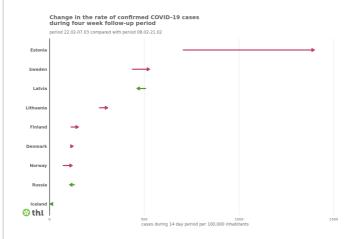
We update the section on the status of the epidemic in other countries once a week on Fridays. For daily information on the global situation, please see the links below:

- Number of cases in different countries (WHO)
- Coronavirus disease (COVID-19) outbreak (WHO)
- Numbers of cases in European countries (WHO)
- A summary of cases diagnosed in Europe (ECDC)

• COVID-19 (ECDC)

As in previous weeks, the incidence of new cases is globally highest on the American continents and in Europe. In Europe the incidence of new cases is now highest in Czech Republic, Estonia, Malta and Hungary.

During the 4-week-monitoring period, in Finland's neighbouring states in the Nordic countries, in Baltic countries and in Russia, the incidence of new cases has increased most in Estonia. During the monitoring period, the incidence of new cases has increased also in Finland.



The graph shows the incidence of diagnosed COVID-19 cases in the Nordic countries, Baltic states and Russia for the two previous 14-day monitoring periods. The direction and colour of the arrow indicate a decrease (Green) or an increase (Red) in incidence. If the incidence has remained the same, it is shown in the graph with a green arrowhead. The graph's cases have been listed according to their reporting date based on publicly available information the European Centre for Disease Prevention and Control (ECDC). The graph is updated once a week on Fridays for the situation update. Graph updated on March 12th.

See also

- THL Corona map
- More information on the corona map
- THL symptoms map
- More information on the Symptoms Map

Research

THL is researching the spread of the coronavirus epidemic in the population and regionally. For more information on studies, see below:

- Weekly report on the serological population study of the coronavirus epidemic
- Monitoring of coronavirus at wastewater treatment plants


In this section

- The COVID-19 epidemic: regional situation, recommendations and restrictions
- Map application on corona cases
- Compilation of statistics for COVID-19 cases
- Statistics on deaths related to COVID-19
- Coronavirus infections in schools



THL.FI

- **▶ TOPICS**
- INFECTIOUS DISEASES AND VACCINATIONS
- WHAT'S NEW
- CORONAVIRUS COVID-19 LATEST UPDATES
- **➣ SITUATION UPDATE ON CORONAVIRUS**















WHAT'S NEW	TOPICS	SERVICES	RESEARCH AND	STATISTICS
Press releases and news		Information services	DEVELOPMENT Research at THL Research and projects Programmes THL Biobank Research news	Publication calendar
Events For media News application	Alcohol, tobacco and addictions Chronic diseases Environmental health Functioning Gender equality	and library Registry and archives Special government services in social welfare and health care PUBLICATIONS Peer-reviewed scientific articles (A1) Peer-reviewed review articles in scientific journals (A2) Non-refereed scientific articles (B)		Statistics by topic Data and services Statistical databases Information on statistics Information for researchers
	Health and welfare inequalities		ABOUT US	
	Infectious diseases and vaccinations Information management in social welfare and healthcare Lifestyles and nutrition			
			Organisation Personnel	
			Strategy	
	Show more		Funding Cooperation	
		Scientific books (monographs) (C)	Data protection	
		Publications intended	Career opportunities	

for professional communities (D)

Contact us

Publications intended

About cookies

×

Cookies help us to develop our website and to improve its content and availability. Some cookies are necessary to ensure that the website functions properly. You can accept all cookies or just the necessary cookies. To change settings, click Cookie Settings. You can access the settings later from the Cookie practices page of the thl.fi website.

ACCEPT ONLY NECESSARY COOKIES

ACCEPT ALL COOKIES

Cookie settings