VHAT'S NEW 🔻		CONTACT /	FOR MEDIA	Search	(
	TOPICS - SERVICES -	RESEARCH AND D	EVELOPMENT -	STATISTICS -	
	PUBLICATIONS	▼ ABOUT US	•		
					INFECTIO DISEASES AND VACCINAT
	What's new Disea	ases and disease rol	Vaccine	s A to Z	
			Informa	tion about vaccir	ations
	Surveillance and regis	ters Services a	and contact inform	ation	
1	1				
WHAT'S NEW	SES AND VACCINATIONS				
	/ID-19 – LATEST UPDATES				
SITUATION UPDAT	E ON CORONAVIRUS				
				•	
INFECTIOUS DISEASES AND	Situation	update	on coror	avirus	
VACCINATIONS	Suomelkei / Då svenske				
~	Suomeksi / På svenska				
What's new	See trans	smission	-		
~	ID-	smission by region	Corona map 🕻	> BA	CK TO MAIN GE
Coronavirus CO\	ID- tes	by region		PA	GE
Coronavirus CO\ 19 – Latest Upda	ID- tes The corona map is up	by region		Bac	
Coronavirus COV 19 – Latest Upda Situation updat	ID- tes The corona map is up	by region		Bac CO	GE :k to Coronavirus
Coronavirus COV 19 – Latest Upda Situation updat on coronavirus	ID- tes The corona map is up e On this page	by region	n.	Bac CO	GE :k to Coronavirus /ID-19 – Latest
Coronavirus COV 19 – Latest Upda Situation updat on coronavirus Map application	ID- tes The corona map is up On this page • The Coronavirus	by region dated daily at noo situation in Finlan	n.	PA Bac CO upo	GE :k to Coronavirus /ID-19 – Latest dates main page
Coronavirus COV 19 – Latest Upda Situation updat on coronavirus Map application	ID- tes The corona map is up e On this page • The Coronavirus varia	by region dated daily at noo situation in Finlan ants	n.	PA Bac CO upo	GE :k to Coronavirus /ID-19 – Latest
Coronavirus COV 19 – Latest Upda Situation updat on coronavirus Map application on corona cases	ID- tes The corona map is up On this page • The Coronavirus	by region dated daily at noo situation in Finlan ants	n.	PA Bac CO upo	GE :k to Coronavirus /ID-19 – Latest dates main page
Coronavirus COV 19 – Latest Upda Situation updat on coronavirus Map application on corona cases The COVID-19 epidemic:	ID- tes The corona map is up e On this page • The Coronavirus varia	by region dated daily at noo situation in Finlan ants ines	n.	PA Bac CO upo WH 20 M TH	GE tk to Coronavirus VID-19 – Latest dates main page Atr'S NEW Mar 2021 _ temporarily
Coronavirus COV 19 – Latest Upda Situation updat on coronavirus Map application on corona cases The COVID-19 epidemic: regional	ID- tes The corona map is up On this page • The Coronavirus varia • Coronavirus varia	by region dated daily at noo situation in Finlan ants ines egion	n.	PA Bac CO upo WH 20 M THI sus	GE tk to Coronavirus VID-19 – Latest dates main page AT'S NEW Mar 2021
Coronavirus COV 19 – Latest Upda Situation updat on coronavirus Map application on corona cases The COVID-19 epidemic: regional situation, recommendatio	ID- tes The corona map is up e On this page • The Coronavirus varia • Coronavirus varia • Coronavirus vacc • Information by re • Information about	by region dated daily at noo situation in Finlan ants ines egion ut hospital care	n.	PA Bac CO upo WH 20 M THI sus the	GE tk to Coronavirus VID-19 – Latest dates main page Atr'S NEW Mar 2021 _ temporarily pends the use of
Coronavirus COV 19 – Latest Upda Situation updat on coronavirus Map application on corona cases The COVID-19 epidemic: regional situation, recommendatio	ID- tes The corona map is up On this page • The Coronavirus varia • Coronavirus varia • Coronavirus vacc • Information by re • Information abou • About intensive c	by region dated daily at noo situation in Finlan ants tines egion ut hospital care tare	n.	PA Bac CO upo WH 20 M THI sus the CO	GE Sk to Coronavirus VID-19 – Latest dates main page AT'S NEW Mar 2021 L temporarily pends the use of AstraZeneca
What's new Coronavirus COV 19 – Latest Upda Situation updat on coronavirus Map application on corona cases The COVID-19 epidemic: regional situation, recommendation s and restrictions	ID- tes The corona map is up e On this page • The Coronavirus varia • Coronavirus varia • Coronavirus vacc • Information by re • Information about	by region dated daily at noo situation in Finlan ants ines egion ut hospital care tare ted deaths	n.	PA Bac CO' upo WH 20 M THI sus the CO' 19 M Fin	GE Sk to Coronavirus VID-19 – Latest dates main page AT'S NEW Mar 2021 L temporarily pends the use of AstraZeneca VID-19 vaccine

Coronavirus infections in schools

• Research

Updated on Fri., March 19th at 13:20

The Coronavirus situation in Finland in brief

- Reported cases in total: **70,267** (+770*)
- Tested samples in total approx. **3,734,700** (+25,900*)
- Cumulative number of reported deaths associated with the disease: 805 (+0*)
- Number of patients in specialised medical care wards: 141 (-3*)
- Number of patients in primary healthcare wards: 75 (-6*)
- Number of patients in intensive care: 55 (+5*)
- COVID-19 vaccination progress (in Finnish)

*The information was updated on Friday, March 19th and shows the change compared to yesterday. On the corona map, information about confirmed cases and tested specimens is updated every day. Case and sample volumes may be adjusted retrospectively as more information becomes available. The number of patients hospitalized for coronavirus and the deaths associated with the disease is based on the information reported to THL by the hospital districts.

- More information:
 - Regional restrictions and recommendations
 - Travel and the coronavirus pandemic
 - Compilation of statistics for COVID-19 cases
 - Statistics on deaths related to COVID-19

Coronavirus variants

Viruses typically change over time. These variant viruses may differ from the previously virus strain in their characteristics, such as transmissibility. Several different coronavirus variants are currently circulating around the world. The transmission of the new coronavirus variants can be prevented by the same measures that were used to limit the spread of the previously circulating coronavirus strain.

Total of **1,963** cases caused by the coronavirus variants have been identified in Finland:

- B.1.1.7 UK variants: 1,823
- B.1.1.7 South African variants: 139

model

11 Mar 2021

COVID-19 situation remains difficult in Finland, with new cases at record level

5 Mar 2021

COVID-19 situation worsening quickly across Finland, with sharp rise in incidence of new cases

4 Mar 2021

Infectious disease allowance is available also to workers who are not covered under the Finnish National Health Insurance scheme

See all news on Coronavirus

• P.1 Brazilian variant: 1

The numbers of variant strains are based on the data reported to the National Infectious Diseases Register. Updated March 19th 2021. The information is updated once a week on Fridays.

Read more on coronavirus variants and ther monitoring:

• Coronavirus variants (in Finnish)

Coronavirus vaccines

THL reports vaccination progress daily on its website:

• COVID-19 vaccination progress (in Finnish).

Data on vaccine doses administered is based on the THL vaccination registry. The vaccination registry information is updated daily at approximately 1 p.m. Vaccination information may be transferred to the vaccination register with a delay of a few days. The information is updated retrospectively.

Vaccination progress in Europe:

• COVID-19 Vaccine Tracker (ECDC)

Number of received vaccine doses and estimated number of future vaccine doses in Finland

Week	Number of received vaccine doses	Estimated number of future vaccine doses	Total number of vaccine doses
52/2020 - 10/2021	909,000		909,000
11/2021		45,000	954,000
12/2021		80,000	1,034,000
13/2021		236,000	1,270,000

The table presents the total number of coronavirus vaccine doses received, estimated number of future vaccine doses and the total amount of vaccine doses in Finland. The table is updated once a week on Mondays. Updated March 15th 2021.

Information by region

Regional incidence has changed as follows during the last 14

days (3rd – 16th March) compared to the previous 14-day monitoring period (17th February – 2nd March):

- The incidence has increased in 13/21 regions compared to the previous 14 days.
- More than 100 new cases have been recorded in the hospital districts of Helsinki and Uusimaa, Southwest Finland, Pirkanmaa, Päijät-Häme, Kanta-Häme, South Karelia, North Ostrobothnia, Central Finland, Satakunta, North Savo and Vaasa.
- The incidence decreased or remained the same in 8/21 hospital districts.
- New cases were diagnosed in all regions during the most recent 14-day monitoring period.

For more information on the regional epidemic situation by hospital district:

• Regional restrictions and recommendations

Information about hospital care

Hospital districts report the numbers of people having contracted COVID-19 and the deaths associated with the disease to the National Infectious Diseases Register.

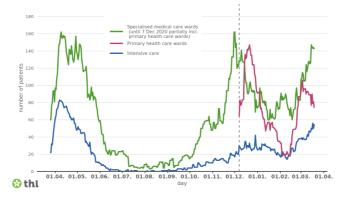
People hospitalised due to coronavirus and deaths associated with the disease

Catchment area	ln specialised medical wards	In primary healthcare wards	In intensive care wards	Hospitalised, total number	Deaths (cumulative)
Helsinki University Hospital catchment area	93	28	38	159	523
Kuopio University Hospital catchment area	8	4	4	16	79
Oulu University Hospital catchment area	10	19	1	30	52
Tampere University Hospital catchment area	9	8	4	21	67

Nationwide total	141	75	55	271	805	
Turku University Hospital catchment area + Åland	21	16	8	45	84	

The table shows the number of patients that have been hospitalised due to COVID-19 and the number of deaths associated with the disease by catchment area. The figures are based on information reported by the hospital districts. The patient situation is reported by catchment area to ensure patient privacy. Turku University Hospital catchment area also includes data for Åland. The table has been updated on March 19th. 21/21 hospital districts reported up to date information to THL.

Covid-19 patients in hospital



The graph shows the number of people in specialised medical care wards (green), primary health care wards (red) and intensive care (blue) in Finland. The figures are based on information reported by the hospital districts. The graph was updated on March 19th. 21/21 hospital districts reported up to date information to THL. As of week 50, comprehensive information on COVID-19 patients in primary health care wards has also been reported to THL.

About intensive care

A national office for the coordination of intensive care headed by the Kuopio University Hospital (KUS) maintains:

- The national situational picture on intensive care (in Finnish)
- Situation update on intensive care on 3/3/2021 (Office coordinating intensive care, in Finnish, pdf 715 kt)

Coronavirus-related deaths

The corona map has information on deaths related to COVID-19 according to the date of death, and on the age distribution of the deceased.

• The Corona map

The National Infectious Diseases Register has accumulated information on 816 fatalities:

- The median age of the deceased is 83.
- 51% of the deceased were men and 49% women.
- Among the deceased persons on which more detailed health information is available in the National Infectious Diseases Register, the majority (over 95%) had one or more chronic diseases.

Place of care of the deceased persons immediately prior to their death:

- 25% in specialised medical care
- 42% in primary health care units
- 31% in 24-hour social welfare units
- 2% at home or elsewhere

The coronavirus epidemic has not increased overall mortality in Finland. Deaths among working-age people are very rare and no deaths related to coronavirus disease in children and adolescents have been reported in Finland.

More information about statistics:

• Statistics on deaths related to COVID-19

Indicators on the effectiveness of Finland's hybrid strategy

The effectiveness of Finland's hybrid strategy in combating the coronavirus epidemic is monitored using epidemiological, medical, and functional indicators.

The monitoring report by the Situational Picture and Modelling Working Group appointed by the Ministry of Social Affairs and Health is published once a week on the THL website: Monitoring of the coronavirus (in Finnish).

The current status of the epidemic in other countries

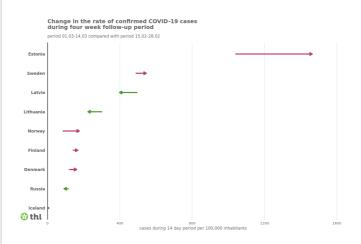
We update the section on the status of the epidemic in other countries once a week on Fridays. For daily information on the global situation, please see the links below:

- Number of cases in different countries (WHO)
- Coronavirus disease (COVID-19) outbreak (WHO)
- Numbers of cases in European countries (WHO)
- A summary of cases diagnosed in Europe (ECDC)

• COVID-19 (ECDC)

As in previous weeks, the incidence of new cases is globally highest on the American continents and in Europe. In Europe the incidence of new cases is now highest in Czech Republic, Estonia, Montenegro and Hungary.

During the 4-week-monitoring period, in Finland's neighbouring states in the Nordic countries, in Baltic countries and in Russia, the incidence of new cases has increased most in Estonia. During the monitoring period, the incidence of new cases has increased also in Finland.



The graph shows the incidence of diagnosed COVID-19 cases in the Nordic countries, Baltic states and Russia for the two previous 14-day monitoring periods. The direction and colour of the arrow indicate a decrease (Green) or an increase (Red) in incidence. If the incidence has remained the same, it is shown in the graph with a green arrowhead. The graph's cases have been listed according to their reporting date based on publicly available information the European Centre for Disease Prevention and Control (ECDC). The graph is updated once a week on Fridays for the situation update. Graph updated on March 19th.

See also

- THL Corona map
- More information on the corona map
- THL symptoms map
- More information on the Symptoms Map

Research

THL is researching the spread of the coronavirus epidemic in the population and regionally. For more information on studies, see below:

- Weekly report on the serological population study of the coronavirus epidemic
- Monitoring of coronavirus at wastewater treatment plants


In this section

- The COVID-19 epidemic: regional situation, recommendations and restrictions
- Map application on corona cases
- Compilation of statistics for COVID-19 cases
- Statistics on deaths related to COVID-19
- Coronavirus infections in schools



THL.FI

- TOPICS
- *** INFECTIOUS DISEASES AND VACCINATIONS**
- WHAT'S NEW
- CORONAVIRUS COVID-19 LATEST UPDATES
- **> SITUATION UPDATE ON CORONAVIRUS**





WHAT'S NEW	TOPICS	SERVICES	RESEARCH AND	STATISTICS
Press releases and news	Ageing	Information services	DEVELOPMENT	Publication calendar
Events	Alcohol, tobacco and	and library	Research at THL	Statistics by topic
For media	addictions	Registry and archives	Research and projects	Data and services
News application	Chronic diseases	Special government services in social welfare and health care	Programmes	Statistical databases
	Environmental health		THL Biobank	
	Functioning		Research news	Information on statistics
	Gender equality			Information for
	Health and welfare			researchers
	inequalities	PUBLICATIONS	ABOUT US	
	Infectious diseases and vaccinations	Peer-reviewed scientific		
	Information management in social welfare and healthcare	articles (A1)	Organisation	
		Peer-reviewed review articles in scientific journals (A2)	Personnel	
			Strategy	
	Lifestyles and nutrition	Non-refereed scientific	Funding	
	Show more articles (B)	articles (B)	Cooperation	
		Scientific books (monographs) (C)	Data protection	
		Publications intended	Career opportunities	

for professional	
communities (D)	

Contact us

Publications intended

About cookies

Cookies help us to develop our website and to improve its content and availability. Some cookies are necessary to ensure that the website functions properly. You can accept all cookies or just the necessary cookies. To change settings, click Cookie Settings. You can access the settings later from the Cookie practices page of the thl.fi website.

ACCEPT ONLY NECESSARY COOKIES

ACCEPT ALL COOKIES

Cookie settings

×