	ish institute th and welfa		CONTACT /	FOR MEDIA	Search		С
WHAT'S NEW 🔻	TOPICS 🔻	SERVICES -	RESEARCH AND	DEVELOPMENT	- STATISTIC	cs 🔻	
		PUBLICATIONS	✓ ABOUT US	•			
						INFECTI DISEASE AND VACCINA	ES
	What	's new Diseas contro	ses and disease ol	Vacc	ines A to Z		
				Infor	mation about	vaccinations	
	Surve	eillance and registe	ers Services	and contact info	ormation		
	COVID-19 – LATEST	UPDATES					
CORONAVIRUS (ATE ON CORONAV		update	on corc	onaviru	IS	
SITUATION UPD INFECTIOUS DISEASES AND VACCINATIONS What's new	Suom	IRUS tuation (eksi / På svenska	mission	ON CORC		BACK TO MAIN	
CORONAVIRUS C SITUATION UPD INFECTIOUS DISEASES AND VACCINATIONS	S S S S S S S S S S S S S S S S S S S	IRUS tuation eksi / På svenska See trans numbers	mission by region	Corona ma		BACK TO MAIN PAGE	S
CORONAVIRUS C SITUATION UPD INFECTIOUS DISEASES AND VACCINATIONS What's new Coronavirus CO	ATE ON CORONAVI S S OVID- dates The c ate	IRUS tuation (eksi / På svenska	mission by region	Corona ma		BACK TO MAIN	
CORONAVIRUS C SITUATION UPD INFECTIOUS DISEASES AND VACCINATIONS What's new Coronavirus CC 19 – Latest Upo Situation upd on coronaviru	ATE ON CORONAVI S S OVID- dates The c on	IRUS tuation eksi / På svenska See trans numbers	mission by region ated daily at not	Corona ma on.		BACK TO MAIN PAGE Back to Coronavirus COVID-19 – Latest	
CORONAVIRUS C SITUATION UPD. INFECTIOUS DISEASES AND VACCINATIONS What's new Coronavirus CC 19 – Latest Upo Situation upd	ATE ON CORONAVI S Suom OVID- dates The c on on	IRUS tuation (eksi / På svenska See trans numbers corona map is upd this page	mission by region ated daily at not	Corona ma on.		BACK TO MAIN PAGE Back to Coronavirus COVID-19 – Latest	
CORONAVIRUS C SITUATION UPD INFECTIOUS DISEASES AND VACCINATIONS What's new Coronavirus CC 19 – Latest Upo Situation upd on coronaviru Map applicatio on corona case	ATE ON CORONAVI S Suom OVID- dates The c ate is On es	IRUS EUATION I eksi / På svenska Corona map is upd this page The Coronavirus si	mission by region ated daily at not ituation in Finlar	Corona ma on.		BACK TO MAIN PAGE Back to Coronaviru: COVID-19 – Latest updates main page	
CORONAVIRUS C SITUATION UPD. INFECTIOUS DISEASES AND VACCINATIONS What's new Coronavirus CO 19 – Latest Upo Situation upd on coronaviru Map applicatio on corona case The COVID-19 epidemic:	ATE ON CORONAVI S Suom OVID- dates The c on es on es on es	IRUS EUATION I eksi / På svenska Corona map is upd this page The Coronavirus si Coronavirus variar	mission by region ated daily at not ituation in Finlar nts nes	Corona ma on.		BACK TO MAIN PAGE Back to Coronavirus COVID-19 – Latest updates main page WHAT'S NEW 25 Mar 2021 Spend Easter with	
CORONAVIRUS C SITUATION UPD INFECTIOUS DISEASES AND VACCINATIONS What's new Coronavirus CC 19 – Latest Upo Situation upd on coronaviru Map applicatio on corona case The COVID-19 epidemic: regional situation,	ATE ON CORONAVI S Suom OVID- dates The c On es on es on es on es on on es	IRUS tuation eksi / På svenska See trans numbers corona map is upd this page The Coronavirus variar Coronavirus variar Coronavirus vaccir nformation by reg nformation about	mission by region ated daily at not ituation in Finlar nts nes gion : hospital care	Corona ma on.		BACK TO MAIN PAGE Back to Coronavirus COVID-19 – Latest updates main page WHAT'S NEW 25 Mar 2021	
CORONAVIRUS C SITUATION UPD INFECTIOUS DISEASES AND VACCINATIONS What's new Coronavirus CC 19 – Latest Upo Situation upd on coronaviru Map applicatio on corona case The COVID-19 epidemic: regional situation, recommendati	ATE ON CORONAVI S S OVID- dates The c On es on es on es on es on on es on on on s	IRUS EUDATION (eksi / På svenska Exercise Stransson See transson See transso	mission by region ated daily at not ituation in Finlar nts nes gion : hospital care ire	Corona ma on.		BACK TO MAIN PAGE Back to Coronavirus COVID-19 – Latest updates main page WHAT'S NEW 25 Mar 2021 Spend Easter with your family at home 25 Mar 2021 Slight decrease in	
CORONAVIRUS C SITUATION UPD INFECTIOUS DISEASES AND VACCINATIONS What's new Coronavirus CC 19 – Latest Upo Situation upd on coronaviru Map applicatio on corona case The COVID-19 epidemic: regional situation, recommendati s and restrictio	ATE ON CORONAVI S S OVID- dates The c On es on es on es on es on on es on on on s	IRUS tuation eksi / På svenska See trans numbers corona map is upd this page The Coronavirus variar Coronavirus variar Coronavirus vaccir nformation by reg nformation about	mission by region ated daily at not ituation in Finlar nts nes gion : hospital care ire	Corona ma on.		BACK TO MAIN PAGE Back to Coronavirus COVID-19 – Latest updates main page WHAT'S NEW 25 Mar 2021 Spend Easter with your family at home 25 Mar 2021	
CORONAVIRUS C SITUATION UPD INFECTIOUS DISEASES AND VACCINATIONS What's new Coronavirus CC 19 – Latest Upo Situation upd on coronaviru Map applicatio on corona case The COVID-19 epidemic: regional situation, recommendati	ATE ON CORONAVI S S S S S S S S S S S S S	IRUS EUDATION (eksi / På svenska Exercise Stransson See transson See transso	mission by region ated daily at not ituation in Finlar nts nes gion : hospital care are ed deaths dicators	Corona ma on. nd in brief	p ⊳	BACK TO MAIN PAGE Back to Coronavirus COVID-19 – Latest updates main page WHAT'S NEW 25 Mar 2021 Spend Easter with your family at home 25 Mar 2021 Slight decrease in COVID-19 cases	e

Coronavirus infections in schools

• Research

Updated on Thurs., March 25th at 13:10

The Coronavirus situation in Finland in brief

- Reported cases in total: **74,242** (+726*)
- Tested samples in total approx. 3,844,000 (+11,900*)
- Cumulative number of reported deaths associated with the disease: 815 (+4*)
- Number of patients in specialised medical care wards: 157 (-4*)
- Number of patients in primary healthcare wards: 71 (-1*)
- Number of patients in intensive care: 59 (-3*)
- COVID-19 vaccination progress (in Finnish)

*The information was updated on Thursday, March 25th and shows the change compared to yesterday. On the corona map, information about confirmed cases and tested specimens is updated every day. Case and sample volumes may be adjusted retrospectively as more information becomes available. The number of patients hospitalized for coronavirus and the deaths associated with the disease is based on the information reported to THL by the hospital districts.

- More information:
 - Regional restrictions and recommendations
 - Travel and the coronavirus pandemic
 - Compilation of statistics for COVID-19 cases
 - Statistics on deaths related to COVID-19

Coronavirus variants

Viruses typically change over time. These variant viruses may differ from the previously virus strain in their characteristics, such as transmissibility. Several different coronavirus variants are currently circulating around the world. The transmission of the new coronavirus variants can be prevented by the same measures that were used to limit the spread of the previously circulating coronavirus strain.

Total of **1,963** cases caused by the coronavirus variants have been identified in Finland:

- B.1.1.7 UK variants: 1,823
- B.1.1.7 South African variants: 139

THL temporarily suspends the use of the AstraZeneca COVID-19 vaccine

19 Mar 2021

Finland's COVID-19 vaccination certificate will conform to the EU model

11 Mar 2021

COVID-19 situation remains difficult in Finland, with new cases at record level

See all news on Coronavirus

• P.1 Brazilian variant: 1

The numbers of variant strains are based on the data reported to the National Infectious Diseases Register. Updated March 19th 2021. The information is updated once a week on Fridays.

Read more on coronavirus variants and ther monitoring:

• Coronavirus variants (in Finnish)

Coronavirus vaccines

THL reports vaccination progress daily on its website:

• COVID-19 vaccination progress (in Finnish).

Data on vaccine doses administered is based on the THL vaccination registry. The vaccination registry information is updated daily at approximately 1 p.m. Vaccination information may be transferred to the vaccination register with a delay of a few days. The information is updated retrospectively.

Vaccination progress in Europe:

• COVID-19 Vaccine Tracker (ECDC)

Number of received vaccine doses and estimated number of future vaccine doses in Finland

Week	Number of received vaccine doses	Estimated number of future vaccine doses	Total number of vaccine doses
52/2020 - 11/2021	955,000		955,000
12/2021		45,000	1,080,000
13/2021		283,000	1,363,000
14/2021		181,000	1,544,000

The table presents the total number of coronavirus vaccine doses received, estimated number of future vaccine doses and the total amount of vaccine doses in Finland. The table is updated once a week on Mondays. Updated March 22nd 2021.

Information by region

Regional incidence has changed as follows during the last 14

days (9th – 22nd March) compared to the previous 14-day monitoring period (23rd February – 8th March):

- The incidence has increased in 13/21 regions compared to the previous 14 days.
- More than 100 new cases have been recorded in the hospital districts of Helsinki and Uusimaa, Southwest Finland, Pirkanmaa, Päijät-Häme, Kanta-Häme, South Karelia, Central Finland, North Ostrobothnia, North Savo, Kymenlaakso and Satakunta.
- The incidence decreased or remained the same in 8/21 hospital districts.
- New cases were diagnosed in all regions during the most recent 14-day monitoring period.

For more information on the regional epidemic situation by hospital district:

• Regional restrictions and recommendations

Information about hospital care

Hospital districts report the numbers of people having contracted COVID-19 and the deaths associated with the disease to the National Infectious Diseases Register.

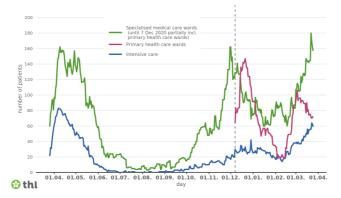
People hospitalised due to coronavirus and deaths associated with the disease

Catchment area	ln specialised medical wards	In primary healthcare wards	In intensive care wards	Hospitalised, total number	Deaths (cumulative)
Helsinki University Hospital catchment area	99	35	34	168	528
Kuopio University Hospital catchment area	11	2	9	22	79
Oulu University Hospital catchment area	6	11	3	20	53
Tampere University Hospital catchment area	19	7	8	34	69

Nationwide total	157	71	59	287	815	
Turku Universit Hospital catchment area + Åland		16	5	43	86	

The table shows the number of patients that have been hospitalised due to COVID-19 and the number of deaths associated with the disease by catchment area. The figures are based on information reported by the hospital districts. The patient situation is reported by catchment area to ensure patient privacy. Turku University Hospital catchment area also includes data for Åland. The table has been updated on March 25th. 18/21 hospital districts reported up to date information to THL.

Covid-19 patients in hospital



The graph shows the number of people in specialised medical care wards (green), primary health care wards (red) and intensive care (blue) in Finland. The figures are based on information reported by the hospital districts. The graph was updated on March 25th. 18/21 hospital districts reported up to date information to THL. As of week 50, comprehensive information on COVID-19 patients in primary health care wards has also been reported to THL.

About intensive care

A national office for the coordination of intensive care headed by the Kuopio University Hospital (KUS) maintains:

- The national situational picture on intensive care (in Finnish)
- Situation update on intensive care on 3/3/2021 (Office coordinating intensive care, in Finnish, pdf 715 kt)

Coronavirus-related deaths

The corona map has information on deaths related to COVID-19 according to the date of death, and on the age distribution of the deceased.

• The Corona map

The National Infectious Diseases Register has accumulated information on 837 fatalities:

- The median age of the deceased is 83.
- 51% of the deceased were men and 49% women.
- Among the deceased persons on which more detailed health information is available in the National Infectious Diseases Register, the majority (over 95%) had one or more chronic diseases.

Place of care of the deceased persons immediately prior to their death:

- 27% in specialised medical care
- 41% in primary health care units
- 30% in 24-hour social welfare units
- 2% at home or elsewhere

The coronavirus epidemic has not increased overall mortality in Finland. Deaths among working-age people are very rare and no deaths related to coronavirus disease in children and adolescents have been reported in Finland.

More information about statistics:

• Statistics on deaths related to COVID-19

Indicators on the effectiveness of Finland's hybrid strategy

The effectiveness of Finland's hybrid strategy in combating the coronavirus epidemic is monitored using epidemiological, medical, and functional indicators.

The monitoring report by the Situational Picture and Modelling Working Group appointed by the Ministry of Social Affairs and Health is published once a week on the THL website: Monitoring of the coronavirus (in Finnish).

The current status of the epidemic in other countries

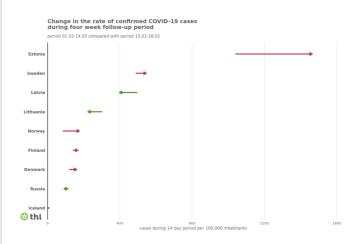
We update the section on the status of the epidemic in other countries once a week on Fridays. For daily information on the global situation, please see the links below:

- Number of cases in different countries (WHO)
- Coronavirus disease (COVID-19) outbreak (WHO)
- Numbers of cases in European countries (WHO)
- A summary of cases diagnosed in Europe (ECDC)

• COVID-19 (ECDC)

As in previous weeks, the incidence of new cases is globally highest on the American continents and in Europe. In Europe the incidence of new cases is now highest in Czech Republic, Estonia, Montenegro and Hungary.

During the 4-week-monitoring period, in Finland's neighbouring states in the Nordic countries, in Baltic countries and in Russia, the incidence of new cases has increased most in Estonia. During the monitoring period, the incidence of new cases has increased also in Finland.



The graph shows the incidence of diagnosed COVID-19 cases in the Nordic countries, Baltic states and Russia for the two previous 14-day monitoring periods. The direction and colour of the arrow indicate a decrease (Green) or an increase (Red) in incidence. If the incidence has remained the same, it is shown in the graph with a green arrowhead. The graph's cases have been listed according to their reporting date based on publicly available information the European Centre for Disease Prevention and Control (ECDC). The graph is updated once a week on Fridays for the situation update. Graph updated on March 19th.

See also

- THL Corona map
- More information on the corona map
- THL symptoms map
- More information on the Symptoms Map

Research

THL is researching the spread of the coronavirus epidemic in the population and regionally. For more information on studies, see below:

- Weekly report on the serological population study of the coronavirus epidemic
- Monitoring of coronavirus at wastewater treatment plants


In this section

- The COVID-19 epidemic: regional situation, recommendations and restrictions
- Map application on corona cases
- Compilation of statistics for COVID-19 cases
- Statistics on deaths related to COVID-19
- Coronavirus infections in schools



THL.FI

- TOPICS
- *** INFECTIOUS DISEASES AND VACCINATIONS**
- WHAT'S NEW
- CORONAVIRUS COVID-19 LATEST UPDATES
- **> SITUATION UPDATE ON CORONAVIRUS**





WHAT'S NEW	TOPICS	SERVICES	RESEARCH AND	STATISTICS
Press releases and news	Ageing	Information services	DEVELOPMENT	Publication calendar
Events	Alcohol, tobacco and	and library	Research at THL	Statistics by topic
For media	addictions	Registry and archives	Research and projects	Data and services
	Chronic diseases	Special government	Programmes	Statistical databases
News application	Environmental health	services in social	THL Biobank	
	Functioning	welfare and health care	Research news	Information on statistics
	Gender equality			Information for
	Health and welfare			researchers
	inequalities	PUBLICATIONS	ABOUT US	
	Infectious diseases and vaccinations	Peer-reviewed scientific articles (A1) Peer-reviewed review articles in scientific journals (A2)		
	Information		Organisation	
management in welfare and he	management in social welfare and healthcare		Personnel	
			Strategy	
	Lifestyles and nutrition	Non-refereed scientific articles (B)	Funding	
	Show more		Cooperation	
		Scientific books (monographs) (C)	Data protection	
		Publications intended	Career opportunities	

for professional	
communities (D)	

Contact us

Publications intended

About cookies

Cookies help us to develop our website and to improve its content and availability. Some cookies are necessary to ensure that the website functions properly. You can accept all cookies or just the necessary cookies. To change settings, click Cookie Settings. You can access the settings later from the Cookie practices page of the thl.fi website.

ACCEPT ONLY NECESSARY COOKIES

ACCEPT ALL COOKIES

Cookie settings

×