

CONTACT / FOR MEDIA

Q Search...

WHAT'S NEW ▼ TOPICS -SERVICES ▼ RESEARCH AND DEVELOPMENT ▼ STATISTICS ▼ PUBLICATIONS ▼ ABOUT US ▼

> **INFECTIOUS DISEASES** AND **VACCINATIONS**

What's new

Diseases and disease

Vaccines A to Z

Information about vaccinations

Surveillance and registers

Services and contact information



- CORONAVIRUS COVID-19 LATEST UPDATES
- SITUATION UPDATE ON CORONAVIRUS

INFECTIOUS DISEASES AND VACCINATIONS

What's new

Coronavirus COVID-19 – Latest Updates

Situation update on coronavirus

Map application on corona cases

The COVID-19 epidemic: regional situation, recommendation s and restrictions

Statistics on deaths related to COVID-19

Situation update on coronavirus

Suomeksi / På svenska



Corona map >

The corona map is updated daily at noon.

On this page

- The Coronavirus situation in Finland in brief
- Coronavirus variants
- Coronavirus vaccines
- Information by region
- Information about hospital care
- About intensive care
- Coronavirus-related deaths
- Hybrid Strategy indicators
- The current status of the epidemic in other countries
- Research

BACK TO MAIN PAGE

Back to Coronavirus COVID-19 – Latest updates main page

WHAT'S NEW

30 Apr 2021

Decision on using the Johnson & Johnson coronavirus vaccine in Finland to come after European **Medicines Agency** recommendations

29 Apr 2021

Compilation of statistics for COVID-19 cases

Coronavirus infections in schools

Updated on Mon., May 3rd at 13:30

The Coronavirus situation in Finland in brief

- Reported cases in total: **87,345** (+537*)
 - 288 cases were reported on Sat. 1.5.
 - 132 cases were reported on Sun. 2.5.
 - 117 cases were reported on Mon. 3.5.
- Tested samples in total approx. **4,501,000** (+29,500*)
- Cumulative number of reported deaths associated with the disease: 915 (+1*)
- Number of patients in specialised medical care wards: 59 (+0*)
- Number of patients in primary healthcare wards: 33 (-3*)
- Number of patients in intensive care: 28 (-3*)
- COVID-19 vaccination progress (in Finnish)

*The information was updated on Monday, May 3rd and shows the change compared to the previous business day. On the corona map, information about confirmed cases and tested specimens is updated every day. Case and sample volumes may be adjusted retrospectively as more information becomes available. The number of patients hospitalized for coronavirus and the deaths associated with the disease is based on the information reported to THL by the hospital districts.

- More information:
 - Regional restrictions and recommendations
 - Travel and the coronavirus pandemic
 - Compilation of statistics for COVID-19 cases
 - Statistics on deaths related to COVID-19

Coronavirus variants

It is typical for viruses to mutate. Mutated viruses can have different characteristics from an earlier virus strain. For example, virus strains that have been noticeably modified can be classified as so-called variants of concern, (variant of concern, VOC).

THL is actively following how the coronavirus mutates and is evaluating how the variants affect the coronavirus epidemic. Many different variants of coronavirus are currently circulating around the world. The spread of the new viral variants can be prevented in the same way that the contagion

EU investigating the possibility of misuse in COVID-19 application interfaces - Use of the Koronavilkku contact tracing app still secure

29 Apr 2021

Number of COVID-19 cases continues to decline – epidemic is currently winding down

28 Apr 2021

THL recommends avoiding all travel to India

23 Apr 2021

THL has specified the coronavirus vaccination order for social welfare and health care personnel

See all news on Coronavirus

of the previous variant of the coronavirus.

Total of **5,374**: cases caused by the coronavirus variants have been identified in Finland:

- B.1.1.7 UK variants: 4,521
- B.1.1.7 South African variants: 852
- P.1 Brazilian variant: 1

The numbers of variant strains are based on the data reported to the National Infectious Diseases Register. The numbers are updated once a week on Fridays. The information was updated on Friday, April 30th.

In addition to the abovementioned VOC viral variants, other viral strains also exist in Finland and other parts of the world, in which the significance of the mutations they contain for the communicability of the virus or the protection offered by vaccines is not yet known. These so-called variants of interest (VOI) include the cases of the Indian variant of the coronavirus, B.1.617, that were reported in Finland.

THL is following but is not reporting VOI discoveries regularly. The World Health Organisation WHO maintains listings of coronavirus variants of concern, but the Indian variant is not currently included in this listing.

Read more on coronavirus variants and ther monitoring:

- Coronavirus variants (in Finnish)
- Separate review, changing theme: Monitoring Coronavirus variants II 31.3.2021 (pdf 440 kb) (in Finnish)

Coronavirus vaccines

THL reports vaccination progress daily on its website:

• COVID-19 vaccination progress (in Finnish).

Data on vaccine doses administered is based on the THL vaccination registry. The vaccination registry information is updated daily at approximately 1 p.m. Vaccination information may be transferred to the vaccination register with a delay of a few days. The information is updated retrospectively.

Vaccination progress in Europe:

• COVID-19 Vaccine Tracker (ECDC)

Number of received vaccine doses and estimated number of future vaccine doses in Finland

Week	Number of received vaccine doses	Estimated number of future vaccine doses	Total number of vaccine doses
52/2020 - 17/2021	2,367,000		2,367,500
18/2021		240,000	2,607,500
19/2021		240,000	2,847,500
20/2021		240,000	3,087,500
21/2021		240,000	3,327,500

The table presents the total number of coronavirus vaccine doses received, estimated number of future vaccine doses and the total amount of vaccine doses in Finland. The table is updated once a week on Mondays. Updated on Monday, May 3rd 2021.

Information by region

Regional incidence has changed as follows during the last **14 days** (17th–30th April) compared to the previous 14-day monitoring period (3rd March–16th April):

- The incidence has increased in 4/21 regions compared to the previous 14 days.
- More than 100 new cases have been recorded in the hospital districts of Helsinki and Uusimaa, Southwest Finland, Pirkanmaa, Päijät-Häme and Northern Ostrobothnia.
- The incidence decreased or remained the same in 17/21 hospital districts.
- New cases were diagnosed in all regions during the most recent 14-day monitoring period.

For more information on the regional epidemic situation by hospital district:

• Regional restrictions and recommendations

Information about hospital care

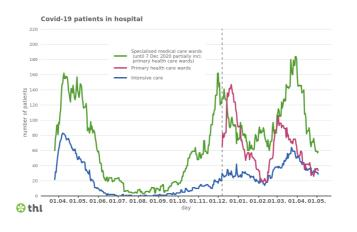
Hospital districts report the number of patients that have been hospitalised due to COVID-19 and the deaths associated with the disease to THL.

People hospitalised due to coronavirus and

deaths associated with the disease

Catchment area	In specialised medical wards	In primary healthcare wards	In intensive care wards	Hospitalised, total number	Deaths (cumulative)
Helsinki University Hospital catchment area	34	11	17	62	595
Kuopio University Hospital catchment area	0	1	2	3	82
Oulu University Hospital catchment area	7	17	2	27	56
Tampere University Hospital catchment area	9	2	1	12	82
Turku University Hospital catchment area + Åland	7	2	4	13	100
Nationwide total	59	33	28	120	915

The table shows the number of patients that have been hospitalised due to COVID-19 and the number of deaths associated with the disease by catchment area. The figures are based on information reported by the hospital districts. The patient situation is reported by catchment area to ensure patient privacy. Turku University Hospital catchment area also includes data for Åland. The table has been updated on May 3rd. 20/21 hospital districts reported up to date information to THL.



The graph shows the number of people in specialised medical care wards (green), primary health care wards (red) and intensive care (blue) in Finland. The figures are based on information reported by the hospital districts. The graph was updated on May 3rd. 20/21 hospital districts reported up to date information to THL. As of week 50, comprehensive information on COVID-19 patients in primary health care wards has also been reported to THL.

About intensive care

A national office for the coordination of intensive care headed by the Kuopio University Hospital (KUS) maintains:

- The national situational picture on intensive care (in Finnish)
- Situation update on intensive care on 28/4/2021 (Office coordinating intensive care, pdf 715 kt) (in Finnish)

Coronavirus-related deaths

The corona map has information on deaths related to COVID-19 according to the date of death, and on the age distribution of the deceased.

• The Corona map

The National Infectious Diseases Register has accumulated information on 952 fatalities:

- The median age of the deceased is 82.
- 53% of the deceased were men and 47% women.
- Among the deceased persons on which more detailed health information is available in the National Infectious Diseases Register, the majority (over 95%) had one or more chronic diseases.

Place of care of the deceased persons immediately prior to their death:

- 28% in specialised medical care
- 43% in primary health care units
- 27% in 24-hour social welfare units
- 2% at home or elsewhere

More information about statistics:

• Statistics on deaths related to COVID-19

Indicators on the effectiveness of Finland's hybrid strategy

The effectiveness of Finland's hybrid strategy in combating

the coronavirus epidemic is monitored using epidemiological, medical, and functional indicators.

The monitoring report by the Situational Picture and Modelling Working Group appointed by the Ministry of Social Affairs and Health is published once a week on the THL website: Monitoring of the coronavirus (in Finnish).

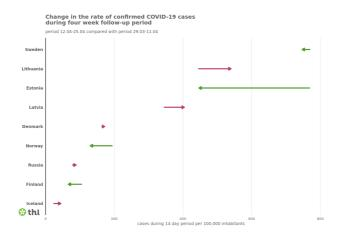
The current status of the epidemic in other countries

We update the section on the status of the epidemic in other countries once a week on Fridays. The information has been updated on Friday, April 23rd. For daily information on the global situation, please see the links below:

- Number of cases in different countries (WHO)
- Coronavirus disease (COVID-19) outbreak (WHO)
- Numbers of cases in European countries (WHO)
- A summary of cases diagnosed in Europe (ECDC)
- COVID-19 (ECDC)

The incidence of new cases is globally highest in Asia, especially in India. In Europe the incidence of new cases is now highest on Cyprus and in Sweden, Croatia and France.

During the 4-week-monitoring period, in Finland's neighbouring states in the Nordic countries, in Baltic countries and in Russia, the incidence of new cases has increased most in Lithuania and Latvia. In Estonia the incidence of new cases has decreased clearly. Also in Finland, the incidence of new cases has decreased compared to the previous monitoring period.



The graph shows the incidence of diagnosed COVID-19 cases in the Nordic countries, Baltic states and Russia for the two previous 14-day monitoring periods. The direction and colour of the arrow indicate a decrease (Green) or an increase (Red) in incidence. If the incidence has remained the same, it is shown in the graph with a green arrowhead. The countries have been arranged according to incidence during the most

recent monitoring period. The graph's cases have been listed according to their reporting date based on publicly available information the European Centre for Disease Prevention and Control (ECDC). The graph is updated once a week on Fridays for the situation update. Graph has been updated on Friday April 30th.

See also

- THL Corona map
- More information on the corona map
- THL symptoms map
- More information on the Symptoms Map

Research

THL is researching the spread of the coronavirus epidemic in the population and regionally. For more information on studies, see below:

- Weekly report on the serological population study of the coronavirus epidemic
- Monitoring of coronavirus at wastewater treatment plants

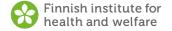
In this section

- The COVID-19 epidemic: regional situation, recommendations and restrictions
- Map application on corona cases
- Compilation of statistics for COVID-19 cases
- Statistics on deaths related to COVID-19
- Coronavirus infections in schools



THL.FI

- TOPICS
- **INFECTIOUS DISEASES AND VACCINATIONS**
- WHAT'S NEW
- CORONAVIRUS COVID-19 LATEST UPDATES
- **SITUATION UPDATE ON CORONAVIRUS**

















WHAT'S NEW TOPICS SERVICES RESEARCH AND DEVELOPMENT Press releases and news Ageing All services A-Z Research at THL	
Press releases and news Ageing All services A-Z Publication calendar	
Events Alcohol, tobacco and Information services Statistics by topic	
addictions and library Research and projects For media Data and services	
Chronic diseases Registry and archives Programmes News application Statistical databases	
Environmental health Special government THL Biobank Information on	
services in social Research news statistics welfare and health care	
Gender equality Information for	
Health and welfare researchers	
inequalities PUBLICATIONS ABOUT US PROJECT EVENTS	
Infectious diseases and Peer-reviewed scientific What is THL?	
vaccinations articles (A1) Organisation	
Information Peer-reviewed review management in social Personnel articles in scientific	
welfare and healthcare journals (A2) Strategy	
Lifestyles and nutrition Non-refereed scientific Funding	
Show more Cooperation	
Scientific books Data protection (monographs) (C)	
Career opportunities Publications intended	
for professional Contact us communities (D)	
Publications intended	

About cookies

Cookies help us to develop our website and to improve its content and availability. Some cookies are necessary to ensure that the website functions properly. You can accept all cookies or just the necessary cookies. To change settings, click Cookie Settings. You can access the settings later from the Cookie practices page of the thl.fi website.

ACCEPT ONLY NECESSARY COOKIES

ACCEPT ALL COOKIES

Cookie settings

