| WHAT'S NEW  TOPICS  SERVICES  RESEARCH AND DEVELOPMENT  STATISTICS PUBLICATIONS  ABOUT US  | -   |
|--|---|
| PUBLICATIONS - ABOUT US -  |   |
|  |   |
|  | INFECTIO<br>DISEASES  |
|  | AND<br>VACCINA  |
| What's new Diseases and disease Vaccines A to Z control  |   |
| Information about vaco   | inations  |
|  |   |
| Surveillance and registers Services and contact information  |   |
| SITUATION UPDATE ON CORONAVIRUS  |   |
| INFECTIOUS<br>DISEASES AND<br>VACCINATIONS<br>Suomeksi / På svenska  |   |
| INFECTIOUS   DISEASES AND   VACCINATIONS   Suomeksi / På svenska  What's new Coronavirus COVID-  B   | ACK TO MAIN<br>AGE  |
| INFECTIOUS<br>DISEASES AND<br>VACCINATIONS       Situation update on coronavirus         What's new       Suomeksi / På svenska         What's new       Image: See transmission numbers by region         Coronavirus COVID-<br>19 - Latest Updates       See transmission numbers by region         Corona map is updated daily at noon.       B         Situation update       Corona map is updated daily at noon.   | AGE<br>ack to Coronavirus<br>OVID-19 – Latest   |
| DISEASES AND<br>VACCINATIONS<br>What's new<br>Coronavirus COVID-<br>19 - Latest Updates<br>Situation update<br>Situation update  | AGE<br>ack to Coronavirus   |
| INFECTIOUS<br>DISEASES AND<br>VACCINATIONS       Situation update on coronavirus         What's new       Suomeksi / Pâ svenska         What's new       See transmission<br>numbers by region       Corona map ▷         Coronavirus COVID-<br>19 - Latest Updates       The corona map is updated daily at noon.       B         Situation update<br>on coronavirus       On this page       • The Coronavirus situation in Finland in brief   | AGE<br>ack to Coronavirus<br>OVID-19 – Latest<br>pdates main page   |
| INFECTIOUS<br>DISEASES AND<br>VACCINATIONS       Situation update<br>on coronavirus       Situation update<br>on coronavirus         What's new       Image: See transmission<br>numbers by region       Corona map         Situation update<br>on coronavirus       Image: See transmission<br>numbers by region       Corona map         Situation update<br>on coronavirus       The corona map is updated daily at noon.       B         Map application<br>on sources       On this page       • The Coronavirus situation in Finland in brief  | AGE<br>ack to Coronavirus<br>OVID-19 – Latest   |
| INFECTIOUS   DISEASES AND   VACCINATIONS   What's new   What's new   Coronavirus COVID-19 - Latest Updates   Situation update   Map application   on corona cases   Map application   on corona cases   The COVID-19   The COVID-19   Automatical content of the coronavirus situation in Finland in brief Coronavirus variants Coronavirus variants Coronavirus variants Coronavirus variants   | AGE<br>ack to Coronavirus<br>OVID-19 – Latest<br>pdates main page   |
| INFECTIOUS<br>DISEASES AND<br>VACCINATIONS       Situation update on coronavirus         What's new       Suomeksi / På svenska         What's new       Image: See transmission numbers by region         Coronavirus COVID-<br>19 - Latest Updates       Corona map D         Situation update on corona map is updated daily at noon.       Image: Coronavirus situation in Finland in brief         Map application on corona cases       • The Coronavirus variants         The COVID-19 epidemic:       • Information by region  | AGE<br>ack to Coronavirus<br>OVID-19 – Latest<br>pdates main page<br>VHAT'S NEW<br>Jul 2021<br>OVID-19 cases on   |
| INFECTIOUS<br>DISEASES AND<br>VACCINATIONS       Situation update on coronavirus         What's new       See transmission<br>numbers by region       Corona map >         Coronavirus COVID-<br>19 - Latest Updates       See transmission<br>numbers by region       Corona map >         Situation update<br>on coronavirus       The corona map is updated daily at noon.       Be<br>P         Map application<br>on corona cases       • The Coronavirus situation in Finland in brief       W         The COVID-19<br>epidemic:<br>regional<br>situation,       • The Coronavirus variants       • Coronavirus variants         Information by region       • Information by region       1   | AGE<br>ack to Coronavirus<br>OVID-19 – Latest<br>pdates main page<br>IHAT'S NEW<br>Jul 2021<br>OVID-19 cases on<br>he rise again in<br>inland — infections  |
| INFECTIOUS<br>DISEASES AND<br>VACCINATIONS       Situation update on coronavirus         What's new       Suomeksi / På svenska         Coronavirus COVID-<br>19 - Latest Updates       See transmission<br>numbers by region       Corona map ▷         Situation update<br>on coronavirus       The corona map is updated daily at noon.       B         Map application<br>on corona cases       • The Coronavirus situation in Finland in brief       W         The COVID-19<br>epidemic:<br>regional<br>situation,<br>recommendation       • Information by region       I         Information about hospital care       • About intensive care       I   | AGE<br>ack to Coronavirus<br>OVID-19 – Latest<br>pdates main page<br>//HAT'S NEW<br>Jul 2021<br>OVID-19 cases on<br>he rise again in<br>inland — infections<br>eported particularly                                   |
| INFECTIOUS<br>DISEASES AND<br>VACCINATIONS       Situation update on coronavirus         What's new       See transmission<br>numbers by region       Corona map ▷         Coronavirus COVID-<br>19 - Latest Updates       See transmission<br>numbers by region       Corona map ▷         Situation update<br>on coronavirus       The corona map is updated daily at noon.       B         Map application<br>on corona cases       • The Coronavirus situation in Finland in brief       W         The COVID-19<br>epidemic:<br>regional<br>situation,<br>recommendation<br>s and restrictions       • The formation by region       I         Information about hospital care       • About intensive care       • Coronavirus-related deaths       I | AGE<br>ack to Coronavirus<br>OVID-19 – Latest<br>pdates main page<br>//HAT'S NEW<br>Jul 2021<br>OVID-19 cases on<br>he rise again in<br>inland — infections<br>eported particularly<br>mong Euro 2020<br>botball fans |
| INFECTIOUS<br>DISEASES AND<br>VACCINATIONS       Situation update on coronavirus         What's new       Suomeksi / På svenska         What's new       Image: See transmission numbers by region         Coronavirus COVID-<br>19 - Latest Updates       See transmission numbers by region         Situation update<br>on coronavirus       The corona map is updated daily at noon.         Map application<br>on corona cases       The Coronavirus situation in Finland in brief         Pidemic:<br>regional<br>situation,<br>recommendation<br>s and restrictions       The formation about hospital care         About intensive care<br>s and restrictions       About intensive care  | AGE<br>ack to Coronavirus<br>OVID-19 – Latest<br>pdates main page<br>//HAT'S NEW<br>Jul 2021<br>OVID-19 cases on<br>he rise again in<br>inland — infections<br>eported particularly<br>mong Euro 2020                 |

Coronavirus infections in schools

#### Updated on Wed., June 30th at 15:30

## The Coronavirus situation in Finland in brief

- Reported cases in total: **95,742** (+1,146\*)
  - 123 cases were reported on Thursday, 24.6.
  - 145 cases were reported on Friday, 25.6.
  - 125 cases were reported on Saturday, 26.6.
  - 95 cases were reported on Sunday, 27.6.
  - 84 cases were reported on Monday, 28.6.
  - 219 cases were reported on Tuesday 29.6.
  - 355 cases were reported on Wednesday 30.6.
- Tested samples in total approx. 5,421,300 (+70,100\*)
- Cumulative number of reported deaths associated with the disease: 973 (+1\*)\*\*
- Number of patients in specialised medical care wards: 28 (+4\*)
- Number of patients in primary healthcare wards: 3 (-1\*)
- Number of patients in intensive care: 7 (+2\*)
- COVID-19 vaccination progress (in Finnish)

\*The information was updated on Wednesday, June 30th and shows the change compared to Wednesday, June 23rd. On the corona map, information about confirmed cases and tested specimens is updated every day. Case and sample volumes may be adjusted retrospectively as more information becomes available. The number of patients in hospital care is updated on the corona map on Mondays, Wednesdays and Fridays. The number of patients hospitalized for coronavirus disease is based on the information reported to THL by the hospital districts. The number of deaths associated with COVID-19 is based on information in the National Infectious Diseases Register. The information may be adjusted retrospectively.

\*\*From June 28th THL started to report COVID-19 related deaths only from the National Infectious Diseases Register to harmonise the statistical methods. On Wednesday, July 23rd, THL reported 969 deaths in the situation update on coronavirus. The number of deaths associated with the disease was based on the information reported to THL by the hospital districts. Last week the National Infectious Diseases Register had information on 972 deaths. Read more: Harmonising statistics methods – THL will start reporting coronavirus death data only from the National Infectious Diseases Register

#### wastewater treatment plants

### 28 Jun 2021

Harmonising statistics methods – THL will start reporting coronavirus death data only from the National Infectious Diseases Register

#### 24 Jun 2021

Are you returning from Russia? Remember to get tested for Covid 72 hours after your trip

#### 24 Jun 2021

Regional COVID-19 situation improving in Finland proportion of infections contracted abroad increasing

See all news on Coronavirus

- More information:
  - Regional restrictions and recommendations
  - Travel and the coronavirus pandemic
  - Compilation of statistics for COVID-19 cases
  - Statistics on deaths related to COVID-19

## Coronavirus variants

It is typical for viruses to mutate. Mutated viruses can have different characteristics from an earlier virus strain. For example, virus strains that have been noticeably modified can be classified as so-called variants of concern (variant of concern, VOC).

THL is actively following how the coronavirus mutates and is evaluating how the variants affect the coronavirus epidemic. Many different variants of coronavirus are currently circulating around the world. The spread of the new viral variants can be prevented in the same way that the contagion of the previous variant of the coronavirus.

Total of **9,280** cases caused by the coronavirus variants have been identified in Finland:

- Alfa-variant: 7,522
- Beta-variant: 1,415
- Gamma-variant: 5
- Delta-variant: 338

*The numbers of variant strains are based on the data reported to the National Infectious Diseases Register. The information was updated on Wednesday, June 30th.* 

In addition to the abovementioned VOC viral variants, other viral strains also exist in Finland and other parts of the world, in which the significance of the mutations they contain for the communicability of the virus or the protection offered by vaccines is not yet known. These are called sc variants of interest (VOI). THL is following but is not reporting VOI discoveries regularly. The World Health Organisation (WHO) and European Centre for Disease Prevention and Control (ECDC) are both maintaining listings of coronavirus variants of concern.

Read more on coronavirus variants and ther monitoring:

• Coronavirus variants (in Finnish)

## Coronavirus vaccines

THL reports vaccination progress daily on its website:

COVID-19 vaccination progress (in Finnish).

Data on vaccine doses administered is based on the THL vaccination registry. The vaccination registry information is updated daily at approximately 1 p.m. Vaccination information may be transferred to the vaccination register with a delay of a few days. The information is updated retrospectively.

Vaccination progress in Europe:

• COVID-19 Vaccine Tracker (ECDC)

## Number of received vaccine doses and estimated number of future vaccine doses in Finland

| Week                    | Number of<br>received<br>vaccine<br>doses | Estimated<br>number of<br>future vaccine<br>doses | Total<br>number of<br>vaccine<br>doses |
|-------------------------|---|---|--|
| 52/2020<br>-<br>25/2021 | 4,796,115                                 |   | 4,796,115                              |
| 26/2021                 |   | 410,000   | 5,206,115                              |
| 27/2021                 |   | 452,000   | 5,458,115                              |
| 28/2021                 |   | 252,000   | 5,710,115                              |
| 29/2021                 |   | 252,000   | 5,962,115                              |

*The table presents the total number of coronavirus vaccine doses received, estimated number of future vaccine doses and the total amount of vaccine doses in Finland. The table is updated once a week. Updated on June 30th 2021.* 

## Information by region

Regional incidence has changed as follows during the last **14 days** (14th–27th June) compared to the previous 14-day monitoring period (31st May–13th June):

- The incidence has increased in 16/21 regions compared to the previous 14 days.
- More than 100 new cases have been recorded in the hospital districts of Helsinki and Uusimaa, Pirkanmaa and Southwest Finland.
- The incidence decreased or remained the same in 5/21 hospital districts.
- During the most recent 14-day monitoring period (14.6.– 27.6.), new cases were diagnosed in all

areas except North Ostrobothnia.

For more information on the regional epidemic situation by hospital district:

• Regional restrictions and recommendations

## Information about hospital care

Hospital districts report the number of patients that have been hospitalised due to COVID-19 to THL.

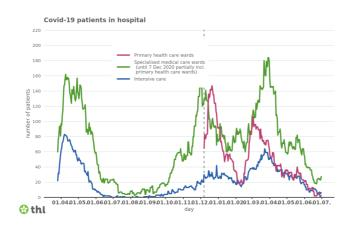
### People hospitalised due to coronavirus\*

| Catchment area  | ln<br>specialised<br>medical<br>wards | In primary<br>healthcare<br>wards | ln<br>intensive<br>care<br>wards | Hospitalised,<br>total<br>number |
|---|---------------------------------------|-----------------------------------|----------------------------------|----------------------------------|
| Helsinki<br>University<br>Hospital<br>catchment area      | 19                                    | 1                                 | 3                                | 23                               |
| Kuopio University<br>Hospital<br>catchment area           | 4                                     | 0                                 | 0                                | 4                                |
| Oulu University<br>Hospital<br>catchment area             | 1                                     | 0                                 | 2                                | 3                                |
| Tampere<br>University<br>Hospital<br>catchment area       | 4                                     | 0                                 | 1                                | 5                                |
| Turku University<br>Hospital<br>catchment area<br>+ Åland | 0                                     | 2                                 | 1                                | 3                                |
| Nationwide<br>total                                       | 28                                    | 3                                 | 7                                | 38                               |

The table shows the number of patients that have been hospitalised due to COVID-19 by catchment area. The figures are based on information reported by the hospital districts. The patient situation is reported by catchment area to ensure patient privacy. Turku University Hospital catchment area also includes data for Åland. The table has been updated on June 30th. 21/21 hospital districts reported up to date information to THL.

\*From June 28th THL started to report COVID-19 related

deaths only from the National Infectious Diseases Register to harmonise the statistical methods.



The graph shows the number of people in specialised medical care wards (green), primary health care wards (red) and intensive care (blue) in Finland. The figures are based on information reported by the hospital districts. The graph was updated on June 30th. 21/21 hospital districts reported up to date information to THL. As of week 50, comprehensive information on COVID-19 patients in primary health care wards has also been reported to THL.

## About intensive care

A national office for the coordination of intensive care headed by the Kuopio University Hospital (KUS) maintains:

- The national situational picture on intensive care (in Finnish)
- Situation update on intensive care on 2/6/2021 (Office coordinating intensive care, pdf 715 kt) (in Finnish)

## Coronavirus-related deaths

The corona map has information on deaths related to COVID-19 according to the date of death, and on the age distribution of the deceased.

#### • The Corona map

The National Infectious Diseases Register\* has accumulated information on 973 fatalities:

- The median age of the deceased is 82.
- 54% of the deceased were men and 46% women.
- More detailed health information is available for 52% of the deceased persons. The majority of them (over 95%) had one or more chronic diseases.

\*The information in the National Infectious Diseases Register may be adjusted retrospectively.

More information about statistics:

# Indicators on the effectiveness of Finland's hybrid strategy

The effectiveness of Finland's hybrid strategy in combating the coronavirus epidemic is monitored using epidemiological, medical, and functional indicators.

The monitoring report by the Situational Picture and Modelling Working Group appointed by the Ministry of Social Affairs and Health is published once a week on the THL website: Monitoring of the coronavirus (in Finnish).

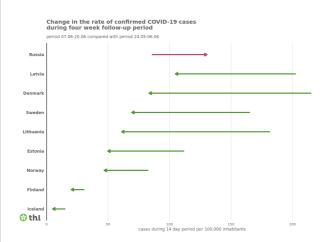
# The current status of the epidemic in other countries

We update the section on the status of the epidemic in other countries once a week. The information has been updated on June 30th. For daily information on the global situation, please see the links below:

- Number of cases in different countries (WHO)
- Coronavirus disease (COVID-19) outbreak (WHO)
- Numbers of cases in European countries (WHO)
- A summary of cases diagnosed in Europe (ECDC)
- COVID-19 (ECDC)

The incidence of new cases has increased the most in Africa. In Europe and in the Eastern Mediterranean area, the incidence has increased compared to the last week. In EU region, the incidence is highest currently in Portugal, Spain and Latvia.

During the four-week-monitoring period the incidence of new cases have decreased or remained almost the same in Finland's neighbouring states, except in Russia where the number of incidents has increased compared to the previous 14 days.



The graph shows the incidence of diagnosed COVID-19 cases

in the Nordic countries, Baltic states and Russia for the two previous 14-day monitoring periods. The direction and colour of the arrow indicate a decrease (Green) or an increase (Red) in incidence. If the incidence has remained the same, it is shown in the graph with a green arrowhead. The countries have been arranged according to incidence during the most recent monitoring period. The graph's cases have been listed according to their reporting date based on publicly available information the European Centre for Disease Prevention and Control (ECDC). Graph has been updated on June 30th.

### See also

- THL Corona map
- More information on the corona map
- THL symptoms map
- More information on the Symptoms Map

## Research

THL is researching the spread of the coronavirus epidemic in the population and regionally. For more information on studies, see below:

- Weekly report on the serological population study of the coronavirus epidemic
- Monitoring of coronavirus at wastewater treatment plants

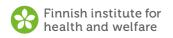
## In this section

- The COVID-19 epidemic: regional situation, recommendations and restrictions
- Map application on corona cases
- Compilation of statistics for COVID-19 cases
- Statistics on deaths related to COVID-19
- Coronavirus infections in schools

🛑 Print

THL.FI

- TOPICS
- **INFECTIOUS DISEASES AND VACCINATIONS**
- \* WHAT'S NEW
- CORONAVIRUS COVID-19 LATEST UPDATES
- **> SITUATION UPDATE ON CORONAVIRUS**





|  | WHAT'S NEW              | TOPICS  | SERVICES   | RESEARCH AND                          | STATISTICS                              |
|--|-------------------------|---|--|---------------------------------------|---|
|  | Press releases and news | Ageing  | All services A-Z   | <b>DEVELOPMENT</b><br>Research at THL | Publication calendar                    |
|  | Events                  |   | Information services   | Research and projects                 | Statistics by topic                     |
|  | For media               | Chronic diseases  | Registry and archives  | Programmes                            | Data and services                       |
|  |                         | Environmental health  | Special government<br>services in social<br>welfare and health care              | THL Biobank<br>Research news          | Statistical databases<br>Information on |
|  |                         | Functioning   |  |                                       | statistics                              |
|  |                         | Gender equality   |  |                                       | Information for researchers             |
|  |                         | Health and welfare inequalities                               | PUBLICATIONS   | ABOUT US                              | QUESTIONNARIES                          |
|  |                         | Infectious diseases and vaccinations                          | Peer-reviewed scientific   |                                       | QUESTIONANIES                           |
|  |                         | Information<br>management in social<br>welfare and healthcare | articles (A1)<br>Peer-reviewed review<br>articles in scientific<br>journals (A2) | Organisation                          |   |
|  |                         |   |  | Personnel                             |   |
|  |                         | Lifestyles and nutrition                                      | Non-refereed scientific<br>articles (B)  | Strategy<br>Funding                   |   |
|  |                         | Show more   |  | Cooperation                           |   |
|  |                         |   | Scientific books<br>(monographs) (C)   | Data protection                       |   |
|  |                         |   | Publications intended  | Career opportunities                  |   |
|  |                         |   | for professional<br>communities (D)  | Contact us                            |   |
|  |                         |   | Publications intended for the general public                                     |                                       |   |
|  |                         |   |  |                                       |   |

## About cookies

Cookies help us to develop our website and to improve its content and availability. Some cookies are necessary to ensure that the website functions properly. You can accept all cookies or just the necessary cookies. To change settings, click Cookie Settings. You can access the settings later from the Cookie practices page of the thl.fi website.



Cookie settings