

CONTACT / FOR MEDIA

Search... Q



What's new

Diseases and disease

Vaccines A to Z

Information about vaccinations

Surveillance and registers

Services and contact information



- CORONAVIRUS COVID-19 LATEST UPDATES
- SITUATION UPDATE ON CORONAVIRUS

INFECTIOUS DISEASES AND VACCINATIONS

What's new

Coronavirus COVID-19 – Latest Updates

Situation update on coronavirus

Map application on corona cases

The COVID-19 epidemic: regional situation, recommendation s and restrictions

Statistics on deaths related to COVID-19

Situation update on coronavirus

Suomeksi / På svenska



Corona map ⊳

The corona map is updated daily at noon.

On this page

- The Coronavirus situation in Finland in brief
- Coronavirus variants
- Coronavirus vaccines
- Information by region
- Information about hospital care
- About intensive care
- Coronavirus-related deaths
- Hybrid Strategy indicators
- The current status of the epidemic in other countries
- Research

BACK TO MAIN PAGE

Back to Coronavirus COVID-19 – Latest updates main page

WHAT'S NEW

8 Jul 2021

Number of COVID-19 cases doubled largely due to fans returning from Euro 2020 matches

8 Jul 2021

EU COVID-19 test certificate and proof of recovery from Compilation of statistics for COVID-19 cases

Coronavirus infections in schools

Updated on Wed., July 7th at 16:00

The Coronavirus situation in Finland in brief

- Reported cases in total: **97,049** (+1,307*)
 - 222 cases were reported on Thursday, 1.7.
 - 216 cases were reported on Friday, 2.7.
 - 192 cases were reported on Saturday, 3.7.
 - 91 cases were reported on Sunday, 4.7.
 - 106 cases were reported on Monday, 5.7.
 - 222 cases were reported on Tuesday 6.7.
 - 258 cases were reported on Wednesday 7.7.
- Tested samples in total approx. **5,534,100** (+112,800*)
- · Cumulative number of reported deaths associated with the disease: 976 (+2*)
- Number of patients in specialised medical care wards: **30** (+2*)
- Number of patients in primary healthcare wards: **7** (+4*)
- Number of patients in intensive care: 7 (+0*)
- COVID-19 vaccination progress (in Finnish)

*The information was updated on Wednesday, July 7th and shows the change compared to Wednesday, June 30th. On the corona map, information about confirmed cases and tested specimens is updated every day. Case and sample volumes may be adjusted retrospectively as more information becomes available. The number of patients in hospital care is updated on the corona map on Mondays, Wednesdays and Fridays. The number of patients hospitalized for coronavirus disease is based on the information reported to THL by the hospital districts. The number of deaths associated with COVID-19 is based on information in the National Infectious Diseases Register. The information may be adjusted retrospectively.

- More information:
 - Regional restrictions and recommendations
 - Travel and the coronavirus pandemic
 - Compilation of statistics for COVID-19 cases
 - Statistics on deaths related to COVID-19

Coronavirus variants

It is typical for viruses to mutate. Mutated viruses can have different characteristics from an earlier virus strain. For

COVID-19 available in My Kanta Pages as of 14 July

1 Jul 2021

COVID-19 cases on the rise again in Finland — infections reported particularly among Euro 2020 football fans returning from Russia

1 Jul 2021

SARS-CoV-2 at wastewater treatment plants

28 Jun 2021

Harmonising statistics methods -THL will start reporting coronavirus death data only from the **National Infectious Diseases Register**

See all news on Coronavirus (>)



example, virus strains that have been noticeably modified can be classified as so-called variants of concern (variant of concern, VOC).

THL is actively following how the coronavirus mutates and is evaluating how the variants affect the coronavirus epidemic. Many different variants of coronavirus are currently circulating around the world. The spread of the new viral variants can be prevented in the same way that the contagion of the previous variant of the coronavirus.

Total of **9,579** cases caused by the coronavirus variants have been identified in Finland:

Alfa-variant: 7,715Beta-variant: 1,424Gamma-variant: 5Delta-variant: 435

The numbers of variant strains are based on the data reported to the National Infectious Diseases Register. The information was updated on Wednesday, July 7th.

In addition to the abovementioned VOC viral variants, other viral strains also exist in Finland and other parts of the world, in which the significance of the mutations they contain for the communicability of the virus or the protection offered by vaccines is not yet known. These are called sc variants of interest (VOI). THL is following but is not reporting VOI discoveries regularly. The World Health Organisation (WHO) and European Centre for Disease Prevention and Control (ECDC) are both maintaining listings of coronavirus variants of concern.

Read more on coronavirus variants and ther monitoring:

• Coronavirus variants (in Finnish)

Coronavirus vaccines

THL reports vaccination progress daily on its website:

• COVID-19 vaccination progress (in Finnish).

Data on vaccine doses administered is based on the THL vaccination registry. The vaccination registry information is updated daily at approximately 1 p.m. Vaccination information may be transferred to the vaccination register with a delay of a few days. The information is updated retrospectively.

Vaccination progress in Europe:

COVID-19 Vaccine Tracker (ECDC)

Number of received vaccine doses and

estimated number of future vaccine doses in Finland

Week	Number of received vaccine doses	Estimated number of future vaccine doses	Total number of vaccine doses
52/2020 - 26/2021	5,205,705		5,205,705
27/2021		252,000	5,457,705
28/2021		252,000	5,709,705
29/2021		252,000	5,961,705
30/2021		252,000	6,213,705

The table presents the total number of coronavirus vaccine doses received, estimated number of future vaccine doses and the total amount of vaccine doses in Finland. The table is updated once a week. Updated on July 7th 2021.

Information by region

Regional incidence has changed as follows during the last **14 days** (21st June –4th July) compared to the previous 14-day monitoring period (7th June –20th June):

- The incidence has increased in 16/21 regions compared to the previous 14 days.
- More than 100 new cases have been recorded in the hospital districts of Helsinki and Uusimaa,
 Southwest Finland, Pirkanmaa and Päijät-Häme.
- The incidence decreased or remained the same in 5/21 hospital districts.
- During the most recent 14-day monitoring period (21.6.–
 4.7.), new cases were diagnosed in all areas except North Ostrobothnia.

For more information on the regional epidemic situation by hospital district:

• Regional restrictions and recommendations

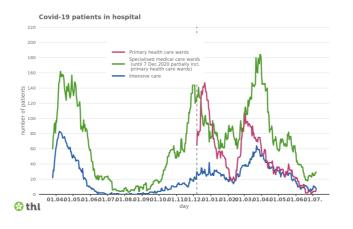
Information about hospital care

Hospital districts report the number of patients that have been hospitalised due to COVID-19 to THL.

People hospitalised due to coronavirus

Catchment area	In specialised medical wards	In primary healthcare wards	In intensive care wards	Hospitalised, total number
Helsinki University Hospital catchment area	16	1	6	23
Kuopio University Hospital catchment area	6	0	0	6
Oulu University Hospital catchment area	1	2	0	3
Tampere University Hospital catchment area	4	3	0	8
Turku University Hospital catchment area + Åland	3	1	0	4
Nationwide total	30	7	7	44

The table shows the number of patients that have been hospitalised due to COVID-19 by catchment area. The figures are based on information reported by the hospital districts. The patient situation is reported by catchment area to ensure patient privacy. Turku University Hospital catchment area also includes data for Åland. The table has been updated on July 7th. 21/21 hospital districts reported up to date information to THL.



The graph shows the number of people in specialised medical care wards (green), primary health care wards (red) and

intensive care (blue) in Finland. The figures are based on information reported by the hospital districts. The graph was updated on July 7th. 21/21 hospital districts reported up to date information to THL. As of week 50, comprehensive information on COVID-19 patients in primary health care wards has also been reported to THL.

About intensive care

A national office for the coordination of intensive care headed by the Kuopio University Hospital (KUS) maintains:

- The national situational picture on intensive care (in Finnish)
- Situation update on intensive care on 2/6/2021 (Office coordinating intensive care, pdf 715 kt) (in Finnish)

Coronavirus-related deaths

The corona map has information on deaths related to COVID-19 according to the date of death, and on the age distribution of the deceased.

• The Corona map

The National Infectious Diseases Register* has accumulated information on 976 fatalities:

- The median age of the deceased is 82.
- 54% of the deceased were men and 46% women.
- More detailed health information is available for 52% of the deceased persons. The majority of them (over 95%) had one or more chronic diseases.

*The information in the National Infectious Diseases Register may be adjusted retrospectively.

More information about statistics:

• Statistics on deaths related to COVID-19

Indicators on the effectiveness of Finland's hybrid strategy

The effectiveness of Finland's hybrid strategy in combating the coronavirus epidemic is monitored using epidemiological, medical, and functional indicators.

The monitoring report by the Situational Picture and Modelling Working Group appointed by the Ministry of Social Affairs and Health is published once a week on the THL website: Monitoring of the coronavirus (in Finnish).

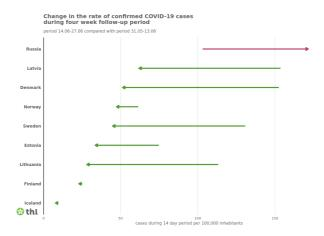
The current status of the epidemic in other countries

We update the section on the status of the epidemic in other countries once a week. The information has been updated on July 7th. For daily information on the global situation, please see the links below:

- Number of cases in different countries (WHO)
- Coronavirus disease (COVID-19) outbreak (WHO)
- Numbers of cases in European countries (WHO)
- A summary of cases diagnosed in Europe (ECDC)
- COVID-19 (ECDC)

The incidence of new cases has increased sharply in Africa. Moreover, in Europe and in the Eastern Mediterranean area, the incidence has increased compared to the last week. In EU and EEA regions, the incidence is highest currently in Cyprus, Portugal and Spain.

During the four-week-monitoring period the incidence of new cases have decreased or remained almost the same in Finland's neighbouring states, except in Russia where the number of incidents has increased compared to the previous 14 days.



The graph shows the incidence of diagnosed COVID-19 cases in the Nordic countries, Baltic states and Russia for the two previous 14-day monitoring periods. The direction and colour of the arrow indicate a decrease (Green) or an increase (Red) in incidence. If the incidence has remained the same, it is shown in the graph with a green arrowhead. The countries have been arranged according to incidence during the most recent monitoring period. The graph's cases have been listed according to their reporting date based on publicly available information the European Centre for Disease Prevention and Control (ECDC). Graph has been updated on July 7th.

See also

• THL Corona map

- More information on the corona map
- THL symptoms map
- More information on the Symptoms Map

Research

THL is researching the spread of the coronavirus epidemic in the population and regionally. For more information on studies, see below:

- Weekly report on the serological population study of the coronavirus epidemic
- Monitoring of coronavirus at wastewater treatment plants

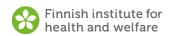
In this section

- The COVID-19 epidemic: regional situation, recommendations and restrictions
- Map application on corona cases
- Compilation of statistics for COVID-19 cases
- Statistics on deaths related to COVID-19
- Coronavirus infections in schools



THL.FI

- **▶ TOPICS**
- INFECTIOUS DISEASES AND VACCINATIONS
- WHAT'S NEW
- CORONAVIRUS COVID-19 LATEST UPDATES
- **▶ SITUATION UPDATE ON CORONAVIRUS**

















	WHAT'S NEW	TOPICS	SERVICES	RESEARCH AND	STATISTICS
	Press releases and news	Ageing	All services A-Z	DEVELOPMENT	Publication calendar
				Research at THL	
	Events	Alcohol, tobacco and	Information services	Research and projects	Statistics by topic
	For media	addictions	and library	Research and projects	Data and services
		Chronic diseases	Registry and archives	Programmes	
	News application			THL Biobank	Statistical databases
	Social media	Environmental health	Special government	THE BIODAIK	Information on
	Functioning	services in social	Research news	statistics	
		3	welfare and health care		

Gender equality Health and welfare			Information for researchers
Infectious diseases and vaccinations Information management in social welfare and healthcare Lifestyles and nutrition	PUBLICATIONS Peer-reviewed scientific articles (A1) Peer-reviewed review articles in scientific journals (A2) Non-refereed scientific articles (B) Scientific books (monographs) (C)	Organisation Personnel Strategy Funding Cooperation Data protection	QUESTIONNARIES
	Publications intended for professional communities (D) Publications intended for the general public	Career opportunities Contact us	

About cookies



Cookies help us to develop our website and to improve its content and availability. Some cookies are necessary to ensure that the website functions properly. You can accept all cookies or just the necessary cookies. To change settings, click Cookie Settings. You can access the settings later from the Cookie practices page of the thl.fi website.

ACCEPT ONLY NECESSARY COOKIES

ACCEPT ALL COOKIES

Cookie settings