

CONTACT / FOR MEDIA

Q Search...



What's new

Diseases and disease

Vaccines A to Z

Information about vaccinations

Surveillance and registers

Services and contact information



- CORONAVIRUS COVID-19 LATEST UPDATES
- SITUATION UPDATE ON CORONAVIRUS

**INFECTIOUS DISEASES AND VACCINATIONS** 

What's new

Coronavirus COVID-19 – Latest Updates

**Situation update** on coronavirus

Map application on corona cases

The COVID-19 epidemic: regional situation, recommendation s and restrictions

Statistics on deaths related to COVID-19

# Situation update on coronavirus

Suomeksi / På svenska



Corona map >

The corona map is updated daily at noon.

# On this page

- The coronavirus situation in Finland in brief
- Coronavirus variants
- Coronavirus vaccines
- Information by region
- Information about hospital care
- About intensive care
- Coronavirus-related deaths
- Hybrid Strategy indicators
- The current status of the epidemic in other countries
- Research

#### **BACK TO MAIN PAGE**

**Back to Coronavirus** COVID-19 – Latest updates main page

#### **WHAT'S NEW**

29 Jul 2021

Number of COVID-19 cases increases throughout July and almost throughout **Finland** 

26 Jul 2021

More than half of young people have received their first

Compilation of statistics for COVID-19 cases

Coronavirus infections in schools

Updated on Wednesday, 4th of August at 14:20

# The coronavirus situation in Finland in brief

- Reported cases in total: 109,230 (+4,735)
  - 765 cases were reported on Thursday, 29.7.
  - 748 cases were reported on Friday, 30.7.
  - 794 cases were reported on Saturday, 31.7.
  - 519 cases were reported on Sunday, 1.8.
  - 345 cases were reported on Monday, 2.8.
  - 692 cases were reported on Tuesday 3.8.
  - 872 cases were reported on Wednesday 4.8.
- Tested samples in total approx. **5,967,000** (+119,200)
- Cumulative number of deaths associated with the disease: 984 (+2\*)
- Number of patients in specialised medical care wards: 69 (+21\*)
- Number of patients in primary healthcare wards: 11 (+8\*)
- Number of patients in intensive care: **15** (+9\*)
- COVID-19 vaccination progress (in Finnish)

\*The information was updated on Wednesday, 4th
August and shows the change compared to Wednesday,
28th July. On the corona map, information about
confirmed cases and tested specimens is updated every
day. Case and sample volumes may be adjusted
retrospectively as more information becomes available.
The number of patients in hospital care is updated on
the corona map on Mondays, Wednesdays and
Fridays. The number of patients hospitalised for
coronavirus disease is based on information reported to
THL by the hospital districts. The number of deaths
associated with COVID-19 is based on information in the
National Infectious Diseases Register. The
information may be adjusted retrospectively.

- More information:
  - Regional restrictions and recommendations
  - Travel and the coronavirus pandemic
  - Compilation of statistics for COVID-19 cases
  - Statistics on deaths related to COVID-19

#### Coronavirus variants

It is typical for viruses to mutate. Mutated viruses can have

dose of the corona vaccine, but it is still important for them to get vaccinated

15 Jul 2021

Many new COVID-19 cases reported among young adults visiting bars, restaurants and social events — burden on hospitals remains moderate

14 Jul 2021

All three types of EU Digital COVID Certificate now available in My Kanta Pages

8 Jul 2021

Number of COVID-19 cases doubled largely due to fans returning from Euro 2020 matches

See all news on Coronavirus

different characteristics from an earlier virus strain. For example, virus strains that have been noticeably modified can be classified as so-called variants of concern (variant of concern, VOC).

THL is actively following how the coronavirus mutates and is evaluating how the variants affect the coronavirus epidemic. Many different variants of coronavirus are currently circulating around the world. The spread of the new viral variants can be prevented in the same way that the contagion of the previous variant of the coronavirus.

A total of **11,588** cases caused by the coronavirus variants have been identified in Finland:

Alfa-variant: 7,947Beta-variant: 1,444Gamma-variant: 7Delta-variant: 2,190

The numbers of variant strains are based on the data reported to the National Infectious Diseases Register. The information was updated on Wednesday, 4th August.

In addition to the abovementioned VOC viral variants, other viral strains also exist in Finland and other parts of the world, in which the significance of the mutations they contain for the communicability of the virus or the protection offered by vaccines is not yet known. These are called variants of interest (VOI). THL is following but is not reporting VOI discoveries regularly. The World Health Organisation (WHO) and European Centre for Disease Prevention and Control (ECDC) are both maintaining listings of coronavirus variants of concern.

Read more on coronavirus variants and their monitoring:

• Coronavirus variants (in Finnish)

#### Coronavirus vaccines

THL reports vaccination progress daily on its website:

• COVID-19 vaccination progress (in Finnish).

Data on vaccine doses administered is based on the THL vaccination registry. The vaccination registry information is updated daily at approximately 1 p.m. Vaccination information may be transferred to the vaccination register with a delay of a few days. The information is updated retrospectively.

Vaccination progress in Europe:

• COVID-19 Vaccine Tracker (ECDC)

# Number of received vaccine doses and estimated number of future vaccine doses in Finland

Week	Number of received vaccine doses	Estimated number of future vaccine doses	Total number of vaccine doses
52/2020 - 30/2021	6,217,425		6,217,425
31/2021		260,000	6,477,425
32/2021		310,000	6,787,425
33/2021		310,000	7,097,425
34/2021		310,000	7,407,425

The table presents the total number of coronavirus vaccine doses received, estimated number of future vaccine doses and the total amount of vaccine doses in Finland. The table is updated once a week. Updated on 4th August 2021.

# Information by region

Regional incidence has changed as follows during the last **14 days** (19th July–1st August) compared to the previous 14-day monitoring period (5th July – 18th July):

- The incidence has increased in 20/21 regions compared to the previous 14 days.
- More than 100 new cases have been recorded in the hospital districts of Helsinki and Uusimaa, Southwest Finland, Pirkanmaa, Päijät-Häme, Central Finland, Pohjois-Savo, South Karelia, Kymenlaakso, North Karelia, North Ostrobothnia, Satakunta and Kanta-Häme.
- The incidence decreased or remained the same in 1/21 hospital districts.
- During the most recent 14-day monitoring period (19th July – 1st August), new cases were diagnosed in all areas.

For more information on the regional epidemic situation by hospital district:

• Regional restrictions and recommendations

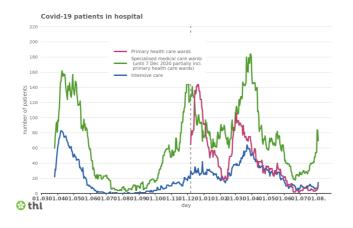
# Information about hospital care

Hospital districts report the number of patients that have been hospitalised due to COVID-19 to THL.

# People hospitalised due to coronavirus

Catchment area	In specialised medical wards	In primary healthcare wards	In intensive care wards	Hospitalised, total number
Helsinki University Hospital catchment area	38	1	3	42
Kuopio University Hospital catchment area	6	1	4	11
Oulu University Hospital catchment area	2	3	3	8
Tampere University Hospital catchment area	11	0	4	15
Turku University Hospital catchment area + Åland	12	6	1	19
Nationwide total	69	11	15	95

The table shows the number of patients that have been hospitalised due to COVID-19 by catchment area. The figures are based on information reported by the hospital districts. The patient situation is reported by catchment area to ensure patient privacy. Turku University Hospital catchment area also includes data for Åland. The table has been updated on 4th August. 20/21 hospital districts reported up to date information to THL.



The graph shows the number of people in specialised medical care wards (green), primary health care wards (red) and intensive care (blue) in Finland. The figures are based on information reported by the hospital districts. The graph was updated on 4th August. 20/21 hospital districts reported up to date information to THL. As of week 50/2020, comprehensive information on COVID-19 patients in primary health care wards has also been reported to THL.

#### About intensive care

A national office for the coordination of intensive care headed by the Kuopio University Hospital (KUS) maintains:

The national situational picture on intensive care (in Finnish)

## Coronavirus-related deaths

The corona map has information on deaths related to COVID-19 according to the date of death, and on the age distribution of the deceased.

• The Corona map

The National Infectious Diseases Register\* has accumulated information on 984 fatalities:

- The median age of the deceased is 82.
- 54% of the deceased were men and 46% women.
- More detailed health information is available for 52% of the deceased persons. The majority of them (over 95%) had one or more chronic diseases.

\*The information in the National Infectious Diseases Register may be adjusted retrospectively.

More information about statistics:

• Statistics on deaths related to COVID-19

Indicators on the effectiveness of

# Finland's hybrid strategy

The effectiveness of Finland's hybrid strategy in combating the coronavirus epidemic is monitored using epidemiological, medical, and functional indicators.

The monitoring report by the Situational Picture and Modelling Working Group appointed by the Ministry of Social Affairs and Health is published once a week on the THL website: Monitoring of the coronavirus (in Finnish).

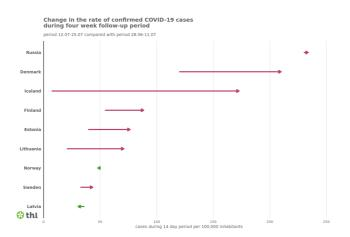
# The current status of the epidemic in other countries

The information on the status of the epidemic in other countries has been updated on 4th August. For daily information on the global situation, please see the links below:

- Number of cases in different countries (WHO)
- Coronavirus disease (COVID-19) outbreak (WHO)
- Numbers of cases in European countries (WHO)
- A summary of cases diagnosed in Europe (ECDC)
- COVID-19 (ECDC)

Globally, the incidence of new cases has increased especially in the eastern Mediterranean area and Western Pacific area. In Europe the incidence of new cases has increased as well; the incidence has been the highest in Cyprus, the Netherlands and Spain.

During the four-week-monitoring period the incidence of new cases has increased especially in Iceland and Denmark. At the same time the incidence of new cases has decreased or remained the same in Norway and Latvia.



The graph shows the incidence of diagnosed COVID-19 cases in the Nordic countries, Baltic states and Russia for the two previous 14-day monitoring periods. The direction and colour of the arrow indicate a decrease (Green) or an increase (Red) in incidence. If the incidence has remained the same, it is

shown in the graph with a green arrowhead. The countries have been arranged according to incidence during the most recent monitoring period. The graph's cases have been listed according to their reporting date based on publicly available information the European Centre for Disease Prevention and Control (ECDC). Graph has been updated on 4th August.

#### See also

- THL Corona map
- More information on the corona map
- THL symptoms map
- More information on the Symptoms Map

## Research

THL is researching the spread of the coronavirus epidemic in the population and regionally. For more information on studies, see below:

- Weekly report on the serological population study of the coronavirus epidemic
- Monitoring of coronavirus at wastewater treatment plants (in Finnish)

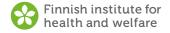
## In this section

- The COVID-19 epidemic: regional situation, recommendations and restrictions
- Map application on corona cases
- Compilation of statistics for COVID-19 cases
- Statistics on deaths related to COVID-19
- Coronavirus infections in schools



#### THL.FI

- TOPICS
- **INFECTIOUS DISEASES AND VACCINATIONS**
- WHAT'S NEW
- > CORONAVIRUS COVID-19 LATEST UPDATES
- **SITUATION UPDATE ON CORONAVIRUS**

















WHAT'S NEW	TOPICS	SERVICES	RESEARCH AND	STATISTICS
Press releases and news				Publication calendar
Events	Alcohol, tobacco and addictions	Information services and library	Research at THL  Research and projects	Statistics by topic
For media  News application  Social media	Chronic diseases Environmental health	Registry and archives Programmes	THL Biobank	Data and services Statistical databases Information on
	Functioning	welfare and health care	Research news	statistics
	Gender equality			Information for
	Health and welfare inequalities			researchers
	mequanties	PUBLICATIONS	ABOUT US	QUESTIONNARIES
	Infectious diseases and vaccinations	Peer-reviewed scientific articles (A1)	What is THL?	
			Organisation	
	Information management in social welfare and healthcare	Peer-reviewed review articles in scientific	Personnel	
	wellare and nealincare	journals (A2)	Strategy	
	Lifestyles and nutrition	Non-refereed scientific	Funding	
	Show more	articles (B)	Cooperation	
		Scientific books (monographs) (C)	Data protection	
		Publications intended for professional communities (D)	Career opportunities	
			Contact us	
		Publications intended for the general public		

# About cookies

Cookies help us to develop our website and to improve its content and availability. Some cookies are necessary to ensure that the website functions properly. You can accept all cookies or just the necessary cookies. To change settings, click Cookie Settings. You can access the settings later from the Cookie practices page of the thl.fi website.

ACCEPT ONLY NECESSARY COOKIES

ACCEPT ALL COOKIES

**Cookie settings** 

