

CONTACT / FOR MEDIA

WHAT'S NEW ▼ TOPICS ▼ SERVICES ▼ RESEARCH AND DEVELOPMENT ▼ STATISTICS AND DATA ▼

PUBLICATIONS ▼

ABOUT US ▼

**INFECTIOUS DISEASES** AND **VACCINATIONS** 

What's new

Diseases and disease

Vaccines A to Z

Information about vaccinations

Surveillance and registers

Services and contact information



- CORONAVIRUS COVID-19 LATEST UPDATES
- SITUATION UPDATE ON CORONAVIRUS

**INFECTIOUS DISEASES AND VACCINATIONS** 

What's new

Coronavirus COVID-19 – Latest Updates

**Situation update** on coronavirus

Map application on corona cases

The COVID-19 epidemic: regional situation, recommendation s and restrictions

Statistics on deaths related to COVID-19

# Situation update on coronavirus

Suomeksi / På svenska



Corona map >

The corona map is updated daily at noon.

## On this page

- The coronavirus situation in Finland in brief
- Coronavirus variants
- Coronavirus vaccines
- Information by region
- Information about hospital care
- About intensive care
- Coronavirus-related deaths
- Hybrid Strategy indicators
- The current status of the epidemic in other countries
- Research

#### **BACK TO MAIN PAGE**

**Back to Coronavirus** COVID-19 – Latest updates main page

#### **WHAT'S NEW**

15 Sep 2021

THL recommends that all who travel abroad should get full vaccine protection against coronavirus before travel

9 Sep 2021

If an adult returning

Compilation of statistics for COVID-19 cases

Coronavirus infections in schools

Updated on Wednesday, 15th of September at 14:30

# The coronavirus situation in Finland in brief

- Reported cases in total: 134,827 (+3,141\*)
  - 486 cases were reported on Thursday, 9.9.
  - 490 cases were reported on Friday, 10.9.
  - 0 cases were reported on Saturday, 11.9.\*\*
  - 976 cases were reported on Sunday, 12.9.\*\*
  - 213 cases were reported on Monday, 13.9.
  - 454 cases were reported on Tuesday 14.9.
  - 522 cases were reported on Wednesday 15.9.
- Tested samples in total approx.6,886,900 (+116,600\*)
- Cumulative number of deaths associated with the disease: 1,051 (+12)
- Number of patients in specialised medical care wards: 50 (-1\*)
- Number of patients in primary healthcare wards: 16 (-9\*)
- Number of patients in intensive care: 29 (+7\*)
- COVID-19 vaccination progress (in Finnish)

\*The information was updated on Wednesday,
15th September and shows the change compared to
Wednesday, 8th September. On the corona map, information
about confirmed cases and tested specimens is updated
every day. Case and sample volumes may be adjusted
retrospectively as more information becomes available. The
number of patients in hospital care is updated on the corona
map on Mondays, Wednesdays and Fridays. The number of
patients hospitalised for coronavirus disease is based on
information reported to THL by the hospital districts. The
number of deaths associated with COVID-19 is based on
information in the National Infectious Diseases Register. The
information may be adjusted retrospectively.

\*\*Due to technical reasons, the cases on Saturday 11th September were left unreported. These have been included in the number of cases on Sunday 12th September.

- More information:
  - Regional restrictions and recommendations
  - Travel and the coronavirus pandemic
  - Compilation of statistics for COVID-19 cases
  - Statistics on deaths related to COVID-19

to Finland does not need to take a coronavirus test, the accompanying children do not need to avoid contact either

8 Sep 2021

Finland preparing to issue EU COVID-19 vaccination certificates to people vaccinated in other countries

2 Sep 2021

Decline in COVID-19 cases slowing down — need for hospital care remains unchanged

31 Aug 2021

More than 80 percent of the age groups to be vaccinated have received the first dose – variation in the vaccination rate of young adults

See all news on Coronavirus

#### Coronavirus variants

It is typical for viruses to mutate. Mutated viruses can have different characteristics from an earlier virus strain. For example, virus strains that have been noticeably modified can be classified as so-called variants of concern (VOC).

THL is actively following how the coronavirus mutates and is evaluating how the variants affect the coronavirus epidemic. Many different variants of coronavirus are currently circulating around the world. Of these variants, Alfa-, Beta-, Gamma- and Delta-variants are classified as VOC. The spread of the new viral variants can be prevented in the same way that the contagion of the previous variant of the coronavirus.

A sample of all COVID-19 cases identified in Finland is selected for sequencing each week in order to assess the situation in different parts of Finland. About 20 percent of all positive samples are sequenced. In recent weeks, the Deltavariant was found from more than 90 percent of the samples sequenced.

In addition to the abovementioned VOC viral variants, other viral strains also exist in Finland and other parts of the world, in which the significance of the mutations they contain for the communicability of the virus or the protection offered by vaccines is not yet known. These are called variants of interest (VOI). THL is following but is not reporting VOI discoveries regularly. The World Health Organisation (WHO) and European Centre for Disease Prevention and Control (ECDC) are both maintaining listings of coronavirus variants of concern.

Read more on coronavirus variants and their monitoring:

• Coronavirus variants (in Finnish)

#### Coronavirus vaccines

THL reports vaccination progress daily on its website:

• COVID-19 vaccination progress (in Finnish).

Data on vaccine doses administered is based on the THL vaccination registry. The vaccination registry information is updated daily at approximately 1 p.m. Vaccination information may be transferred to the vaccination register with a delay of a few days. The information is updated retrospectively.

Vaccination progress in Europe:

• COVID-19 Vaccine Tracker (ECDC)

Number of received vaccine doses and estimated number of future vaccine doses in Finland

Week	Number of received vaccine doses	Estimated number of future vaccine doses	Total number of vaccine doses
52/2020 - 36/2021	8,247,135		8,247,135
37/2021		126,00	8,373,135
38/2021		127,000	8,500,135
39/2021		315,000	8,815,135
40/2021		120,000	8,935,135

The table presents the total number of coronavirus vaccine doses received, estimated number of future vaccine doses and the total amount of vaccine doses in Finland. The table is updated once a week. Updated on 15th September 2021.

## Information by region

Regional incidence has changed as follows during the last **14 days** (30th August–12th September) compared to the previous 14-day monitoring period (16th August – 29th August):

- The incidence has increased in 7/21 regions compared to the previous 14 days.
- More than 100 new cases have been recorded in the hospital districts of Helsinki and Uusimaa, Southwest Finland, Pirkanmaa, North Ostrobothnia and Vaasa.
- The incidence decreased or remained the same in 14/21 hospital districts.
- During the most recent 14-day monitoring period (30th August – 12th September), new cases were diagnosed in all areas.

For more information on the regional epidemic situation by hospital district:

• Regional restrictions and recommendations

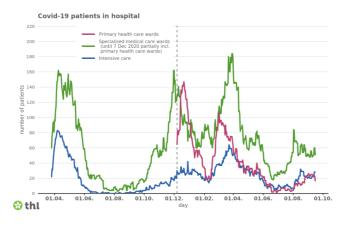
## Information about hospital care

Hospital districts report the number of patients that have been hospitalised due to COVID-19 to THL.

People hospitalised due to coronavirus

Catchment area	In specialised medical wards	In primary healthcare wards	In intensive care wards	Hospitalised, total number
Helsinki University Hospital catchment area	27	9	10	46
Kuopio University Hospital catchment area	3	4	5	12
Oulu University Hospital catchment area	4	0	4	8
Tampere University Hospital catchment area	7	2	6	15
Turku University Hospital catchment area + Åland	9	1	4	24
Nationwide total	50	16	29	95

The table shows the number of patients that have been hospitalised due to COVID-19 by catchment area. The figures are based on information reported by the hospital districts. The patient situation is reported by catchment area to ensure patient privacy. Turku University Hospital catchment area also includes data for Åland. The table has been updated on 15th September and 19/21 hospital districts reported up to date information to THL.



The graph shows the number of people in specialised medical care wards (green), primary health care wards (red) and

intensive care (blue) in Finland. The figures are based on information reported by the hospital districts. The graph was updated on 15th September. 19/21 hospital districts reported up to date information to THL. As of week 50/2020, comprehensive information on COVID-19 patients in primary health care wards has also been reported to THL.

### About intensive care

A national office for the coordination of intensive care headed by the Kuopio University Hospital (KUS) maintains:

The national situational picture on intensive care (in Finnish)

### Coronavirus-related deaths

The corona map has information on deaths related to COVID-19 according to the date of death, and on the age distribution of the deceased.

• The Corona map

The National Infectious Diseases Register\* has accumulated information on 1,051 fatalities:

- The median age of the deceased is 82.
- 54% of the deceased were men and 46% women.
- More detailed health information is available for 52% of the deceased persons. The majority of them (over 95%) had one or more chronic diseases.

\*The information in the National Infectious Diseases Register may be adjusted retrospectively.

More information about statistics:

• Statistics on deaths related to COVID-19

# Indicators on the effectiveness of Finland's hybrid strategy

The effectiveness of Finland's hybrid strategy in combating the coronavirus epidemic is monitored using epidemiological, medical, and functional indicators.

The monitoring report by the Situational Picture and Modelling Working Group appointed by the Ministry of Social Affairs and Health is published once a week on the THL website: Monitoring of the coronavirus (in Finnish).

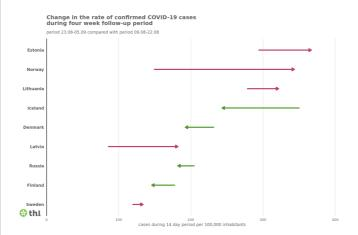
# The current status of the epidemic in other countries

The information on the status of the epidemic in other countries has been updated on 15th September. For daily information on the global situation, please see the links below:

- Number of cases in different countries (WHO)
- Coronavirus disease (COVID-19) outbreak (WHO)
- Numbers of cases in European countries (WHO)
- A summary of cases diagnosed in Europe (ECDC)
- COVID-19 (ECDC)

Globally, the incidence of new cases has remained approximately at the same compared to the previous week. The incidence of new cases has still increased in the Americas in recent weeks. In Europe the incidence of new cases has remained the same compared to the previous week. In the EEA/EU countries the incidence has been the highest in Ireland, Cyprus, Greece and Estonia.

During the four-week-monitoring period the incidence of new cases has increased in Estonia, Norway Lithuania, Latvia and Sweden.



The graph shows the incidence of diagnosed COVID-19 cases in the Nordic countries, Baltic states and Russia for the two previous 14-day monitoring periods. The direction and colour of the arrow indicate a decrease (Green) or an increase (Red) in incidence. If the incidence has remained the same, it is shown in the graph with a green arrowhead. The countries have been arranged according to incidence during the most recent monitoring period. The graph's cases have been listed according to their reporting date based on publicly available information the European Centre for Disease Prevention and Control (ECDC). Graph has been updated on 15th September.

#### See also

- THL Corona map
- More information on the corona map
- THL symptoms map
- More information on the Symptoms Map

### Research

THL is researching the spread of the coronavirus epidemic in the population and regionally. For more information on studies, see below:

- Weekly report on the serological population study of the coronavirus epidemic
- Monitoring of coronavirus at wastewater treatment plants (in Finnish)


## In this section

- The COVID-19 epidemic: regional situation, recommendations and restrictions
- Map application on corona cases
- Compilation of statistics for COVID-19 cases
- Statistics on deaths related to COVID-19
- Coronavirus infections in schools



#### THL.FI

- **▶ TOPICS**
- **▶ INFECTIOUS DISEASES AND VACCINATIONS**
- WHAT'S NEW
- CORONAVIRUS COVID-19 LATEST UPDATES
- **SITUATION UPDATE ON CORONAVIRUS**

















WHAT'S NEW Press releases and news Events For media News application Social media	TOPICS Ageing Alcohol, tobacco and addictions Chronic diseases Environmental health Functioning Gender equality Health and welfare inequalities Infectious diseases and vaccinations	SERVICES All services A-Z Information services and library Registry and archives Special government services in social welfare and health care	RESEARCH AND DEVELOPMENT Research at THL Research and projects Programmes THL Biobank Research news Research ethics	STATISTICS AND DATA Statistics by topic Data and services Publication calendar Statistical databases Information on statistics  PUBLICATIONS Annual lists of publications Online handbooks
-----------------------------------------------------------------------------------	--------------------------------------------------------------------------------------------------------------------------------------------------------------------------------------	------------------------------------------------------------------------------------------------------------------------------------------------	---------------------------------------------------------------------------------------------------------------------	--------------------------------------------------------------------------------------------------------------------------------------------------------------------------------------------

Information management in social welfare and healthcare Lifestyles and nutrition  Personnel Show more  Strategy Funding Cooperation Data protection	
-----------------------------------------------------------------------------------------------------------------------------------------------------	--

## About cookies



Cookies help us to develop our website and to improve its content and availability. Some cookies are necessary to ensure that the website functions properly. You can accept all cookies or just the necessary cookies. To change settings, click Cookie Settings. You can access the settings later from the Cookie practices page of the thl.fi website.

ACCEPT ONLY NECESSARY COOKIES

ACCEPT ALL COOKIES

**Cookie settings**