					SUOMEKSI	PÅ SVENSKA	IN ENGL
Finnish institute for health and welfare			CONTACT / FOR MEDIA		Search		Q
WHAT'S NEW 🔻	TOPICS 🔻	SERVICES 🔻	RESEARCH AND	DEVELOPMENT 🔻	STATISTIC	CS AND DATA 🔻	
		PUBLICATIONS	▼ ABOUT US	•			
						DISE AND	CTIOU ASES CINAT
	What	's new Disea contr	ses and disease ol		es A to Z		
				Inform	ation about v	vaccinations	
	Surve	illance and regis	ters Services	and contact infor	mation		
WHAT'S NEW CORONAVIRUS CON SITUATION UPDAT		UPDATES					
CORONAVIRUS COV	VID-19 - LATEST E ON CORONAVI	UPDATES	update	on coro	navirı	IS	
CORONAVIRUS CON SITUATION UPDAT INFECTIOUS DISEASES AND VACCINATIONS What's new	VID-19 - LATEST E ON CORONAVI	TUPDATES IRUS TUATION eksi / På svenska	-	ON COTO		ВАСК ТО МА	IN
CORONAVIRUS CON SITUATION UPDAT	VID-19 - LATEST E ON CORONAVI Suomo	UPDATES IRUS tuation eksi / På svenska See trans numbers	smission by region	Corona map		BACK TO MA PAGE	
CORONAVIRUS CON SITUATION UPDAT INFECTIOUS DISEASES AND VACCINATIONS What's new Coronavirus COV 19 – Latest Updar	VID-19 - LATEST E ON CORONAVI Suoma ID- tes The c	UPDATES IRUS tuation eksi / På svenska See trans numbers	-	Corona map		ВАСК ТО МА	navirus
CORONAVIRUS CON SITUATION UPDAT INFECTIOUS DISEASES AND VACCINATIONS What's new Coronavirus COV	VID-19 - LATEST E ON CORONAVI Suome 'ID- tes The c The v	UPDATES IRUS tuation eksi / På svenska See trans numbers corona map is upo vebsite detailing	Smission by region dated daily at not the situation upc	Corona map on. late on coronaviru	15	BACK TO MA PAGE Back to Coro	navirus atest
CORONAVIRUS CON SITUATION UPDAT INFECTIOUS DISEASES AND VACCINATIONS What's new Coronavirus COV 19 – Latest Updat	VID-19 - LATEST E ON CORONAVI Suoma ID- tes The c The v publi	UPDATES IRUS Etuation eksi / På svenska Image: See transform Image: See transform <td>dated daily at not the situation upc</td> <td>Corona map on. late on coronaviru ealth and Welfare</td> <td>15</td> <td>BACK TO MA PAGE Back to Coro COVID-19 – L</td> <td>navirus atest</td>	dated daily at not the situation upc	Corona map on. late on coronaviru ealth and Welfare	15	BACK TO MA PAGE Back to Coro COVID-19 – L	navirus atest
CORONAVIRUS CON SITUATION UPDAT INFECTIOUS DISEASES AND VACCINATIONS What's new Coronavirus COV 19 – Latest Updat Situation updat on coronavirus Map application	VID-19 - LATEST E ON CORONAVI Suome UD- tes The c The v publi once	TUPDATES IRUS TUATION eksi / På svenska	dated daily at not the situation upd ish Institute for H ge as the Govern	Corona map on. late on coronaviru ealth and Welfare ment has adopted	15	BACK TO MA PAGE Back to Coro COVID-19 – L	navirus atest
CORONAVIRUS CON SITUATION UPDAT INFECTIOUS DISEASES AND VACCINATIONS What's new Coronavirus COV 19 – Latest Updat Situation updat on coronavirus	VID-19 - LATEST E ON CORONAVI Suome UD- tes The c The v publi once	TUPDATES IRUS TUATION eksi / På svenska	dated daily at not the situation upc	Corona map on. late on coronaviru ealth and Welfare ment has adopted	15	BACK TO MA PAGE Back to Coro COVID-19 – L	navirus atest 1 page
CORONAVIRUS CON SITUATION UPDAT INFECTIOUS DISEASES AND VACCINATIONS What's new Coronavirus COV 19 – Latest Updat Situation updat on coronavirus Map application on corona cases	VID-19 - LATEST E ON CORONAVI Suomo 'ID- tes The c The v publi once revise	UPDATES IRUS EUATION eksi / På svenska See trans See trans corona map is upo vebsite detailing shed by the Finni a week will changed hybrid strateg	dated daily at not the situation upd ish Institute for H ge as the Govern	Corona map on. late on coronaviru ealth and Welfare ment has adopted r 2021.	15	BACK TO MA PAGE Back to Coro COVID-19 – L updates main WHAT'S NEW	navirus atest 1 page
CORONAVIRUS CON SITUATION UPDAT INFECTIOUS DISEASES AND VACCINATIONS What's new Coronavirus COV 19 – Latest Updat on coronavirus Map application on corona cases The COVID-19 epidemic: regional situation,	VID-19 - LATEST E ON CORONAVI Suoma ID- tes The c The v publi once revise • C • A	TUPDATES IRUS TUATION eksi / På svenska See trans numbers torona map is upo vebsite detailing shed by the Finni a week will chan ed hybrid strateg Sovernment adop Action plan for im nitigate the COVI	dated daily at not the situation upd ish Institute for H ge as the Governi y on 6 September ots revised hybric plementing the H D-19 epidemic 20	Corona map on. late on coronaviru ealth and Welfare ment has adopted r 2021. d strategy hybrid strategy to 021-22	▶ Is I the	BACK TO MA PAGE Back to Coro COVID-19 – L updates main WHAT'S NEW 28 Sep 2021 Finland now sufficient coronavirus N	navirus atest n page V has vaccines
CORONAVIRUS CON SITUATION UPDAT INFECTIOUS DISEASES AND VACCINATIONS What's new Coronavirus COV 19 – Latest Updat on coronavirus Map application on corona cases The COVID-19 epidemic: regional	VID-19 - LATEST E ON CORONAVI Suomo ID- tes The c The v publi once revise • C • A r	UPDATES IRUS EUATION eksi / På svenska See trans numbers corona map is upo vebsite detailing shed by the Finni a week will chan ed hybrid strateg Government adop Action plan for im nitigate the COVI updated situation	dated daily at not the situation upo ish Institute for H ge as the Governity on 6 September ots revised hybric plementing the H D-19 epidemic 20	Corona map on. late on coronaviru ealth and Welfare ment has adopted r 2021. d strategy nybrid strategy to	▶ Is I the reek	BACK TO MA PAGE Back to Coro COVID-19 – L updates main WHAT'S NEW 28 Sep 2021 Finland now sufficient	navirus atest n page V has vaccines
CORONAVIRUS CON SITUATION UPDAT INFECTIOUS DISEASES AND VACCINATIONS What's new Coronavirus COV 19 – Latest Updat Situation updat on coronavirus Map application on corona cases The COVID-19 epidemic: regional situation, recommendation	VID-19 - LATEST E ON CORONAVI Suome UD- tes The c The v publi once revise • C • A r n • The u on th Instit	UPDATES IRUS EUATION eksi / På svenska Corona map is upo vebsite detailing shed by the Finni a week will chan ed hybrid strateg Government adop Action plan for im nitigate the COVI updated situation e same website a ute for Health an	dated daily at not the situation upo ish Institute for H ge as the Govern y on 6 Septembe ots revised hybric plementing the H D-19 epidemic 20 update will be p as before also in t	Corona map on. late on coronaviru ealth and Welfare ment has adopted r 2021. d strategy hybrid strategy to 021-22 ublished once a w he future. The Fin ovide more detaile	▶ Is I the veek nish	BACK TO MA PAGE Back to Coro COVID-19 – L updates main WHAT'S NEW 28 Sep 2021 Finland now sufficient coronavirus of for all who w	navirus atest n page V has vaccines

offer third vaccine

COVID-19

Compilation of statistics for COVID-19 cases

Coronavirus infections in schools

On this page

- The coronavirus situation in Finland in brief
- Coronavirus variants
- Coronavirus vaccines
- Information by region
- Information about hospital care
- About intensive care
- Coronavirus-related deaths
- Hybrid Strategy indicators
- The current status of the epidemic in other countries
- Research

Updated on Wednesday, 22nd of September at 15:50

The coronavirus situation in Finland in brief

- Reported cases in total: **137,594** (+2,767*)
 - 487 cases were reported on Thursday, 16.9.
 - 501 cases were reported on Friday, 17.9.
 - 391 cases were reported on Saturday, 18.9.
 - 51 cases were reported on Sunday, 19.9.**
 - 0 cases were reported on Monday, 20.9.**
 - 860 cases were reported on Tuesday 21.9.**
 - 477 cases were reported on Wednesday 22.9.
- Tested samples in total approx. 6,997,500 (+110,600*)
- Cumulative number of deaths associated with the disease: **1,062** (+11)
- Number of patients in specialised medical care wards: 70 (+20*)
- Number of patients in primary healthcare wards: 18 (+2*)
- Number of patients in intensive care: 20 (-9*)
- COVID-19 vaccination progress (in Finnish)

*The information was updated on Wednesday, 22nd September and shows the change compared to Wednesday, 15th September. On the corona map, information about confirmed cases and tested specimens is updated every day. Case and sample volumes may be adjusted retrospectively as more information becomes available. The number of patients in hospital care is updated on the corona map on Mondays, Wednesdays and Fridays. The number of patients hospitalised for coronavirus disease is based on information reported to THL by the hospital districts. The number of deaths associated with doses to people with severe immune deficiency

23 Sep 2021

Two thirds of people aged 12 or over have received a second coronavirus vaccine dose in Finland

15 Sep 2021

THL recommends that all who travel abroad should get full vaccine protection against coronavirus before travel

9 Sep 2021

If an adult returning to Finland does not need to take a coronavirus test, the accompanying children do not need to avoid contact either

See all news on Coronavirus COVID-19 is based on information in the National Infectious Diseases Register. The information may be adjusted retrospectively.

** Due to technical reasons, there have been deficiencies in the number of cases from September 19 to September 20. Unreported cases were included in the number of infections on Tuesday 21 September.

- More information:
 - Regional restrictions and recommendations
 - Travel and the coronavirus pandemic
 - Compilation of statistics for COVID-19 cases
 - Statistics on deaths related to COVID-19

Coronavirus variants

It is typical for viruses to mutate. Mutated viruses can have different characteristics from an earlier virus strain. For example, virus strains that have been noticeably modified can be classified as so-called variants of concern (VOC).

THL is actively following how the coronavirus mutates and is evaluating how the variants affect the coronavirus epidemic. Many different variants of coronavirus are currently circulating around the world. Of these variants, Alfa-, Beta-, Gamma- and Delta-variants are classified as VOC. The spread of the new viral variants can be prevented in the same way that the contagion of the previous variant of the coronavirus.

A sample of all COVID-19 cases identified in Finland is selected for sequencing each week in order to assess the situation in different parts of Finland. About 20 percent of all positive samples are sequenced. In recent weeks, the Deltavariant was found from more than 90 percent of the samples sequenced.

In addition to the abovementioned VOC viral variants, other viral strains also exist in Finland and other parts of the world, in which the significance of the mutations they contain for the communicability of the virus or the protection offered by vaccines is not yet known. These are called variants of interest (VOI). THL is following but is not reporting VOI discoveries regularly. The World Health Organisation (WHO) and European Centre for Disease Prevention and Control (ECDC) are both maintaining listings of coronavirus variants of concern.

Read more on coronavirus variants and their monitoring:

Coronavirus variants (in Finnish)

Coronavirus vaccines

THL reports vaccination progress daily on its website:

• COVID-19 vaccination progress (in Finnish).

Data on vaccine doses administered is based on the THL vaccination registry. The vaccination registry information is updated daily at approximately 1 p.m. Vaccination information may be transferred to the vaccination register with a delay of a few days. The information is updated retrospectively.

Vaccination progress in Europe:

• COVID-19 Vaccine Tracker (ECDC)

Number of received vaccine doses and estimated number of future vaccine doses in Finland

Week	Number of received vaccine doses	Estimated number of future vaccine doses	Total number of vaccine doses
52/2020 - 37/2021	8,373,495		8,373,495
38/2021		127,00	8,500,495
39/2021		314,000	8,815,495
40/2021		86,000	8,901,495
41/2021		86,000	8,937,495

The table presents the total number of coronavirus vaccine doses received, estimated number of future vaccine doses and the total amount of vaccine doses in Finland. The table is updated once a week. Updated on 22th September 2021.

Information by region

Regional incidence has changed as follows during the last **14 days** (6th September–19th September) compared to the previous 14-day monitoring period (23rd August – 5th September):

- The incidence has increased in 6/21 regions compared to the previous 14 days.
- More than 100 new cases have been recorded in the hospital districts of Helsinki and Uusimaa, Southwest Finland, Pirkanmaa and North Savo.

- The incidence decreased or remained the same in 15/21 hospital districts.
- During the most recent 14-day monitoring period (6th September – 19th September), new cases were diagnosed in all areas.

For more information on the regional epidemic situation by hospital district:

• Regional restrictions and recommendations

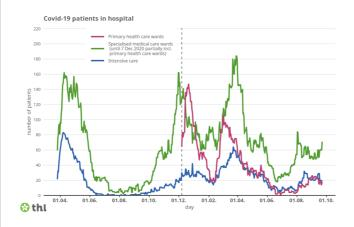
Information about hospital care

Hospital districts report the number of patients that have been hospitalised due to COVID-19 to THL.

Catchment area	In specialised medical wards	In primary healthcare wards	ln intensive care wards	Hospitalised, total number
Helsinki University Hospital catchment area	35	11	9	55
Kuopio University Hospital catchment area	6	3	1	10
Oulu University Hospital catchment area	9	2	3	14
Tampere University Hospital catchment area	7	2	6	15
Turku University Hospital catchment area + Åland	14	1	5	20
Nationwide total	70	18	20	108

People hospitalised due to coronavirus

The table shows the number of patients that have been hospitalised due to COVID-19 by catchment area. The figures are based on information reported by the hospital districts. The patient situation is reported by catchment area to ensure patient privacy. Turku University Hospital catchment area *also includes data for Åland. The table has been updated on 22nd September and 20/21 hospital districts reported up to date information to THL.*



The graph shows the number of people in specialised medical care wards (green), primary health care wards (red) and intensive care (blue) in Finland. The figures are based on information reported by the hospital districts. The graph was updated on 22nd September. 20/21 hospital districts reported up to date information to THL. As of week 50/2020, comprehensive information on COVID-19 patients in primary health care wards has also been reported to THL.

About intensive care

A national office for the coordination of intensive care headed by the Kuopio University Hospital (KUS) maintains:

• The national situational picture on intensive care (in Finnish)

Coronavirus-related deaths

The corona map has information on deaths related to COVID-19 according to the date of death, and on the age distribution of the deceased.

• The Corona map

The National Infectious Diseases Register* has accumulated information on 1,062 fatalities:

- The median age of the deceased is 82.
- 54% of the deceased were men and 46% women.
- More detailed health information is available for 52% of the deceased persons. The majority of them (over 95%) had one or more chronic diseases.

*The information in the National Infectious Diseases Register may be adjusted retrospectively.

More information about statistics:

Indicators on the effectiveness of Finland's hybrid strategy

The effectiveness of Finland's hybrid strategy in combating the coronavirus epidemic is monitored using epidemiological, medical, and functional indicators.

The monitoring report by the Situational Picture and Modelling Working Group appointed by the Ministry of Social Affairs and Health is published once a week on the THL website: Monitoring of the coronavirus (in Finnish).

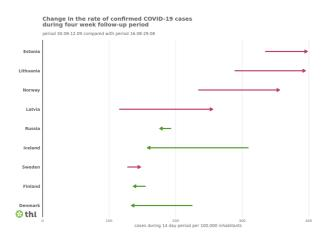
The current status of the epidemic in other countries

The information on the status of the epidemic in other countries has been updated on 22nd September. For daily information on the global situation, please see the links below:

- Number of cases in different countries (WHO)
- Coronavirus disease (COVID-19) outbreak (WHO)
- Numbers of cases in European countries (WHO)
- A summary of cases diagnosed in Europe (ECDC)
- COVID-19 (ECDC)

Globally, the incidence of new cases has decreased compared to previous weeks. In Europe the incidence of new infections has also decreased compared to the previous week. In the EEA/EU countries the incidence has been the highest in Slovenia, Ireland, Estonia and Lithuania.

During the four-week-monitoring period the incidence of new cases has increased in Estonia, Lithuania, Norway Latvia and Sweden.



The graph shows the incidence of diagnosed COVID-19 cases in the Nordic countries, Baltic states and Russia for the two

previous 14-day monitoring periods. The direction and colour of the arrow indicate a decrease (Green) or an increase (Red) in incidence. If the incidence has remained the same, it is shown in the graph with a green arrowhead. The countries have been arranged according to incidence during the most recent monitoring period. The graph's cases have been listed according to their reporting date based on publicly available information the European Centre for Disease Prevention and Control (ECDC). Graph has been updated on 22nd September.

See also

- THL Corona map
- More information on the corona map
- THL symptoms map
- More information on the Symptoms Map

Research

THL is researching the spread of the coronavirus epidemic in the population and regionally. For more information on studies, see below:

- Weekly report on the serological population study of the coronavirus epidemic
- Monitoring of coronavirus at wastewater treatment plants (in Finnish)

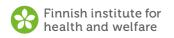
In this section

- The COVID-19 epidemic: regional situation, recommendations and restrictions
- Map application on corona cases
- Compilation of statistics for COVID-19 cases
- Statistics on deaths related to COVID-19
- Coronavirus infections in schools

🛑 Print

THL.FI

- TOPICS
- **INFECTIOUS DISEASES AND VACCINATIONS**
- * WHAT'S NEW
- CORONAVIRUS COVID-19 LATEST UPDATES
- **> SITUATION UPDATE ON CORONAVIRUS**





×

WHAT'S NEW Press releases and news Events For media News application Social media	TOPICSAgeingAlcohol, tobacco and addictionsChronic diseasesEnvironmental healthGender equalityHealth and welfare inequalitiesInfectious diseases and vaccinations	SERVICES All services A-Z Information services and library Registry and archives Special government services in social welfare and health care	RESEARCH AND DEVELOPMENT Research at THL Research and projects Programmes THL Biobank Research news Research ethics	STATISTICS AND DATA Statistics by topic Data and services Publication calendar Statistical databases Information on statistics PUBLICATIONS Annual lists of publications Online handbooks
	Information management in social welfare and healthcare Lifestyles and nutrition Show more	ABOUT US What is THL? Organisation Personnel Strategy Funding Cooperation Data protection		

About cookies

Cookies help us to develop our website and to improve its content and availability. Some cookies are necessary to ensure that the website functions properly. You can accept all cookies or just the necessary cookies. To change settings, click Cookie Settings. You can access the settings later from the Cookie practices page of the thl.fi website.

