



Report No. 375

Situation Report: Confirmed COVID-19	Location: The Gambia
Date of Report: 22 nd September 2021	Investigation Start Date: 17 th March 2020 as of 18hrs.
Prepared by: Epidemiology and Disease Control Unit, MoH, The Gambia	

I. HIGHLIGHTS

This is the 375th national situation report since the confirmation of the first case of the coronavirus disease (COVID-19) in The Gambia, on the 16th March 2020

- No new COVID-19-related death registered, bringing the total to 335 (Crude Case-Fatality Ratio, 3.4%)
- A total of 7 new cases were registered (cumulative cases 9,918)
- The test positivity rate is 2.3% (7/302), NPHL 281 (5 positive)
 MRCG 21 (2 Positives)
 - o Of the total new cases, 3 were males and 4 females, with ages ranging from less than 1yr 70 years
 - o Five (5) cases are currently on oxygen therapy
 - For reasons of testing, 2 (28.6%) for suspicion of COVID-19,2 (28.6%) for knowing COVID-19 Status and 3(42.8%) for unspecified reasons
- No case was newly discharged from the treatment centres, while 12 got discharged at least 10 days from the day they tested positive but evaded institutional isolation
- No new contact traced and monitored

COVID-19 SITUATION IN NUMBERS

Globally

Confirmed Cases: 231,503,234

Recoveries: 208,192,051

→ Deaths: 4,744,657

Senegal

Confirmed Cases: 73,719

Recoveries: 71,218

→ Deaths: 1,854

The Gambia

Confirmed Cases: 9,918

Active Cases: 23

Recoveries: 9,560

Deaths: 335

II. EPIDEMIOLOGICAL DESCRIPTION

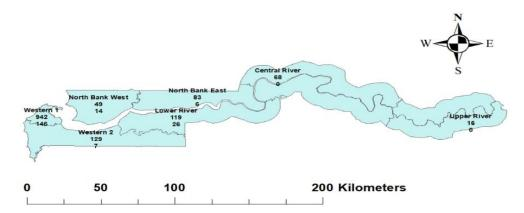


Fig 1:Geographic Distribution of COVID-19 cases per 100,000 Pop. by Region since the start of Pandemic to 31st August 2021(Number Above) and the month of August 2021(Number below) in The Gamiba

- Western 1 Health Region has a disproportionately higher number of cases than all the health regions (See Fig. 1)
- Below are the age-sex distribution and the Epi-curve of confirmed cases by reported date, respectively (See Fig. 2 and 3

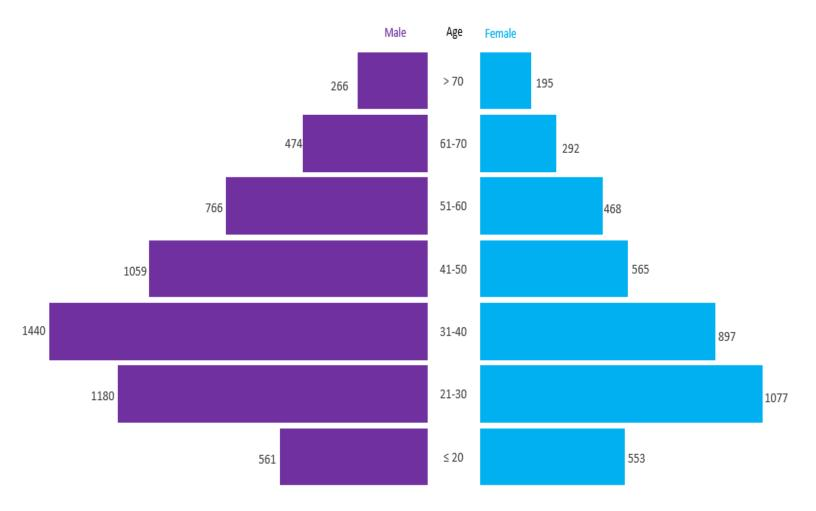


Fig 2: Age-Sex Distribution of Confirmed COVID-19 Cases, The Gambia, 2021

^{*} This excludes the 27 confirmed cases whose demographic information are not yet available About 59% of the confirmed cases are males (*See Fig. 2*) About 58.6% of the confirmed cases are 40 years below (*See Fig. 2*)

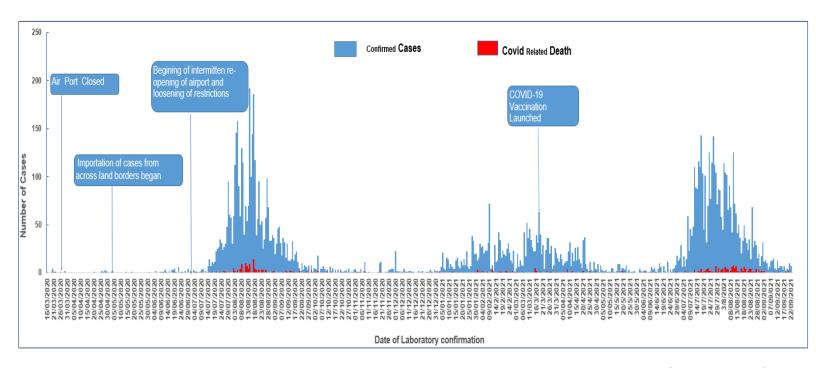


Fig. 3: Epidemic Curve of Laboratory-Confirmed Cases Reported daily, COVID-19 Pandemic, The Gambia, 16th March 2020-10th August 2021*.

A considerable amount of time elapsed between date of reporting and the date of laboratory confirmation of some cases

• Three main waves of infection occurred – the pre airport closure wave, the importation from Senegal wave and the intermittent airport re-opening and loosening of restrictions wave (See Fig. 3)

Status	New	Cumulative
No. of active cases in institutional isolation		15
No. of COVID-19 patients on oxygen support		5
No. of patients recovered and discharged	12	
In Hotel Quarantine	0	19
Completed Hotel Quarantine	0	5,240
Completed follow-up (asymptomatic people with travel history to affected	0	310
countries) *		
No. of Contact(s) Identified**	0	
No. of Contacts being monitored	0	
No. of Contacts who completed 14-day follow-up	0	17,119
No. of Contacts lost to follow-up	0	58
Total Tests conducted (Repeat Test (s))***	302(0)***	109,184
Positive test result (Repeat Test (s))	7(0)	9,918
Negative test result (Repeat Test (s))***	295(0)***	98,013
Inconclusive test result (Repeat Test (s))***	0(0)***	

Table 2: Summary of New and Cumulative Public Health Response Outputs, COVID-19 Pandemic, The Gambia, 2021

^{*} Follow-up completed prior to the 17th March (when the first confirmed case was reported)

^{**} Includes both low-risk and high-risk contacts and not mutually exclusive with number quarantined (as some have been quarantined) * * * Includes repeat tests in bracket

^{3 |} Page

^{*}as of 23rd September 2021 @ 00:11. Data from WHO novel coronavirus dashboard and European CDC situation report

III. MAJOR RESPONSE ACTIVITIES		
Component		Interventions
Coordination	•	Coordination meetings held at both central and regional levels
Surveillance/ Laboratory	•	A total of 302 new laboratory test results received 281 from MRCG and 21 from NPHL) Of these, no test result returned inconclusive or indeterminate, 7 new samples tested positive
Case Management / Psychosocial Support & Research / IPC	•	No new COVID-19 related death recorded No patients were newly discharged from treatment centres No new contact traced and monitored

Table 3: Major response activities undertaken newly, COVID-19 Outbreak, The Gambia, 2021

Five (5) COVID-19 patients are currently on oxygen therapy

IV. GAPS/CHALLENGES:

- CBS activities not translating to increase in the number of daily tests being conducted
- Support for innovative countrywide risk communication strategies and activities on COVID-19 is suboptimal
- Dwindling compliance with mask-wearing requirements
- Low turn-out at COVID-19 sample collection sites resulting in fewer number of daily tests
- Denial, misinformation, stigma and discrimination against COVID-19 affected families.
- Low COVID 19 Vaccination coverage rate

V. NEXT STEPS/RECOMMENDATIONS:

- CBS activities need to be synchronized with MRC's ILI surveillance to spur up testing rates in the hinterland.
- Intensify risk communication and community engagement activities, on COVID-19 at community level, including at LUMOS, in a bid to curtail community transmission and dispel misinformation and denial and vaccine hesitancy
- Strengthen community-based surveillance to increase awareness and testing rates
- Thorough enforcement of the mandatory mask-wearing regulation
- IPC measures should be strictly adhered to in all public and private health healthcare facilities
- Provision of adequate stocks of PPEs to all health facilities
- Health workers to observe all COVID-19 preventive measures always including the donning of appropriate PPEs
- Intensify activities geared to increase COVID-19 vaccination coverage at all levels

For comments or questions, please contact: Sana M. Sambou

Public Health Emergency Operations Center Epidemiology and Disease Control Unit, The Gambia

Email: sanamsambou@hotmail.com Phone: +220 3516320/2422949

PARTNERS









































































