Epidemiology and Disease Control Unit





Report No. 406

Situation Report: Confirmed COVID-19		Location: The Gambia
Date of Report: 6 th - 7 th December 2021		Investigation Start Date: 17 th March 2020 as of 18hrs.
Prepared by: Epidemiology and Disease Control Unit, MoH, The Gambia		

I. HIGHLIGHTS

This is the **406**th national situation report since the confirmation of the first case of the coronavirus disease (COVID-19) in The Gambia, on the **16**th **March 2020**

- No new COVID-19-related death registered, bringing the total to 342 (Crude Case-Fatality Ratio, 3.4%)
- 36 new cases were registered (Cumulative cases 10,034)
- One (1) and 35 cases were registered on the 6th and 7th
- The test positivity rate is 6.1% (36/588), NPHL 551(36 positives) and MRCG 37 (0 Positives)
 - o Two (2) case is currently on oxygen therapy
- No case was discharged after at least 10 days from the day they tested positive but evaded institutional isolation from COVID-19 treatment centres

COVID-19 SITUATION IN NUMBERS

Globally

- * Confirmed Cases: 268,622,159
- Recoveries: 241,671,747
- Deaths: 5,300,654

Senegal

- Confirmed Cases: 74,054
- Recoveries: 72,129
- → Deaths: 1,886

The Gambia

- Confirmed Cases: 10,034
- Active Cases: 51
- Recoveries: 9,641
- Deaths: 342

II. EPIDEMIOLOGICAL DESCRIPTION

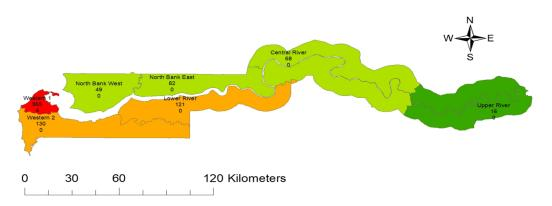


Fig 1: Geographic Distribution of COVID-19 Cases per 100,000 Pop. by Region since the start of the Pandemic to 31st October(Number Above) and October only (Number below) in The Gambia

- Western 1 Health Region has a disproportionately higher number of cases than all the health regions (See Fig. 1)
- Below are the age-sex distribution and the Epi-curve of confirmed cases by date of sample collection,
- respectively (See Fig. 2 and 3)

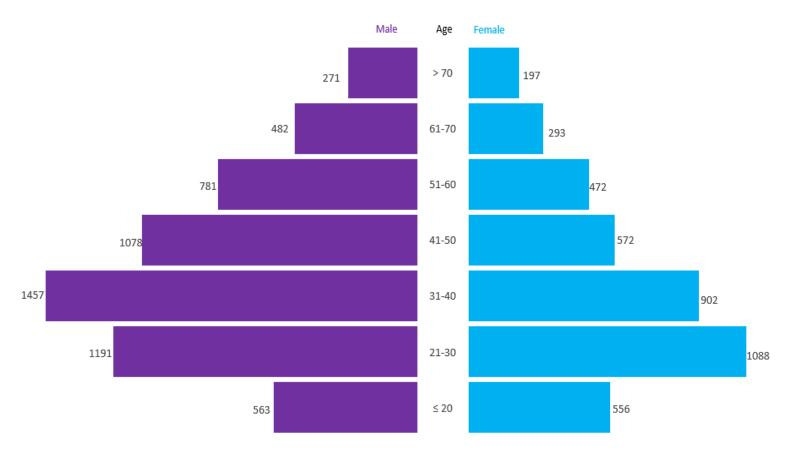


Fig 2: Age-Sex Distribution of Confirmed COVID-19 Cases, The Gambia, 2021

^{*} This excludes the 27 confirmed cases whose demographic information are not yet available About 59% of the confirmed cases are males (*See Fig. 2*) About 59% of the confirmed cases are 40 years below (*See Fig. 2*)

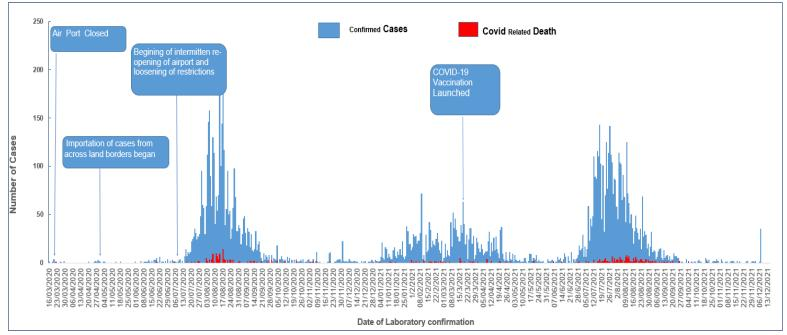


Fig. 3: Epidemic Curve of Laboratory-Confirmed Cases Reported daily, COVID-19 Pandemic, The Gambia, 16th March 2020-8th December 2021*.

A considerable amount of time elapsed between date of reporting and the date of laboratory confirmation of some cases

- Three main waves of infection occurred the pre airport closure wave, the importation from Senegal wave and the
- intermittent airport re-opening and loosening of restrictions wave

Table 1: Summary of New and Cumulative Public Health Response Outputs, COVID-19 Pandemic, The Gambia, 2021

Status	New	Cumulative
No. of active cases in institutional isolation		3
No. of COVID-19 patients on oxygen support		2
No. of patients recovered and discharged		
In Hotel Quarantine	0	19
Completed Hotel Quarantine		5,240
Completed follow-up (asymptomatic people with travel history to affected countries) *		310
No. of Contact(s) Identified**	0	
No. of Contacts being monitored	0	
No. of Contacts who completed 14-day follow-up		17,119
No. of Contacts lost to follow-up	0	58
Total Tests conducted (Repeat Tests)***		127,234
Positive test result (Repeat Tests)***		10,034
Negative test result (Repeat Tests)***	552(0)	115,943
Inconclusive test result (Repeat Tests)***	0(0)	

^{*} Follow-up completed prior to the 17th March (when the first confirmed case was reported)

^{**} Includes both low-risk and high-risk contacts and not mutually exclusive with number quarantined (as some have been quarantined)

^{***} Includes repeat tests in bracket

^{3 |} Page

^{*}as of 8th December 2021 @ 00:11. Data from WHO novel coronavirus dashboard and European CDC situation report

Table 3: Major response activities undertaken newly, COVID-19 Outbreak, The Gambia, 2021

III. MAJOR RESPONSE ACTIVITIES

III. III/AGGIT REGI GITGE /A	511111120
Component	Interventions
Coordination	Coordination meetings held at both central and regional levels
Surveillance/ Laboratory	 A total of 588 new laboratory test results received 551 from NPHL and 37 from MRCG Of these, no test result returned inconclusive or indeterminate, 36 new samples tested positive
Case Management / Psychosocial Support & Research / IPC	 No new COVID-19 related death recorded No patient was newly discharged from treatment centres No new contact traced and monitored Two (2) COVID-19 patients are currently on oxygen therapy

IV. GAPS/CHALLENGES:

- CBS activities not replicated in all regions to increase in the number of daily tests being conducted
- Support for innovative countrywide risk communication strategies and activities on COVID-19 is suboptimal
- Dwindling compliance with mask-wearing requirements
- Low turn-out at COVID-19 sample collection sites resulting in fewer number of daily tests
- Denial, misinformation, stigma and discrimination against COVID-19 affected families.
- Low COVID-19 vaccination coverage rate

V. NEXT STEPS/RECOMMENDATIONS:

- CBS activities need to be synchronized with MRC's ILI surveillance to spur up testing rates in the hinterland.
- · Strengthen community-based surveillance in all regions to increase awareness and testing rates
- Intensify risk communication and community engagement activities, on COVID-19 at community level, including at LUMOS, in a bid to curtail community transmission and dispel misinformation and denial and vaccine hesitancy
- Thorough enforcement of the mandatory mask-wearing regulation
- IPC measures should be strictly adhered to in all public and private health healthcare facilities
- Provision of adequate stocks of PPEs to all health facilities
- Health workers to observe all COVID-19 preventive measures always including the donning of appropriate PPEs
- Intensify activities geared to increase COVID-19 vaccination coverage at all levels

For comments or questions, please contact: **Amadou Woury Jallow**

Public Health Emergency Operations Center

Epidemiology and Disease Control Unit, The Gambia

Phone: +220 2639690 / 9921415 / 3921415 Email: amadou.jallow@gmail.com

PARTNERS









































































