COVID-19

GHANA'S OUTBREAK RESPONSE MANAGEMENT UPDATES

Emergency Number 112

Follow @DSD_GHS

Ghana's Situation Routine Surveillance						
Confirmed 383 Recovered 99 Well/Responding to Treatment						
271 Critical/Moderately ill 4 Deaths 9						
Ghana's Situation Mandatory Quarantine (Accra)						
Confirmed 105						
Recovered O						
Well/Responding to Treatment 105						
Critical/Moderately ill O						

Deaths

0

Ghana's Situation Mandatory Quarantine (Tamale)

Confirmed 10		
Recovered O		
Well/Responding to Treatment 10		
Critical/Moderately ill O		
Deaths O		
	Ghana's Situation Enhanced Contact Tracing	
Confirmed 544	Ghana's Situation Enhanced Contact Tracing	
	Ghana's Situation Enhanced Contact Tracing	
544 Recovered	Ghana's Situation Enhanced Contact Tracing	
544 Recovered O Well/Responding to Treatment	Ghana's Situation Enhanced Contact Tracing	
544 Recovered O Well/Responding to Treatment 544 Critical/moderately ill	Ghana's Situation Enhanced Contact Tracing	

Ghana's Total Confirmed Cases

1042

Last Updated Wed Apr 22 2020 01:46:01 GMT-0400 (EDT)

SITUATION UPDATE, COVID-19 OUTBREAK IN GHANA - 19 APRIL 2020

The Ghana Health Service is continuing with the supervision of the completion of a backlog of laboratory samples which have been picked for testing for COVID-19.

Total samples tested so far now stands at 68,591 with 1.52 % testing positive. The results of these backlog of samples when released does not mean the number of new cases recorded on the day of the report. Regions that have reported cases remain the Greater Accra, Ashanti, Eastern, Northern, Volta, Upper East, Upper West, Central, Western and North East regions.

Table 2:	Positivity	rate by	Surveillance	type
----------	------------	---------	--------------	------

Туре	Total no. Tested	Total no. positive	Positivity rate
Routine Surveillance	16870	383	2.27
Enhanced Contact tracing	49699	544	1.09
Mandatory quarantine	2022	115	5.69
Total	68591	1042	1.52

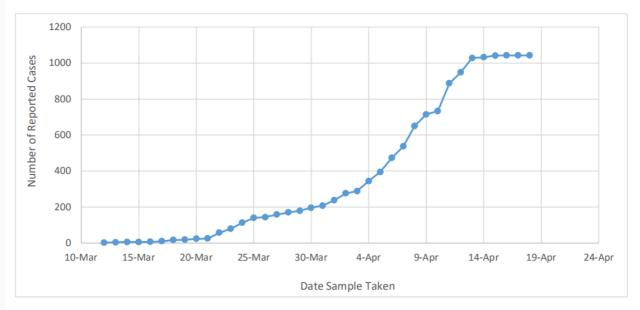
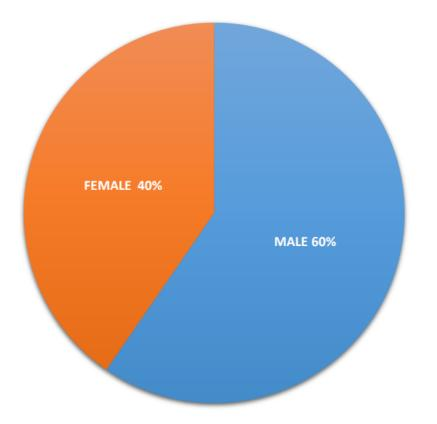
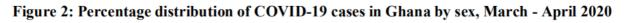


Figure 1: Cumulative Cases of COVID-19 in Ghana, March-April 2020





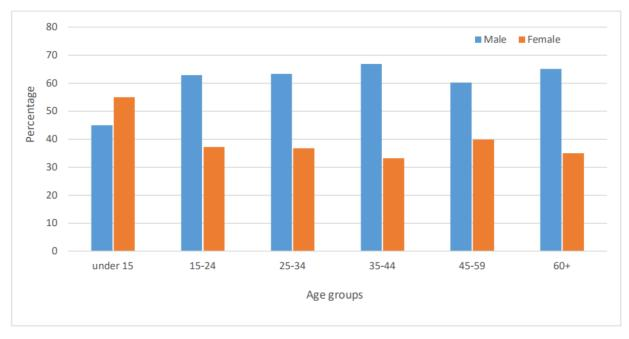


Figure 3: Percentage distribution of COVID-19 cases by sex and age group, Ghana, March - April 2020

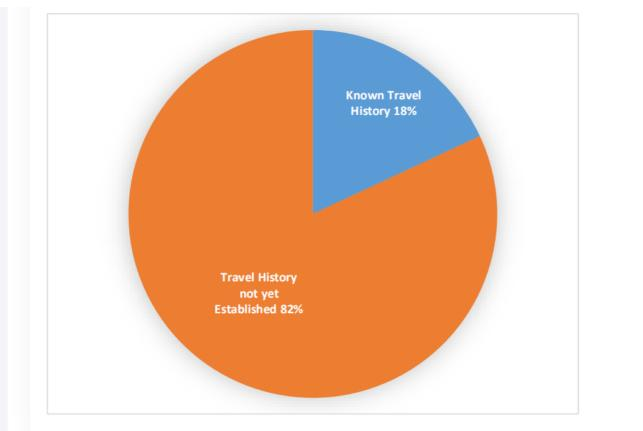


Figure 4: Percentage of COVID-19 Cases by Travel History, Ghana, March - April 2020

What You Should Know

What are Coronaviruses How it spreads Signs and Symptoms Prevention and treatment Frequently Asked Questions Cancellations & Suspensions

Global Situation

Confirmed 1,918,138

Deaths 123,126

as at 15th April, 2020 | 00:00 GMT

source WHO Dashboard

Tweets by DSD_GHS

Latest Video



President Akufo-Addo's address to the nation on the COVID-19 outbreak

Contacts

Emergency - 112 General Information - 311

NCA Complaints Number (Toll Free) 0800 110 622

Hotline 0307 011 419

+233 55 843 9868

+233 50 949 7700

Affected Regions

Greater Accra Region

Ashanti Region

Northern Region

Central Region

Upper East Region

Upper West Region

Eastern Region

North East

Volta

Western

Regional distribution of case-patients, Ghana, March - April 2020

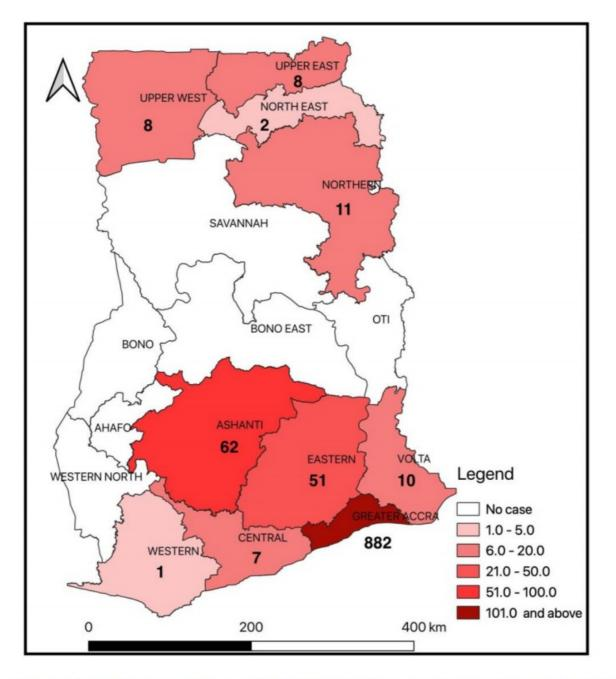


Figure 5: Distribution of Cases of COVID-19 in Ghana by Region, March - April 2020