





Global Epidemiological update

Globally the number of new cases and deaths slightly declined but South East Asia and the Western Pacific region continue to witness an increase in both deaths and cases. India accounts for 95% of cases and 93% of deaths in the South East Asia region.

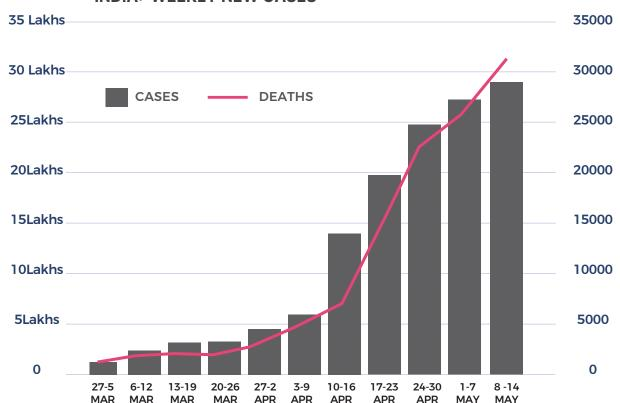
Cases and Deaths increase in the North Eastern States

The country reported 28.8 lac new cases and 32,124 deaths in the past week.

As per WHO situation report, India currently accounts for 50% of global cases and 30% of deaths.

Major affected states like Maharashtra, Delhi, UP, Gujarat, MP, Chhattisgarh and Bihar show a declining trend. North Eastern states, West Bengal, Odisha, Tamil Nadu and Kerala show an increase in cases and deaths.

INDIA: WEEKLY NEW CASES



Global | National | State

Covid 19 Cas	ses	Confirmed cases	Deaths	Death Rate
World	1	16,08,13,869	33,39,002	2.08%
India		2,43,72,907	2,66,207	1.09%
Nagaland		17,531	179	1.02%

In the past week:

World: 51,48,655 cases and 88,354 deaths.

India: 28,81,309 cases and 32,124 deaths.

Nagaland: 1,951 cases and 67 deaths.

North Eastern States

State	Active Cases	Total Deaths
Assam	43325	2060
Manipur	5898	552
Tripura	4230	429
Meghalaya	4014	280
Nagaland	3741	179
Sikkim	3002	198
Arunachal Pradesh	2202	77
Mizoram	2065	23

as on 14 MAY 2021

NO OF DOSES GIVEN

Covid-19 Vaccine

World	1.4 billion
India	18 crores
Nagaland	2.39 Lakhs

RANDOM SAMPLING FROM DISTRICTS (still ongoing)

Category	Total Samples	Total Positive	Positivity Rate
Kohima	433	242	56%
Kiphire	180	9	5%
Wokha	121	6	5
Longleng	260	7	3
Tuensang	167	4	2
Phek	98	2	2
Peren	75	1	1
Mokokchung	87	0	0
Zunheboto	94	0	0
Mon	125	0	0
TOTAL	1640	271	17%

COVID-19 VACCINATION

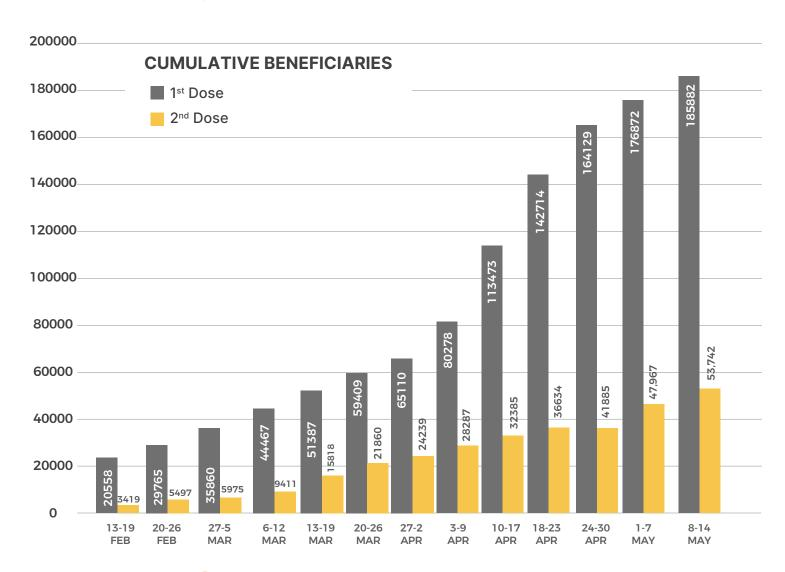
2,39,564 doses have been administered across the state till date.

The MoHFW has extended the timing of the second dose for COVISHIELD Vaccine from 6-8 weeks to 12-16 weeks after the first dose for better protection and response based on real life evidence.

District	Total doses administered
Dimapur	70290
Kohima	37217
Mokokchung	27432
Mon	23686
Wokha	16449
Phek	15802
Tuensang	14223
Zunheboto	11926
Longleng	8715
Peren	8036
Kiphire	5788
State	2,39,564

Category	Total doses administered
45 years and above 1st dose	1,15,915
45 years and above 2nd dose	15,778
Healthcare workers 1st Dose	15,248
Healthcare workers 2nd Dose	10,151
Frontline workers 1st Dose	54,659
Frontline workers 2nd Dose	27,813
State	2,39,564

14,725 doses administered the past week.



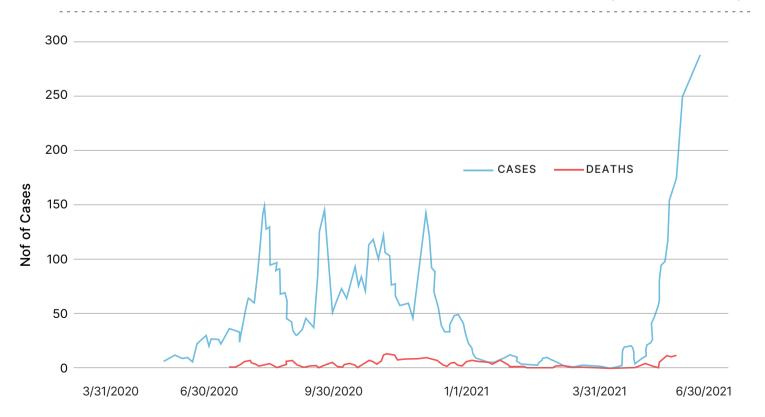
COVID19 VACCINATION STATUS 16 JAN 2021 - 15 MAY 2021 TOTAL CUMULATIVE DOSES ADMINISTERED = 239564 (1ST DOSE = 185822 2ND DOSE = 53742)

% vaccinated 1st Dose Longleng 1st Dose Mokokchung Ist Dose Peren 1st Dose Tuensang 1st Dose Wokha 1st Dose Dimapur 1st Dose Kohima 1st Dose Kiphire

- 1st Dose Target (HCW & FLW) as per Cowin of 15 May
- 1st Dose Target (Citizen >45 years) from Census 2011
- 2nd Dose Target as per 1st dose coverage data of 2nd April (42 days back - 6 weeks)

Category	Target	Coverage	Target	Coverage
HCW	25111	15248	12192	10151
FLW	74868	54659	37818	27813
Citizen >45 yrs	296757	115915	18229	15778

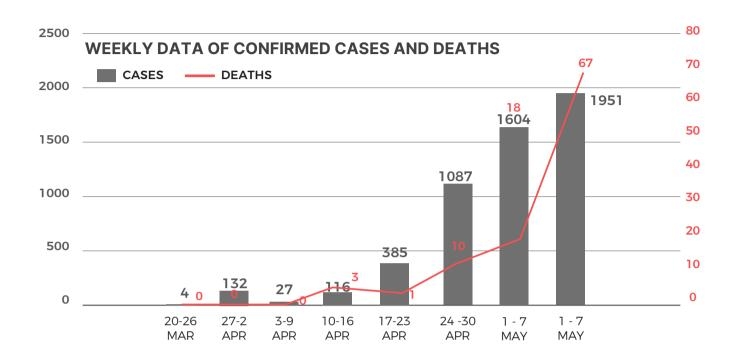
DAILY COVID-19 CASE INCREASE WITH 7 DAY MOVING AVERAGE (MAY 2020 TILL DATE)



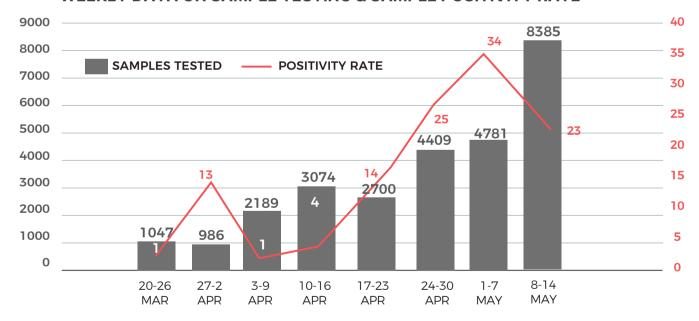
CONFIRMED CASES (weekly data)

1951 confirmed cases this week - highest NEW CASES in a single week.

There is a weekly 22% increase in new cases and 272% increase in deaths



WEEKLY DATA ON SAMPLE TESTING & SAMPLE POSITIVITY RATE



8,385 samples were tested the past week with a positivity rate of 23%

Test Type	No of tests	%
RT PCR	2694	32
TRUENAT	1528	18
RAT	4163	50
TOTAL	8385	100%

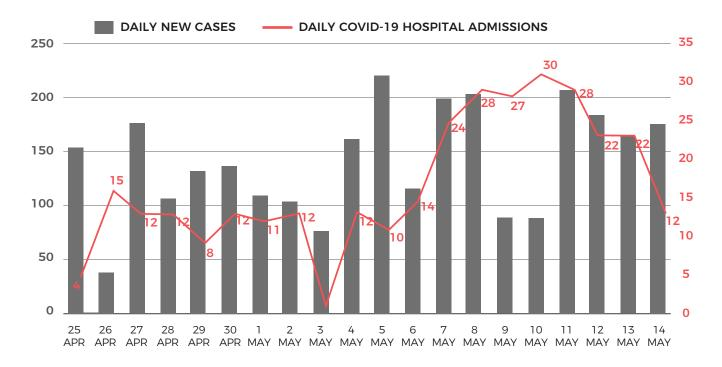
DIMAPUR: DAILY CASES AND COVID-19 HOSPITAL ADMISSIONS

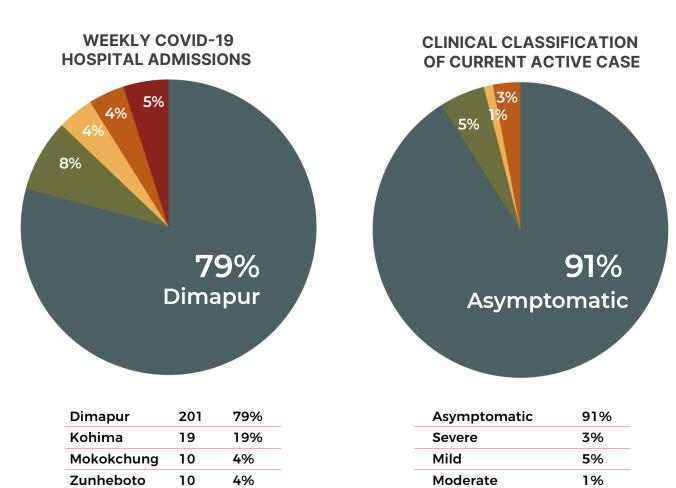
25 APRIL 2021 TILL DATE

Others

12

5%

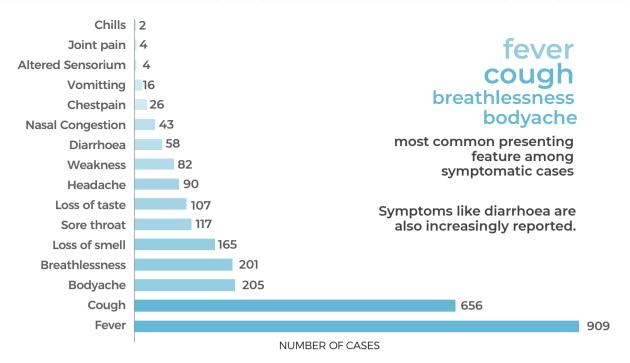




Out of 252 weekly Covid-19 hospital admissions, 79% were from Dimapur. Dimapur also has 63% active cases in the state.

COVID-19 hospitals are reserved for those with moderate or severe cases

CLINICAL SYMPTOMS REPORTED AMONG CONFIRMED CASES IN THE STATE



ANYONE WITH ANY OF THESE REPORTED SYMPTOMS SHOULD ISOLATE AND GET TESTED.

This becomes vital in high-risk settings like offices, colleges or schools to avoid a super spreader event

DATA AS ON 14 MAY 2021

COVID DEATHS IN THE STATE

67 deaths reported this week - highest death recorded in a single week

55 deaths (82%) were reported from Dimapur.

COMORBIDITIES ASSOCIATED AMONG COVID-19 DEATHS IN NAGALAND

Comorbidities	Total 2020	Total 2021
Hypertension	39	27
Diabetes	36	30
Hypertension +Diabetes	25	14
Cardiovascular Disease	15	4
Chronic Kidney Disease	13	10
Chronic Liver Disease	10	1
Tuberculosis	7	2
Asthma/COPD	5	2
Obesity	4	0
Cancer	2	3
HIV	1	4
HIV + Tuberculosis	1	1
Hepatitis B	1	1
Hepatitis C	1	0

DISTRIBUTION OF DEATHS BY AGE GROUP

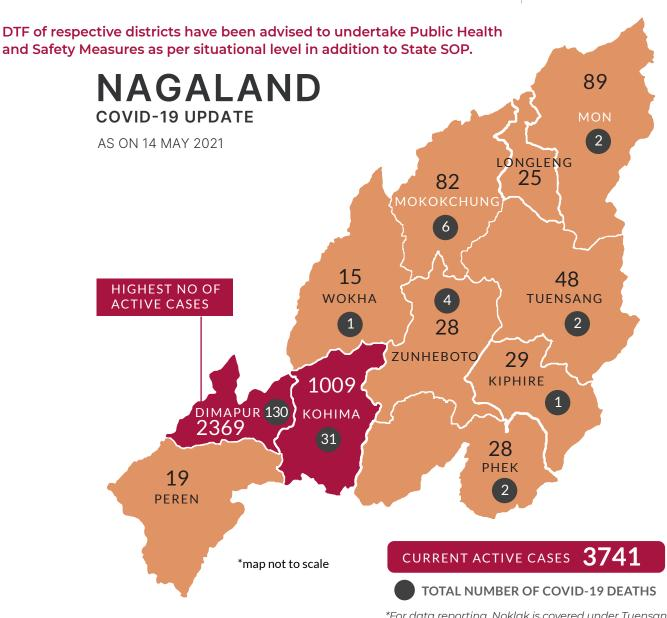
Age Group	Total 2020	Total 2021
<14	0	0
15 - 29 yrs	3	5
30 - 44 yrs	19	26
45 - 59 yrs	21	39
60 - 74 yrs	18	29
>75	11	8
TOTAL	72	107

DISTRIBUTION OF DEATHS BY GENDER

Gender	Total 2020	Total 2021
Female	20	29
Male	52	78
TOTAL	72	107

DISTRICT WISE COVID 19 SITUATIONAL LEVEL (8-14 MAY 2021)

District	Active Cases as on 14 May 2021	Weekly NEW CASES	Total Deaths till date	Weekly Deaths	Weekly Covid-19 Hospital Admissions	Bed Occupancy of Oxygen supported beds %	Bed occupancy of ICU beds %	Weekly Samples Tested	Weekly Sample Positivity Rate %
Dimapur	2369	1112	130	55	201	91	88	3538	31 %
Kohima	1009	586	31	6	19	61	70	1789	33 %
Mon	89	42	2	0	2	22	0	499	8 %
Mokokchung	82	53	6	1	10	4	33	660	8 %
Tuensang	48	39	2	0	6	20	0	748	5 %
Kiphire	29	25	1	0	0	0	0	342	7 %
Phek	28	25	2	1	1	0	0	258	10 %
Zunheboto	28	24	4	4	10	30	0	97	25 %
Longleng	25	15	0	0	0	0	0	141	11 %
Peren	19	15	0	0	1	0	0	150	10 %
Wokha	15	15	1	0	2	8	0	163	9 %
STATE	3741	1951	179	67	252	48	43	8385	23 %



LET'S STOP COVID-19!







WEAR MASK



WASH HANDS



WATCH DISTANCE

COVID-19 VACCINATION

for all citizens 45 years and above







VACCINATION AT GOVERNMENT FACILITIES IS FREE!

www.nagahealth.nagaland.gov.in

www.covid19.nagaland.gov.in

www.nsdma.nagaland.gov.in

@MyGovNagaland

@HealthNagaland

Coronaga

DR.NEIKHRIELIE KHIMIAO

Principal Director H&FW, Nagaland

Bibliography: