

#### WEST BENGAL COVID-19 HEALTH BULLETIN - 7th AUGUST 2020

#### Active COVID-19 Cases as on 7th August: 24,652

COVID 19 STATUS

S. No	Subject	Number
1	Total COVID-19 Cases till 6 <sup>th</sup> August	86,754
2	New COVID-19 Cases on 7 <sup>th</sup> August	2,912
3	Total COVID-19 Cases till 7 <sup>th</sup> August (1+2)	89,666
4	Total Discharged	63,060 (+2,037)
5	Total Deaths as on 7 <sup>th</sup> August*	1,954 (+52)
6	Active COVID-19 Cases as on 7 <sup>th</sup> August	24,652 (+823)
7	Discharge Rate (4/3)	70.33%
	1 · 1·// 0.00 = ==============================	

Note: All figures updated till 9AM, 7th August

#Daily increase/decrease with respect to previous day is shown as (+/-)

\*Complete analysis can be referred from **Section X**, (Page no. **5**)

Б
Ξ
NAPSH
Ž
S
ž

S. No	Subject	Number
1	Samples Tested till 6 <sup>th</sup> August	10,29,251
2	Samples Tested on 7 <sup>th</sup> August	25,258
3	Total Number of Samples Tested till 7th August (1+2)	10,54,509
4	Tests per Million population	11,717
5	% of Positive Cases out of Samples Tested	8.50%
6	Total Testing Laboratories*	59
7	Testing Laboratories added this week	2
8	Testing Laboratories pending approval	1

<sup>\*</sup>Detailed breakup of these laboratories is given on Page 4

Ш			
	п	п	п
	ш	ш	ш
	ш		ш

INFRASTRUCTURE DETAILS

S. No	Subject	Number
1	Total Number of Hospitals dedicated for treating COVID-19	83
2	Total Number of Govt. Hospitals dedicated for treating COVID-19	28
3	Total Number of Pvt. Hospitals requisitioned for treating COVID-19	55
4	Total Number of earmarked COVID-19 Beds	11,560
5	% Occupancy in COVID Beds	38.51%
6	Total ICU Beds in the COVID Hospitals	948
7	Total Number of Ventilators in the COVID Hospitals	395

Ī	м	
	N۱	/
	Α.	/

QUARANTINE DETAILS

	1	Total Govt. Quarantine Centres	582
	2	Total number of people in Govt. Quarantine Centres	2,829
	3	Total number of people released from Govt. Quarantine Centres	1,06,097
Home Quarantine			
	1	Total Home Quarantined People	4,21,422

**Institutional Quarantine** 

	Total Home Qualantinoan copie	.,==, .==
2	Total number of people currently in Home Quarantine	28,131
3	Total number of people released from Home Quarantine	3,93,291

	Safe Homes	
1	Total Number of Safe Homes	

1	Total Number of Safe Homes	106
2	Total Number of Beds in Safe Homes	6,908
3	Total Number of Patients in Safe Homes currently	1 716



#### WEST BENGAL COVID-19 HEALTH BULLETIN - 7th AUGUST 2020

Т	7
N	/

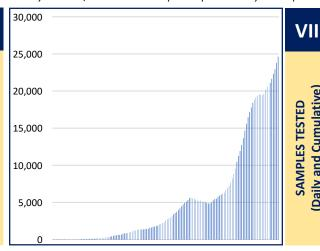
# **DISTRICT SNAPSHOT#**

1	2	3	4	5	6 = 3-4-5	7
S. No	District	Total Cases	Total Discharged	Total Deaths	Total Active Cases	Last Reported Case
1	Alipurduar	587 <sup>+41</sup>	340 <sup>+17</sup>	4	243 <sup>+24</sup>	6-August
2	Coochbehar	1,235 <sup>+98</sup>	748 <sup>+8</sup>	0	487 <sup>+90</sup>	6-August
3	Darjeeling	2,833 <sup>+83</sup>	2,035 <sup>+117</sup>	35 <sup>+1</sup>	763 <sup>-35</sup>	6-August
4	Kalimpong	112 <sup>+1</sup>	87 <sup>+6</sup>	1	24 <sup>-5</sup>	6-August
5	Jalpaiguri	1,658 <sup>+17</sup>	1,248 <sup>+49</sup>	13	397 <sup>-32</sup>	6-August
6	Uttar Dinajpur	1,315 <sup>+38</sup>	1,101 <sup>+15</sup>	13	201 <sup>+23</sup>	6-August
7	Dakshin Dinajpur	1,686 <sup>+37</sup>	1,121 <sup>+12</sup>	11	554 <sup>+25</sup>	6-August
8			652 <sup>+66</sup>	6-August		
9	Murshidabad 1,197 <sup>+100</sup>		772 <sup>+35</sup>	15 <sup>+1</sup>	410 <sup>+64</sup>	6-August
10	Nadia	1,477 <sup>+98</sup>	951 <sup>+42</sup>	13	513 <sup>+56</sup>	6-August
11	Birbhum	855 <sup>+56</sup>	522 <sup>+13</sup>	7 <sup>+1</sup>	326 <sup>+42</sup>	6-August
12	Purulia	305 <sup>+4</sup>	234 <sup>+21</sup>	0	71 <sup>-17</sup>	6-August
13	Bankura	934 <sup>+28</sup>	720 <sup>+57</sup>	0	214 <sup>-29</sup>	6-August
14	Jhargram	55	31	0	24	5-August
15	Paschim Medinipur 1,417 <sup>+64</sup>		1,127 <sup>+48</sup>	18 <sup>+1</sup>	272 <sup>+15</sup>	6-August
16	Purba Medinipur	2,233 <sup>+109</sup>	1,373 <sup>+20</sup>	18 <sup>+2</sup>	842 <sup>+87</sup>	6-August
17	Purba Bardhaman	1,355 <sup>+81</sup>	794 <sup>+39</sup>	6	555 <sup>+42</sup>	6-August
18	Paschim Bardhaman 1,485 <sup>+59</sup>		751 <sup>+25</sup>	12	722 <sup>+34</sup>	6-August
19			240 <sup>+8</sup>	2,138 <sup>+87</sup>	6-August	
20	Hooghly	4,303 <sup>+239</sup>	3,113 <sup>+124</sup>	67 <sup>+1</sup>	1,123 <sup>+114</sup>	6-August
21	North 24 Parganas	19,314 <sup>+573</sup>	13,259 <sup>+470</sup>	444 <sup>+14</sup>	5,611 <sup>+89</sup>	6-August
22	South 24 Parganas	6,456 <sup>+202</sup>	4,780 <sup>+175</sup>	110 <sup>+2</sup>	1,566 <sup>+25</sup>	6-August
23	Kolkata	26,557 <sup>+675</sup>	18,706 <sup>+597</sup>	907 <sup>+20</sup>	6,944 <sup>+58</sup>	6-August
24	Other State	66	63	3	0	6-Jun
	TOTAL	89,666 <sup>+2,912</sup>	63,060 <sup>+2,037</sup>	1,954 <sup>+52</sup>	24,652 <sup>+823</sup>	

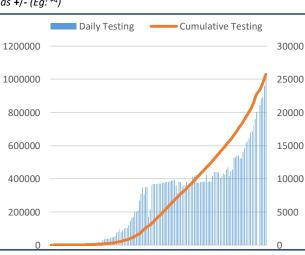
#District Wise data is subject to verification and may change #Daily increase/decrease with respect to previous day is in superscript as +/- (Eg: +4)



DAILY CUMULATIVE ACTIVE COVID-19 CASES







17th March to 7th August



#### WEST BENGAL COVID-19 HEALTH BULLETIN - 7th AUGUST 2020

VIII

**Regular Masks** Sanitizer S. No. PPE N95/FFP2 Reusable Disposable **Gloves Unit Name** (In ltr.) Mask Mask 46,700 Alipurduar 12,800 15,650 13,400 72,400 3,242.0 1 2 Bankura 22,250 23,200 20,800 83,050 52,200 5,048.0 3 25,400 6,200 4,271.0 Birbhum 23,450 15,200 49,550 76,250 4 9,350 17,900 44,100 67,500 4,761.0 Bishnupur HD 5 24,700 23,100 4,700 2,704.0 Coochbehar 23,600 15,850 49,700 6 Dakshin Dinajpur 12,900 12,550 21,500 73,100 4,071.0 22,900 7 24,200 6,700 Darjeeling 24,750 22,650 4,098.0 8 Diamond Harbour HD 24,250 16,600 25,500 64,550 38,500 2,734.0 29,370 39,000 73,700 64,600 5,841.0 9 Hooghly 21,250 10 Howrah 64,950 39,000 46,780 1,02,050 1,32,200 4,931.0 11 21,800 20,100 43,400 68,000 10,700 3,863.0 Jalpaiguri 12 7,550 7,300 24,890 36,550 26,200 2,993.0 **Jhargram** 13 12,150 12,800 19,000 40,550 8,200 2,870.5 Kalimpong 14 Malda 16,600 16,200 26,000 61,100 62,700 5,601.0 15 Murshidabad 18,333 26,480 42,700 69,100 29,700 8,380.0 16 Nadia 35,570 18,740 33,800 84,050 79,200 4,131.0 17 North 24 Parganas 39,300 31,040 31,440 86,000 43,700 6,433.5 25,320 23,230 31,280 90,550 1,03,500 3,197.0 18 Basirhat HD 21,650 18,400 17,580 48,000 62,400 19 Paschim Bardhaman 1,407.0 20 79,550 79,200 Paschim Medinipur 18,650 26,300 36,590 4,835.0 21 Purba Bardhaman 30,150 24,100 23,800 76,050 76,700 5,443.0 22 Purba Medinipur 25,050 17,000 32,220 16,050 12,600 1,731.0 23 Nandigram HD 9,750 16,700 30,140 81,050 55,200 5,629.0 24 Purulia 30,950 18,000 45,200 86,550 67,700 6,171.0 25 14,900 24,800 36,550 36,500 3,787.0 Rampurhat HD 16,650 26 South 24 Parganas 24,250 16,800 26,900 53,050 36,200 1,941.0 27 29,750 23,850 37,600 70,050 43,700 3,903.0 Uttar Dinajpur 10,000 23,150 10,200 97,000 1,04,500 28 Bankura S MC&H 1,060.0 29 Coochbehar MC&H 9,800 9,400 14,600 35,000 51,000 1,992.0 22,850 37,600 20,000 1,14,200 1,07,000 4,190.0 30 NB MC&H 31 Diamond Harbour MC&H 9,300 11,500 9,600 85,000 91,500 1,898.0 32 Malda MC&H 12,800 31,800 13,100 1,26,000 1,25,500 3,318.0 Murshidabad MC&H 20,130 28,950 14,600 62,500 80,500 1,590.0 33 34 Bardhaman MC&H 15,400 20,600 17,500 93,000 95,500 2,698.0 90,500 25,700 27,300 24,100 1,27,500 5,398.0 35 Medinipur MC&H 10,300 12,700 51,600 67,500 62,500 2,098.0 36 Purulia MC&H 37 Rampurhat MC&H 15,400 13,900 17,600 27,000 36,500 6,998.0 38 25,000 Raiganj MC&H 8,100 7,900 11,100 31,500 1,490.0 39 JNM MC&H 13,000 15,000 22,000 40,000 20,500 1,672.0 17,600 75,050 92,000 40 Sagar Dutta MC&H 20,620 23,330 3,778.0 ID & BG Hospital 73,100 41 33,050 36,800 20,600 50,500 2,671.0 42 **RG Kar MCH** 27,850 41,000 15,800 1,75,050 1,84,700 4,607.0 33,750 34,500 82,550 72,500 3,140.0 43 NRS MCH 30,300 44 63,400 57,590 50,100 2,62,550 2,58,500 7,267.0 **IPGMER & SSKMH** 45 76,450 18,800 2,12,500 Medical College, Kolkata 66,000 1,56,050 4,612.0 46 **CNMCH** 32,300 34,500 2,972.0 36,350 23,150 1,08,500 47 Other Govt Dept/Institutions 2,44,476 2,22,690 1,76,108 4,90,026 5,37,802 32,998.3 48 6,69,393 4,25,481 7,49,882 1,25,108 27,325.9 Stock in hand-In Transit 1,35,240

**TOTAL** 

20,09,262

14,21,040

18,15,359

47,97,208

37,68,210

2,37,790.2

<sup>\*</sup>In addition to State supply, local procurement is also done.



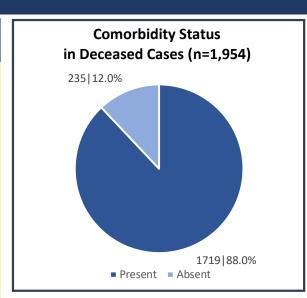
### WEST BENGAL COVID-19 HEALTH BULLETIN - 7th AUGUST 2020

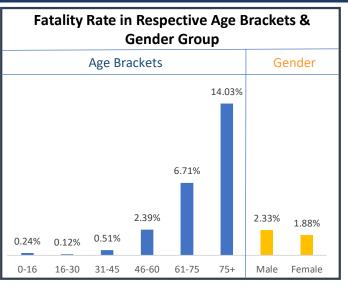
IX

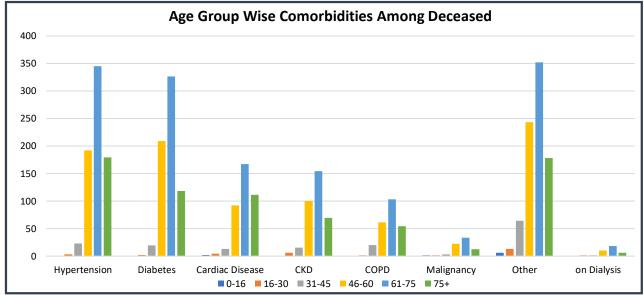
S. No.	Name of Testing Lab	Samples Tested	Method of Testing	Functional WEF
1	NICED	76,674	RT-PCR	Since Beginning
2	SSKM	83,091	RT-PCR	17-Mar
3	Medinipur MCH	74,755	RT-PCR	24-Mar
4	North Bengal MCH School of Tropical Medicine	96,202 46,530	RT-PCR	29-Mar
5 6	Apollo Hospital	9,769	RT-PCR RT-PCR	1-Apr
7	Tata Medical Centre	8,313	RT-PCR	6-Apr 6-Apr
8	Malda MCH	51,943	RT-PCR	8-Apr
9	Dr. Lal Pathlab	78,687	RT-PCR	17-Apr
10	Command Hospital	7,696	RT-PCR	17-Apr
11	CNCI	7,002	RT-PCR	22-Apr
12	RG Kar MCH	66,466	RT-PCR	24-Apr
13	SURAKSHA	40,538	RT-PCR	24-Apr
14	Murshidabad MCH	47,607	RT-PCR	26-Apr
15	Peerless	12,281	RT-PCR	30-Apr
16	Burdwan MCH	37,379	RT-PCR	6-May
17	MCH Kolkata	15,180	RT-PCR	8-May
18	NRS MCH	24,312	RT-PCR	12-May
19	Sanaka Hospitals	37,652	RT-PCR	12-May
20	Medica Hospital	31,773	RT-PCR	15-May
21	Bankura MCH	30,037	RT-PCR	22-May
22	Suri DH	21,845	RT-PCR	22-May
23	Coochbehar GMCH	3,414	RT-PCR	6-Jun
24	COMJNM Kalyani	20,617	RT-PCR	10-Jun
25	Desun Hospital	1,049	RT-PCR	17-Jun
26	RN Tagore Hospital	3,324	RT-PCR	24-Jun
27	Raigunj MCH	9,056	RT-PCR	26-Jun
28	Jagannath Gupta Institute of Medical Sciences	603	RT-PCR	6-Jul
29	ESI-Postgraduate Institute of Medical Science and Research	1,330	RT-PCR	16-Jul
30	Remedy Lifecare, Kolkata	611	RT-PCR	21-Jul
31	AMRI Salt Lake	3,497	CBNAAT	1-May
32	CMRI	2,565	CBNAAT	13-May
33	AMRI Dhakuria	6,965	TRUENAT	19-May
34	Asansol DH	1,128	TRUENAT	19-May
35	Jhargram DH	623	TRUENAT	19-May
36	Rampurhat MCH	5,203	TRUENAT	19-May
37 38	CNMCH Falakata SSH	3,096 2,184	TRUENAT TRUENAT	20-May
39	DH GMCH	2,184	TRUENAT	20-May 20-May
40	Balurghat DH	1,418	TRUENAT	22-May
41	Serampore DH	960	TRUENAT	25-May
42	Uluberia SSH	765	TRUENAT	27-May
43	Jangipur SDH	623	TRUENAT	27-May
44	Egra SDH	324	TRUENAT	27-May
45	COMSDH	1,107	CBNAAT	27-May
46	MR Bangur Hospital	238	TRUENAT	28-May
47	Chanchal SDH	268	TRUENAT	28-May
48	Biswa Bangla Krirangan COVID Hospital	1,462	TRUENAT	31-May
49	Purulia Govt. MCH	2,775	TRUENAT	3-Jun
50	Woodlands	866	CBNAAT	11-Jun
51	Alipurduar DH	1,044	TRUENAT	16-Jun
52	SRL Lab	1,400	CBNAAT	18-Jun
53	Basirhat DH	184	TRUENAT	19-Jun
54	Anandaloke Sonoscan, Siliguri	391	TRUENAT	27-Jun
55	Gangarampur SDH	329	CBNAAT	16-Jul
56	Contai SDH	246	TRUENAT	20-Jul
57	ILS hospital	141	TRUENAT	25-Jul
58	Uttar Latabari DH	69	TRUENAT	4-Aug
59	Nandigram SSH/DH	98	TRUENAT	4-Aug
60	Antigen Test done within the State	47,109	-	-
61	Samples Tested in Labs Outside the State	18,732	RT-PCR	-
L	TOTAL  vergge tests per CRNAAT and TRUFNAT machines are 32 per day and 16 per	10,54,509		

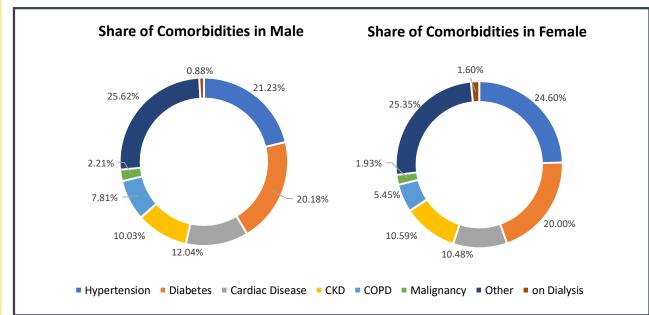
Note: Average tests per CBNAAT and TRUENAT machines are 32 per day and 16 per day respectively

#### WEST BENGAL COVID-19 HEALTH BULLETIN - 7th AUGUST 2020











#### 7WEST BENGAL COVID-19 HEALTH BULLETIN - 7th AUGUST 2020

>
Ь
SU
<u></u>
Z
¥

S. No	Equipment	Ordered by State Govt.	Received Yesterday	Total Received by State Govt.	Order Pending
1	PPEs	23.60 L	10,000	19.38 L	4.22 L
2	N95/FFP2 Masks	37.50 L	12,000	13.25 L	24.25 L
3	Regular Masks	49.50 L	20,000	45.85 L	3.65 L
4	Hand Sanitizers (In Ltrs.)	2.51 L	1,000	2,20,000	31,000
5	Gloves	39.50 L	20,000	34.55 L	4.95 L
6	Thermal Guns	20,000	NIL	20,000	NIL

XII

1. Dedicated COVID-19 Helpline: 1800 313 444 222

2. Direct Telemedicine Line: 033 23576001

033 40902929 3. Ambulance Service:

4. COVID Telemedicine App "Covid Telemedicine WB" on Google Play Store

These services include allocation of beds in Govt. hospitals and Safe Homes

Telemedicine for citizens at large and those in home isolation

Ambulance service includes guidance and provision of Govt. ambulance

5. Tele-Psychological counselling services have started since August 1<sup>st</sup>, 2020.

General Queries					
1	Α	Total Queries addressed in last 24 hours	3,985		
	В	Total Queries addressed till 6 <sup>th</sup> August	10,36,145		
Telemedicine					
2	Α	Total consultations given in last 24 hours	2,718		
	В	Total consultations given till 6 <sup>th</sup> August	48,128		
Ambulance Services					
3	Α	Ambulances assigned in last 24 hours	594		
	В	Total calls received in last 24 hours	612		
Tele-Psychological Counselling					
4	Α	Counselling given in last 24 hours	1,403		
	В	Counselling given till 6 <sup>th</sup> August	5,113		

#### **State Government Interventions:**

- Status of availability of beds for COVID positive patients in government and private hospitals is available at Health & FW Department's website: www.wbhealth.gov.in
- Safe Homes: An initiative by the Government of West Bengal for care and treatment of asymptomatic/mild symptomatic COVID patients for whom home isolation is not possible /advisable
- As per State Government advisory Satellite Health Facilities are being developed by private hospitals in close vicinity of their hospitals as separate health facility for treatment of asymptomatic/mild symptomatic COVID patients. This intervention is expected to free beds in the hospitals for serious patients.

All the guidelines and orders relating to Covid-19 are posted on www.wbhealth.gov.in

You can follow us on:

Facebook at: <a href="https://www.facebook.com/wbdhfw/">https://www.facebook.com/wbdhfw/</a>

Twitter at: https://twitter.com/wbdhfw