#### WEST BENGAL COVID-19 HEALTH BULLETIN - 10th JULY 2020

#### Active COVID-19 Cases as on 10th July: 8,881

COVID 19 STATUS	
19	
COVID	

S. No	Subject	Number
1	Total COVID-19 Cases till 9th July	25,911
2	New COVID-19 Cases on 10th July	1,198
3	Total COVID-19 Cases till 10th July (1+2)	27,109
4	Total Discharged	17,348 (+522)
5	Total Deaths as on 10 <sup>th</sup> July*	880 (+26)
6	Active COVID-19 Cases as on 10th July	8,881 (+650)
7	Discharge Rate (4/3)	63.99%

Note: All figures updated till 9AM, 10th July

#Daily increase/decrease with respect to previous day is shown as (+/-)

\*Complete analysis can be referred from **Section X**, (Page no. **5**)

-	-	
ш	П	
ш	П	

TESTING SNAPSHOT

S. No	Subject	Number
1	Samples Tested till 9 <sup>th</sup> July	5,83,328
2	Samples Tested on 10 <sup>th</sup> July	10,639
3	Total Number of Samples Tested till 10th July (1+2)	5,93,967
4	Tests per Million population	6,600
5	% of Positive Cases out of Samples Tested	4.56%
6	Total Testing Laboratories*	52
7	Testing Laboratories added this week	1
8	Testing Laboratories pending approval	1

<sup>\*</sup>Detailed breakup of these laboratories is given on Page 4

_	ı		_	
П	ı	ı	Ш	
П		Γ	П	
•	H	٠	•	

INFRASTRUCTURE DETAILS

S. No	Subject	Number
1	Total Number of Hospitals dedicated for treating COVID-19	80
2	Total Number of Govt. Hospitals dedicated for treating COVID-19	26
3	Total Number of Pvt. Hospitals requisitioned for treating COVID-19	54
4	Total Number of earmarked COVID-19 Beds	10,830
5	% Occupancy in COVID Beds	27.02%
6	Total ICU Beds in the COVID Hospitals	948
7	Total Number of Ventilators in the COVID Hospitals	395

Ī	١	1
ı	N	/

QUARANTINE DETAILS

	Institutional Quarantine					
1	Total Govt. Quarantine Centres	582				
2	Total number of people in Govt. Quarantine Centres	4,905				
3	Total number of people released from Govt. Quarantine Centres	1,00,356				
	Home Quarantine					
1	Total Home Quarantined People	3,47,973				
2	Total number of people currently in Home Quarantine	34,254				
3	Total number of people released from Home Quarantine Centres	3,13,719				
	Quarantine for Migrant Returnees*					
1	Total Quarantine Facilities	1,665				
2	Total number of returnees in Quarantine Centres	8,827				
3	Total number of workers released from Quarantine Centres	2,65,252				
Safe Homes						
1	Total Number of Safe Homes	106				
2	Total Number of Beds in Safe Homes	6,908				

257

Total Number of Patients in Safe Homes currently

<sup>\*</sup>State Govt has set-up special quarantine facilities for migrant workers returning via Shramik Trains



#### WEST BENGAL COVID-19 HEALTH BULLETIN - 10th JULY 2020

١	١	١		7	
١	١	7	1		

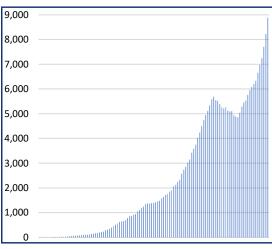
# DISTRICT SNAPSHOT#

1	2	3	4	5	6 = 3-4-5	7
S. No	District	Total Cases	Total Discharged	Total Deaths	Total Active Cases	Last Reported Case
1	Alipurduar	193 <sup>+2</sup>	186 <sup>+2</sup>	0	7	9-July
2	Coochbehar	318 <sup>+6</sup>	308 <sup>+3</sup>	0	10 <sup>+3</sup>	9-July
3	Darjeeling	764 <sup>+28</sup>	510 <sup>+23</sup>	12	242 <sup>+5</sup>	9-July
4	Kalimpong	56	52	1	3	3-July
5	Jalpaiguri	462 <sup>+4</sup>	355 <sup>+9</sup>	3	104 <sup>-5</sup>	9-July
6	Uttar Dinajpur	364 <sup>+14</sup>	299 <sup>+3</sup>	1	64 <sup>+11</sup>	9-July
7	Dakshin Dinajpur	299 <sup>+15</sup>	214	1	84 <sup>+15</sup>	9-July
8	Malda	1,051+49	661	7 <sup>+1</sup>	383 <sup>+48</sup>	9-July
9	Murshidabad	322 <sup>+13</sup>	237 <sup>+7</sup>	4	81 <sup>+6</sup>	9-July
10	Nadia	396 <sup>+10</sup>	309 <sup>+3</sup>	8	79 <sup>+7</sup>	9-July
11	Birbhum	326 <sup>+3</sup>	300	3	23 <sup>+3</sup>	9-July
12	Purulia	115	93+3	0	22 <sup>-3</sup>	8-July
13	Bankura	303 <sup>+6</sup>	246 <sup>+1</sup>	0	57 <sup>+5</sup>	9-July
14	Jhargram	25	25 <sup>+6</sup>	0	0-6	5-July
15	Paschim Medinipur	446 <sup>+9</sup>	368 <sup>+4</sup>	7	71 <sup>+5</sup>	9-July
16	Purba Medinipur	474 <sup>+5</sup>	336 <sup>+16</sup>	8 <sup>+1</sup>	130 <sup>-12</sup>	9-July
17	Purba Bardhaman	216 <sup>+5</sup>	168 <sup>+1</sup>	3	45 <sup>+4</sup>	9-July
18	Paschim Bardhaman	195 <sup>+22</sup>	136 <sup>+2</sup>	5	54 <sup>+20</sup>	9-July
19	Howrah	3,695 <sup>+130</sup>	2,527 <sup>+65</sup>	121+4	1,047 <sup>+61</sup>	9-July
20	Hooghly	1,418 <sup>+71</sup>	974 <sup>+15</sup>	29 <sup>+1</sup>	415 <sup>+55</sup>	9-July
21	North 24 Parganas	4,945 <sup>+328</sup>	2,742 <sup>+120</sup>	156 <sup>+6</sup>	2,047 <sup>+202</sup>	9-July
22	South 24 Parganas	1,918 <sup>+104</sup>	1,034+35	38	846 <sup>+69</sup>	9-July
23	Kolkata	8,742 <sup>+374</sup>	5,205 <sup>+204</sup>	470 <sup>+13</sup>	3,067 <sup>+157</sup>	9-July
24	Other State	66	63	3	0	6-Jun
	TOTAL	27,109 <sup>+1,198</sup>	17,348 <sup>+522</sup>	880 <sup>+26</sup>	8,881 <sup>+650</sup>	

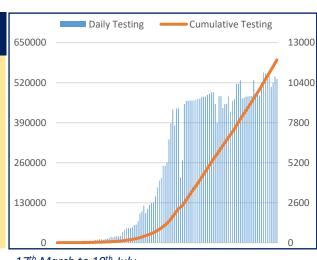
#District Wise data is subject to verification and may change
#Daily increase/decrease with respect to previous day is in superscript as +/- (Eg: +4)



DAILY CUMULATIVE ACTIVE COVID-19 CASES







17th March to 10th July



### WEST BENGAL COVID-19 HEALTH BULLETIN - 10th JULY 2020

VIII

				Regular Masks			
S. No.	Unit Name	PPE	N95/FFP2	Reusable	Disposable	Gloves	Sanitizer
				Mask	Mask		(In ltr.)
1	Alipurduar	11,800	12,650	13,400	68,400	43,700	3,042.0
2	Bankura	18,250	16,700	20,800	64,050	38,200	4,248.0
3	Birbhum	20,450	11,700	22,400	38,550	4,200	3,671.0
4	Bishnupur HD	7,350	14,400	33,100	67,750	57,500	3,761.0
5	Coochbehar	21,100	12,350	21,700	23,100	4,700	2,004.0
6	Dakshin Dinajpur	9,900	10,050	21,500	61,100	43,700	3,471.0
7	Darjeeling	19,250	16,150	22,900	24,200	6,700	4,098.0
8	Diamond Harbour HD	22,250	11,600	23,500	55,550	33,500	2,534.0
9	Hooghly	22,870	13,750	29,000	42,200	46,600	4,841.0
10	Howrah	51,950	32,000	35,780	82,050	97,200	4,231.0
11	Jalpaiguri	18,800	15,600	35,400	55,000	8,700	3,263.0
12	Jhargram	7,050	6,300	19,890	33,550	21,200	2,593.0
13	Kalimpong	10,150	11,300	19,000	34,550	8,200	2,870.5
14	Malda	16,100	12,200	26,000	52,100	57,700	5,201.0
15	Murshidabad	13,833	18,980	30,700	57,100	10,700	8,180.0
16	Nadia	33,570	15,240	33,800	70,050	68,200	3,831.0
17	North 24 Parganas	30,800	22,540	30,440	73,500	35,700	5,333.5
18	Basirhat HD	21,820	19,230	28,280	76,050	89,500	2,497.0
19	Paschim Bardhaman	19,150	13,900	17,580	31,000	51,400	1,257.0
20	Paschim Medinipur	11,650	18,300	28,590	54,050	58,200	3,635.0
21	Purba Bardhaman	23,650	17,600	23,800	57,050	60,200	4,593.0
22	Purba Medinipur	23,050	13,000	22,220	15,050	10,600	1,731.0
23	Nandigram HD	9,750	13,200	24,140	73,050	46,200	5,229.0
24	Purulia Purulia	24,450	14,500	38,200	65,550	51,700	5,371.0
25	Rampurhat HD	14,650	10,400	21,800	28,550	24,500	2,887.0
26	South 24 Parganas	16,750	12,800	20,900	40,050	21,200	1,641.0
27	Uttar Dinajpur	23,750	18,350	37,600	59,550	32,700	3,403.0
28	Bankura S MC&H	9,000	17,150	10,200	75,000	81,500	1,060.0
29	Coochbehar MC&H	8,800	6,900	11,600	29,000	39,000	1,892.0
30	NB MC&H	19,350	28,600	17,000	94,200	89,000	3,490.0
31	Diamond Harbour MC&H	8,800	9,500	9,600	67,000	75,500	1,498.0
32	Malda MC&H	10,300	22,800	11,100	93,000	98,500	2,418.0
33	Murshidabad MC&H	18,630	21,950	12,600	44,500	59,500	1,490.0
34	Bardhaman MC&H	12,400	14,600	17,500	72,000	85,500	2,098.0
35	Medinipur MC&H	20,700	20,300	24,100	98,500	71,500	4,298.0
36	Purulia MC&H	7,800	10,200	51,600	62,000	53,500	1,698.0
37	Rampurhat MC&H	13,400	11,400	15,600	26,500	28,500	5,898.0
38	Raiganj MC&H	7,600	6,400	9,100	22,000	24,500	890.0
39	JNM MC&H	11,500	12,500	17,000	35,000	13,500	1,272.0
40	Sagar Dutta MC&H	18,620	15,330	17,600	60,050	81,500	2,778.0
41	ID & BG Hospital	33,050	30,800	16,600	69,100	44,500	2,671.0
42	RG Kar MCH	24,850	30,000	15,800	145,050	151,700	3,807.0
43	NRS MCH	29,250	23,500	24,300	53,050	31,500	3,140.0
44	IPGMER & SSKMH	56,400	43,590	44,100	218,550	222,500	5,767.0
45	Medical College, Kolkata	59,450	49,000	18,800	113,050	166,500	3,512.0
46	CNMCH	32,350	24,800	19,150	99,500	18,500	2,972.0
47	Other Govt Dept/Institutions	196,426	172,260	142,158	390,026	424,752	27,783.3
48	Stock in hand-In Transit	605,443	112,670	267,431	1,135,382	324,158	37,140.9
	TOTAL	1,728,262	1,089,040	1,475,359	4,405,208	3,218,210	216,990.0
	· · · · · · · · · · · · · · · · · · · ·		_,000,040	_,-,,,,,,,	7,703,200	3,210,210	

<sup>\*</sup>In addition to State supply, local procurement is also done.

IX



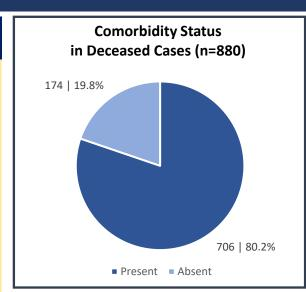
#### **Department of Health & Family Welfare** Govt. of West Bengal

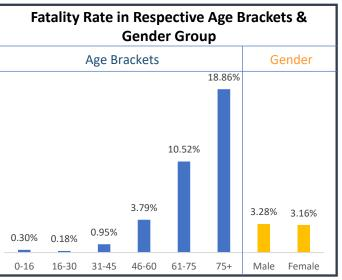
WEST BENGAL COVID-19 HEALTH BULLETIN - 10th JULY 2020 S. No. Name of Testing Lab Samples Tested | Method of Testing **Functional WEF** Since Beginning **NICED** 54,360 RT-PCR 1 2 **SSKM** 56,238 RT-PCR 17-Mar 3 Medinipur MCH 45,164 RT-PCR 24-Mar 4 North Bengal MCH 59,006 RT-PCR 29-Mar 5 School of Tropical Medicine 29,330 RT-PCR 1-Apr 6 **Apollo Hospital** 6,091 RT-PCR 6-Apr 7 **Tata Medical Centre** 5,761 RT-PCR 6-Apr 8 Malda MCH 39,387 RT-PCR 8-Apr 9 Dr. Lal Pathlab 47,316 RT-PCR 17-Apr 10 RT-PCR Command Hospital 17-Apr 4,654 11 **CNCI** 4,515 RT-PCR 22-Apr 12 **RG Kar MCH** 43,397 RT-PCR 24-Apr 13 **SURAKSHA** RT-PCR 28,686 24-Apr 14 Murshidabad MCH 26,976 RT-PCR 26-Apr 15 **Peerless** 4,388 RT-PCR 30-Apr 16 **Burdwan MCH** 23,116 RT-PCR 6-May MCH Kolkata 6,540 RT-PCR 17 8-May NRS MCH 18 RT-PCR 12-May 14,211 19 Sanaka Hospitals 26,482 RT-PCR 12-May Medica Hospital 20 12,710 RT-PCR 15-May 21 Bankura MCH 14,304 RT-PCR 22-May 22 Suri DH RT-PCR 22-May 9,686 23 COMJNM Kalyani 8,462 RT-PCR 10-Jun 24 17-Jun Desun Hospital 422 RT-PCR 25 **RN Tagore Hospital** 1,026 RT-PCR 24-Jun 26 Raiguni MCH 2,825 RT-PCR 26-Jun 27 Jagannath Gupta Institute of Medical Sciences RT-PCR 4-Jul 46 **CBNAAT** 

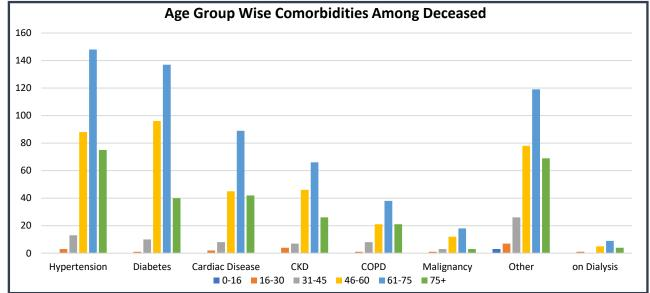
28 **AMRI Salt Lake** 1,850 1-May 29 **CMRI** 1,337 **CBNAAT** 13-May 30 AMRI Dhakuria 2,447 **TRUENAT** 19-May 19-May 31 Asansol DH 771 **TRUENAT** 32 Jhargram DH 343 **TRUENAT** 19-May 33 Rampurhat MCH 298 **TRUENAT** 19-May 34 **CNMCH** 1,092 **TRUENAT** 20-May 35 Falakata SSH 1,520 **TRUENAT** 20-May 36 DH GMCH 157 **TRUENAT** 20-May 37 **Balurghat DH** 927 **TRUENAT** 22-May 38 Serampore DH 589 **TRUENAT** 25-May 27-May 39 Uluberia SSH 422 **TRUENAT** 27-May 40 Jangipur SDH 307 **TRUENAT** 41 Egra SDH 177 **TRUENAT** 27-May 42 **COMSDH** 178 **CBNAAT** 27-May 28-May 43 MR Bangur Hospital 146 **TRUENAT** Chanchal SDH 44 111 TRUENAT 28-May 31-May 45 Biswa Bangla Krirangan COVID Hospital 832 **TRUENAT** 46 Purulia Govt. MCH 548 **TRUENAT** 3-Jun 47 Coochbehar GMCH 203 **CBNAAT** 6-Jun 48 Woodlands **CBNAAT** 11-Jun 162 49 Alipurduar DH 559 **TRUENAT** 16-Jun 50 SRL Lab 185 **CBNAAT** 18-Jun 51 Basirhat DH 60 **TRUENAT** 19-Jun Anandaloke Sonoscan, Siliguri 52 79 **TRUENAT** 27-Jun 53 Samples Tested in Labs Outside the State RT-PCR 3,568 **TOTAL** 5,93,967 Note: Average tests per CBNAAT and TRUENAT machines are 32 per day and 16 per day respectively

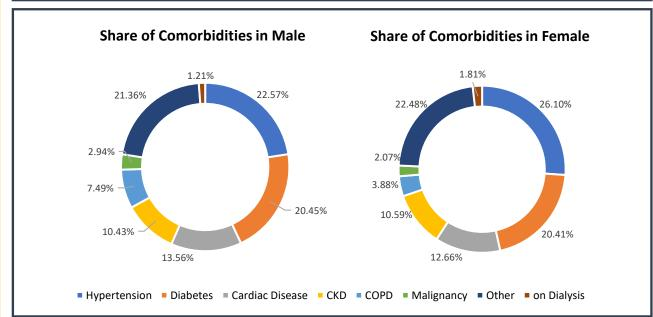


#### WEST BENGAL COVID-19 HEALTH BULLETIN - 10th JULY 2020











#### WEST BENGAL COVID-19 HEALTH BULLETIN - 10th JULY 2020

ΧI

**EQUIPMENT SUPPLY** 

S. No	Equipment	Ordered by State Govt.	Received Yesterday	Total Received by State Govt.	Order Pending
1	PPEs	23.60 L	10,000	16.57 L	7.03 L
2	N95/FFP2 Masks	37.50 L	10,000	9.93 L	27.57 L
3	Regular Masks	49.50 L	30,000	38.53 L	10.97 L
4	Hand Sanitizers (In Ltrs.)	2.01 L	200	1,99,200	1,800
5	Gloves	29.50 L	10,000	29.05 L	45,000
6	Thermal Guns	20,000	NIL	20,000	NIL

- XII
- Treatment is free for all patients in all Government Hospitals
- Govt has requisitioned private hospitals as COVID hospitals
- Govt reimburses these hospitals at already notified rates
- Status of availability of beds for COVID positive patients in government and private hospitals is available at Health & FW Department's website: www.wbhealth.gov.in
- Safe Homes: An initiative by the Government of West Bengal for care and treatment of asymptomatic/mild symptomatic COVID patients for whom home isolation is not possible /advisable
- As per State Government advisory Satellite Health Facilities are being developed by private hospitals in close vicinity of their hospitals as separate health facility for treatment of asymptomatic/mild symptomatic COVID patients. This intervention is expected to free beds in the hospitals for serious patients.

INTERVENTIONS STATE GOVT.

In the background of the COVID-19 outbreak, the general public is advised to adhere to health advisories issued by the State Government. All the guidelines and orders relating to Covid-19 are posted on www.wbhealth.gov.in

For COVID related queries call

24/7 Helpline: 1800 313 444 222 (Toll free);

033 2341 2600

Control Room: 033 2357 3636 / 1083 / 1085

You can follow us on:

Facebook at: <a href="https://www.facebook.com/wbdhfw/">https://www.facebook.com/wbdhfw/</a>

Twitter at: https://twitter.com/wbdhfw