

Active COVID-19 Cases as on 13th July: 11,279

S. No	Subject	Number
1	Total COVID-19 Cases till 12th July	30,013
2	New COVID-19 Cases on 13 th July	1,435
3	Total COVID-19 Cases till 13 th July (1+2)	31,448
4	Total Discharged	19,213 (+632)
5	Total Deaths as on 13 th July*	956 (+24)
6	Active COVID-19 Cases as on 13th July	11,279 (+779)
7	Discharge Rate (4/3)	61.09%

Note: All figures updated till 9AM, 13th July

#Daily increase/decrease with respect to previous day is shown as (+/-)

*Complete analysis can be referred from Section X, (Page no. 5)

S. No	Subject	Number
1	Samples Tested till 12 th July	6,17,079
2	Samples Tested on 13th July	10,359
3	Total Number of Samples Tested till 13 th July (1+2)	6,27,438
4	Tests per Million population	6,972
5	% of Positive Cases out of Samples Tested	5.01%
6	Total Testing Laboratories*	52
7	Testing Laboratories added this week	0
8	Testing Laboratories pending approval	1

*Detailed breakup of these laboratories is given on Page 4

S. No	Subject	Number			
1	Total Number of Hospitals dedicated for treating COVID-19				
2	Total Number of Govt. Hospitals dedicated for treating COVID-19	26			
3	Total Number of Pvt. Hospitals requisitioned for treating COVID-19	54			
4	Total Number of earmarked COVID-19 Beds	10,862			
5	% Occupancy in COVID Beds	28.48%			
6	Total ICU Beds in the COVID Hospitals	948			
7	Total Number of Ventilators in the COVID Hospitals	395			

	Institutional Quarantine						
1	1 Total Govt. Quarantine Centres						
2	2 Total number of people in Govt. Quarantine Centres						
3	Total number of people released from Govt. Quarantine Centres	1,01,167					
	Home Quarantine						
1	Total Home Quarantined People	3,59,825					
2	2 Total number of people currently in Home Quarantine						
3	Total number of people released from Home Quarantine Centres	3,31,395					
	Quarantine for Migrant Returnees*						
1	Total Quarantine Facilities	1,536					
2	Total number of returnees in Quarantine Centres	8,486					
3	Total number of workers released from Quarantine Centres	2,67,236					
	Safe Homes						
1	Total Number of Safe Homes	106					
2	Total Number of Beds in Safe Homes	6,908					
3	Total Number of Patients in Safe Homes currently	277					

*State Govt has set-up special quarantine facilities for migrant workers returning via Shramik Trains

COVID 19 STATUS

TESTING SNAPSHOT

INFRASTRUCTURE DETAILS

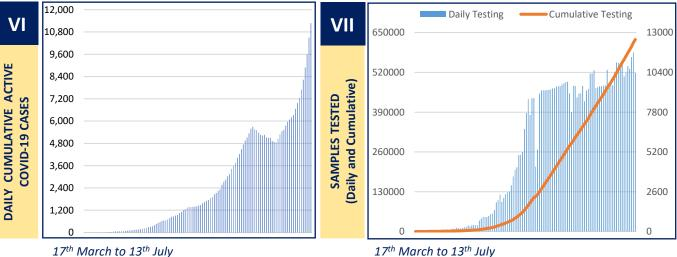
QUARANTINE DETAILS



	1	2	3	4	5	6 = 3-4-5	7
V	S. No	District	Total Cases	Total Discharged	Total Deaths	Total Active Cases	Last Reported Case
	1	Alipurduar	205	188 ⁺¹	0	17 ⁻¹	11-July
	2	Coochbehar	360 ⁺⁴	310 ⁺²	0	50 ⁺²	12-July
	3	Darjeeling	945 ⁺⁷³	587 ⁺²⁶	13	345 ⁺⁴⁷	12-July
	4	Kalimpong	57	55 ⁺¹	1	1-1	11-July
	5	Jalpaiguri	577 ⁺¹³	387 ⁺⁹	3	187 ⁺⁴	12-July
	6	Uttar Dinajpur	450 ⁺¹⁴	330 ⁺²¹	1	119 ⁻⁷	12-July
	7	Dakshin Dinajpur	369 ⁺³⁷	230 ⁺⁸	1	138 ⁺²⁹	12-July
	8	Malda	1,211 ⁺⁵⁶	804 ⁺⁴²	7	400 ⁺¹⁴	12-July
**	9	Murshidabad	377 ⁺²⁰	268 ⁺¹⁶	5	104 ⁺⁴	12-July
10 I	10	Nadia	436 ⁺¹⁰	331 ⁺⁹	8	97 ⁺¹	12-July
DISTRICT SNAPSHOT#	11	Birbhum	335 ⁺¹	308 ⁺²	3	24 ⁻¹	12-July
SNA	12	Purulia	116 ⁺¹	98 ⁺³	0	18-2	12-July
5	13	Bankura	324 ⁺⁸	259 ⁺²	0	65 ⁺⁶	12-July
STRI	14	Jhargram	25	25	0	0	5-July
Dig	15	Paschim Medinipur	498 ⁺²¹	383 ⁺⁷	9	106 ⁺¹⁴	12-July
	16	Purba Medinipur	565 ⁺¹⁸	369 ⁺⁵	8	188 ⁺¹³	12-July
	17	Purba Bardhaman	271 ⁺⁴⁹	178	3	90 ⁺⁴⁹	12-July
	18	Paschim Bardhaman	218 ⁺¹²	151 ⁺¹	6 ⁺¹	61 ⁺¹⁰	12-July
	19	Howrah	4,120 ⁺¹⁶⁸	2,744 ⁺⁶⁵	129 ⁺²	1,247 ⁺¹⁰¹	12-July
	20	Hooghly	1,582 ⁺⁵⁴	1,077 ⁺²⁰	31 ⁺²	474 ⁺³²	12-July
	21	North 24 Parganas	5,992 ⁺³⁶³	3,130 ⁺¹³⁰	172 ⁺⁸	2,690 ⁺²²⁵	12-July
	22	South 24 Parganas	2,323 ⁺⁹⁵	1,216 ⁺⁸¹	44 ⁺¹	1,063 ⁺¹³	12-July
	23	Kolkata	10,026 ⁺⁴¹⁸	5,722 ⁺¹⁸¹	509 ⁺¹⁰	3,795 ⁺²²⁷	12-July
	24	Other State	66	63	3	0	6-Jun
		TOTAL	31,448 ^{+1,435}	19,213 ⁺⁶³²	956 ⁺²⁴	11,279 ⁺⁷⁷⁹	

#District Wise data is subject to verification and may change

#Daily increase/decrease with respect to previous day is in superscript as +/- (Eg: +4)





Department of Health & Family Welfare Govt. of West Bengal

WEST BENGAL COVID-19 HEALTH BULLETIN - 13th JULY 2020

					Regular Masks			
VIII	S. No.	Unit Name	PPE	N95/FFP2	Reusable	Disposable	Gloves	Sanitizer
					Mask	Mask		(In ltr.)
	1	Alipurduar	11,800	12,650	13,400	68,400	43,700	3,042.0
	2	Bankura	18,250	16,700	20,800	64,050	38,200	4,248.0
	3	Birbhum	20,450	11,700	22,400	38,550	4,200	3,671.0
	4	Bishnupur HD	7,350	14,400	33,100	67,750	57,500	3,761.0
	5	Coochbehar	21,100	12,350	21,700	23,100	4,700	2,004.0
	6	Dakshin Dinajpur	9,900	10,050	21,500	61,100	43,700	3,471.0
	7	Darjeeling	19,250	16,150	22,900	24,200	6,700	4,098.0
	8	Diamond Harbour HD	22,250	11,600	23,500	55,550	33,500	2,534.0
	9	Hooghly	22,870	13,750	29,000	42,200	46,600	4,941.0
	10	Howrah	51,950	32,000	35,780	82,050	100,200	4,531.0
	11	Jalpaiguri	18,800	15,600	35,400	55,000	8,700	3,263.0
	12	Jhargram	7,050	6,300	19,890	33,550	21,200	2,593.0
	13	Kalimpong	10,150	11,300	19,000	34,550	8,200	2,870.5
	14	Malda	16,100	12,200	26,000	52,100	57,700	5,201.0
	15	Murshidabad	13,833	18,980	30,700	57,100	10,700	8,180.0
	16	Nadia	33,570	15,240	33,800	70,050	68,200	3,831.0
Ξ	17	North 24 Parganas	30,800	22,540	30,440	73,500	35,700	5,433.5
≥T	18	Basirhat HD	21,820	19,230	28,280	76,050	89,500	2,497.0
ILA	19	Paschim Bardhaman	19,150	13,900	17,580	31,000	51,400	1,257.0
JNIT WISE EQUIPMENT SUPPLY (CUMULATIVE)	20	Paschim Medinipur	11,650	18,300	28,590	54,050	58,200	3,635.0
C	21	Purba Bardhaman	23,650	17,600	23,800	57,050	60,200	4,593.0
۲ ۲	22	Purba Medinipur	23,050	13,000	22,220	15,050	10,600	1,731.0
Idd	23	Nandigram HD	9,750	13,200	24,140	73,050	46,200	5,229.0
SU	24	Purulia	24,450	14,500	38,200	65,550	51,700	5,371.0
NT	25	Rampurhat HD	14,650	10,400	21,800	28,550	24,500	2,887.0
E E	26	South 24 Parganas	16,750	12,800	20,900	40,050	21,200	1,641.0
UIP	27	Uttar Dinajpur	23,750	18,350	37,600	59,550	32,700	3,403.0
ğ	28	Bankura S MC&H	9,000	17,150	10,200	75,000	81,500	1,060.0
SE	29	Coochbehar MC&H	8,800	6,900	11,600	29,000	39,000	1,892.0
Ž	30	NB MC&H	19,350	28,600	17,000	94,200	89,000	3,490.0
L.	31	Diamond Harbour MC&H	8,800	9,500	9,600	67,000	75,500	1,498.0
5	32	Malda MC&H	10,300	22,800	11,100	93,000	98,500	2,418.0
	33	Murshidabad MC&H	18,630	21,950	12,600	44,500	64,500	1,490.0
	34	Bardhaman MC&H	12,400	14,600	17,500	72,000	85,500	2,098.0
	35	Medinipur MC&H	20,700	20,300	24,100	98,500	71,500	4,298.0
	36	Purulia MC&H	7,800	10,200	51,600	62,000	53,500	1,698.0
	37	Rampurhat MC&H	13,400	11,400	15,600	26,500	28,500	5,898.0
	38	Raiganj MC&H	7,600	6,400	9,100	22,000	24,500	890.0 1,272.0
	39	JNM MC&H	11,500	12,500	17,000	35,000	13,500	
	40	Sagar Dutta MC&H	18,620	15,330 30,800	17,600	60,050	81,500	2,778.0
		ID & BG Hospital	33,050	-	16,600	69,100	44,500	2,671.0
	42 43	RG Kar MCH NRS MCH	24,850 29,250	30,000 23,500	15,800 24,300	145,050 53,050	151,700 31,500	3,807.0 3,140.0
	43	IPGMER & SSKMH						
	44	Medical College, Kolkata	56,400 59,450	43,590 49,000	44,100 18,800	218,550 113,050	222,500 166,500	5,767.0 3,512.0
	45		32,350	24,800	19,150	99,500	18,500	2,972.0
	40	Other Govt Dept/Institutions	206,326	176,810	143,558	391,726	435,502	2,972.0
	47	Stock in hand-In Transit	626,543	138,120	306,031	1,183,682	355,408	36,910.9
			1,759,262	1,119,040	1,515,359	4,455,208	3,268,210	217,590.2
	L	Idition to State supply local prosurance			2,22,023	т,тЈЈ,200	3,200,210	217,330.2

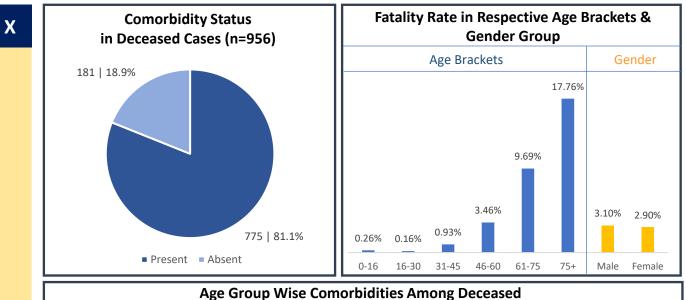
*In addition to State supply, local procurement is also done.

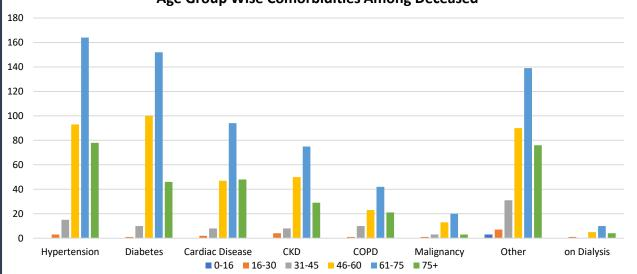


IX	S. No.	Name of Testing Lab	Samples Tested		
	1	NICED	56,339	RT-PCR	Since Beginning
	2	SSKM	58,181	RT-PCR	17-Mar
	3	Medinipur MCH	47,355	RT-PCR	24-Mar
	4	North Bengal MCH	61,541	RT-PCR	29-Mar
	5	School of Tropical Medicine	30,351	RT-PCR	1-Apr
	6	Apollo Hospital	6,464	RT-PCR	6-Apr
	7	Tata Medical Centre	5,994	RT-PCR	6-Apr
	8	Malda MCH	40,594	RT-PCR	8-Apr
	9	Dr. Lal Pathlab	51,136	RT-PCR	17-Apr
	10	Command Hospital	4,972	RT-PCR	17-Apr
	11	CNCI	4,802	RT-PCR	22-Apr
	12	RG Kar MCH	45,982	RT-PCR	24-Apr
	13	SURAKSHA	29,840	RT-PCR	24-Apr
	14	Murshidabad MCH	28,836	RT-PCR	26-Apr
	15	Peerless	5,120	RT-PCR	30-Apr
	16	Burdwan MCH	24,721	RT-PCR	6-May
	17	MCH Kolkata	6,873	RT-PCR	8-May
	18	NRS MCH	15,291	RT-PCR	12-May
	19	Sanaka Hospitals	26,866	RT-PCR	12-May
	20	Medica Hospital	13,973	RT-PCR	15-May
	21	Bankura MCH	15,351	RT-PCR	22-May
	22	Suri DH	10,722	RT-PCR	22-May
	23	COMJNM Kalyani	9,755	RT-PCR	10-Jun
BS	24	Desun Hospital	452	RT-PCR	17-Jun
IAI	25	RN Tagore Hospital	1,302	RT-PCR	24-Jun
5 S	26	Raigunj MCH	3,401	RT-PCR	26-Jun
DETAILS OF TESTING LABS	27	Jagannath Gupta Institute of Medical Sciences	60	RT-PCR	4-Jul
Ĕ	28	AMRI Salt Lake	2,037	CBNAAT	1-May
Ъ	29	CMRI	1,440	CBNAAT	13-May
LS (30	AMRI Dhakuria	2,763	TRUENAT	19-May
IAI	31	Asansol DH	811	TRUENAT	19-May
E	32	Jhargram DH	364	TRUENAT	19-May
_	33	Rampurhat MCH	337	TRUENAT	19-May
	34	CNMCH	1,139	TRUENAT	20-May
	35	Falakata SSH	1,569	TRUENAT	20-May
	36	DH GMCH	176	TRUENAT	20-May
	37	Balurghat DH	1,002	TRUENAT	22-May
	38	Serampore DH	645	TRUENAT	25-May
	39	Uluberia SSH	461	TRUENAT	27-May
	40	Jangipur SDH	332	TRUENAT	27-May
	41	Egra SDH	189	TRUENAT	27-May
	42	COMSDH	194	CBNAAT	27-May
	43	MR Bangur Hospital	158	TRUENAT	28-May
	44	Chanchal SDH	124	TRUENAT	28-May
	45	Biswa Bangla Krirangan COVID Hospital	856	TRUENAT	31-May
	46	Purulia Govt. MCH	590	TRUENAT	3-Jun
	47	Coochbehar GMCH	216	CBNAAT	6-Jun
	48	Woodlands	196	CBNAAT	11-Jun
	49	Alipurduar DH	610	TRUENAT	16-Jun
	50	SRL Lab	211	CBNAAT	18-Jun
	51	Basirhat DH	67	TRUENAT	19-Jun
	52	Anandaloke Sonoscan, Siliguri	95	TRUENAT	27-Jun
	52				
	53	Samples Tested in Labs Outside the State	4,582	RT-PCR	-

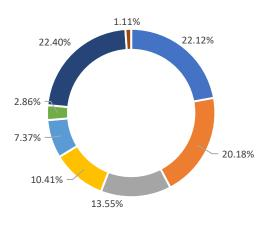
Note: Average tests per CBNAAT and TRUENAT machines are 32 per day and 16 per day respectively



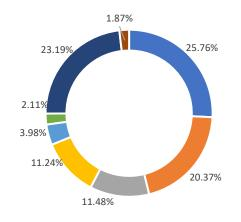




Share of Comorbidities in Male



Share of Comorbidities in Female



■ Hypertension ■ Diabetes ■ Cardiac Disease ■ CKD ■ COPD ■ Malignancy ■ Other ■ on Dialysis



XII

STATE GOVT. NTERVENTIONS

WEST BENGAL COVID-19 HEALTH BULLETIN - 13th JULY 2020

XI	S. No	Equipment	Ordered by State Govt.	Received Yesterday	Total Received by State Govt.	Order Pending
>.	1	PPEs	23.60 L	11,000	16.88 L	6.72 L
SUPPLY	2	N95/FFP2 Masks	37.50 L	8,000	10.23 L	27.27 L
EQUIPMENT SI	3	Regular Masks	49.50 L	25,000	39.43 L	10.07 L
	4	Hand Sanitizers (In Ltrs.)	2.01 L	200	1,99,800	1,200
	5	Gloves	39.50 L	20,000	29.55 L	9.95 L
	6	Thermal Guns	20,000	NIL	20,000	NIL

- Treatment is free for all patients in all Government Hospitals
 - Govt has requisitioned private hospitals as COVID hospitals
 - Govt reimburses these hospitals at already notified rates
 - Status of availability of beds for COVID positive patients in government and private hospitals is available at Health & FW Department's website: <u>www.wbhealth.gov.in</u>
- Safe Homes : An initiative by the Government of West Bengal for care and treatment of asymptomatic/mild symptomatic COVID patients for whom home isolation is not possible /advisable
- As per State Government advisory Satellite Health Facilities are being developed by private hospitals in close vicinity of their hospitals as separate health facility for treatment of asymptomatic/mild symptomatic COVID patients. This intervention is expected to free beds in the hospitals for serious patients.

In the background of the COVID-19 outbreak, the general public is advised to adhere to health advisories issued by the State Government. All the guidelines and orders relating to Covid-19 are posted on <u>www.wbhealth.gov.in</u> For COVID related queries call 24/7 Helpline: 1800 313 444 222 (Toll free); 033 2341 2600 Control Room: 033 2357 3636 / 1083 / 1085 You can follow us on : Facebook at: <u>https://www.facebook.com/wbdhfw/</u> Twitter at: <u>https://twitter.com/wbdhfw</u>