

## WEST BENGAL COVID-19 HEALTH BULLETIN - 16th JUNE 2020

COVID 19 STATUS

| S. No | Subject   | Number       |
|-------|---|--------------|
| 1     | Total COVID-19 Cases Confirmed till 15 <sup>th</sup> June | 11,494       |
| 2     | New COVID-19 Cases Confirmed on 16th June                 | 415          |
| 3     | Total COVID-19 Cases Confirmed till 16th June (1+2)       | 11,909       |
| 4     | Total Discharged  | 6,028 (+534) |
| 5     | Total Deaths as on 16th June*                             | 495 (+10)    |
| 6     | Active COVID-19 Cases as on 16th June                     | 5,386 (-129) |
| 7     | Discharge Rate (4/3)                                      | 50.61%       |

Note: All figures updated till 9AM, 16th June

#Daily increase/decrease with respect to previous day is shown as (+/-)

\*Complete analysis can be referred from **Section X**, (Page no. **5**)

| Ш                |  |
|------------------|--|
| TESTING SNAPSHOT |  |

| S. No | Subject   | Number   |
|-------|---|----------|
| 1     | Samples Tested till 15th June                       | 3,43,242 |
| 2     | Samples Tested on 16 <sup>th</sup> June             | 8,512    |
| 3     | Total Number of Samples Tested till 16th June (1+2) | 3,51,754 |
| 4     | Tests per Million population                        | 3,908    |
| 5     | % of Positive Cases out of Samples Tested           | 3.39%    |
| 6     | Total Testing Laboratories*                         | 45       |
| 7     | Testing Laboratories added this week                | 2        |
| 8     | Testing Laboratories pending approval               | 1        |

<sup>\*</sup>Detailed breakup of these laboratories is given in the following page

| I              | Ш       |
|----------------|---------|
| INFRASTRUCTURE | DETAILS |

| S. No | Subject  | Number |
|-------|--|--------|
| 1     | Total Number of Hospitals dedicated for treating COVID-19          | 77     |
| 2     | Total Number of Govt. Hospitals dedicated for treating COVID-19    | 24     |
| 3     | Total Number of Pvt. Hospitals requisitioned for treating COVID-19 | 53     |
| 4     | Total Number of earmarked COVID-19 Beds                            | 10,105 |
| 5     | % Occupancy in COVID Beds  | 21.93% |
| 6     | Total ICU Beds in the COVID Hospitals                              | 948    |
| 7     | Total Number of Ventilators in the COVID Hospitals                 | 395    |

| П | N /   |  |
|---|-------|--|
| П | ~ /   |  |
| П | - 1// |  |
| L |       |  |
|   |       |  |

| ഗ  |
|----|
| _  |
| =  |
| ◂  |
| _  |
| ш  |
|    |
| _  |
| ш  |
| 7  |
| =  |
| F  |
| 7  |
| >  |
| ◂  |
| 2  |
| ₹  |
| ヿ  |
| ┛. |
| o  |
|    |

| Institutional Quarantine          |   |          |  |  |  |
|-----------------------------------|---|----------|--|--|--|
| 1                                 | Total Govt. Quarantine Centres                                | 582      |  |  |  |
| 2                                 | Total number of people in Govt. Quarantine Centres            | 12,237   |  |  |  |
| 3                                 | Total number of people released from Govt. Quarantine Centres | 84,701   |  |  |  |
|                                   | Home Quarantine   |          |  |  |  |
| 1                                 | Total Home Quarantined People                                 | 2,80,963 |  |  |  |
| 2                                 | Total number of people currently in Home Quarantine           | 1,52,724 |  |  |  |
| 3                                 | Total number of people released from Home Quarantine Centres  | 1,28,239 |  |  |  |
| Quarantine for Migrant Returnees* |   |          |  |  |  |
| 1                                 | Total Quarantine Facilities                                   | 9,763    |  |  |  |
| 2                                 | Total number of returnees in Quarantine Centres               | 85,343   |  |  |  |
| 3                                 | Total number of workers released from Quarantine Centres      | 1,59,017 |  |  |  |

<sup>\*</sup>State Govt has set-up special quarantine facilities for migrant workers returning via Shramik Trains



#### WEST BENGAL COVID-19 HEALTH BULLETIN - 16th JUNE 2020

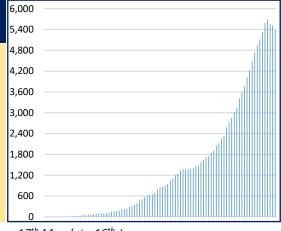
| 1/ |  |
|----|--|
| V  |  |

# DISTRICT SNAPSHOT#

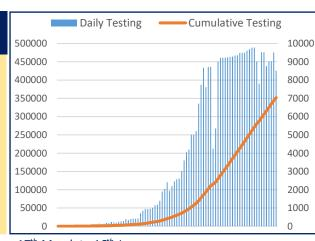
| 1     | 2                 | 3                      | 4                     | 5                  | 6 = 3-4-5             | 7                     |
|-------|-------------------|------------------------|-----------------------|--------------------|-----------------------|-----------------------|
| S. No | District          | Total Cases            | Total<br>Discharged   | Total Deaths       | Total Active<br>Cases | Last Reported<br>Case |
| 1     | Alipurduar        | 74                     | 33 <sup>+2</sup>      | 0                  | 41 <sup>-2</sup>      | 14-Jun                |
| 2     | Coochbehar        | 282 <sup>+18</sup>     | 212 <sup>+1</sup>     | 0                  | 70 <sup>+17</sup>     | 15-Jun                |
| 3     | Darjeeling        | 220 <sup>+1</sup>      | 106+13                | 4                  | 110 <sup>-12</sup>    | 15-Jun                |
| 4     | Kalimpong         | 46 <sup>+1</sup>       | 24 <sup>+8</sup>      | 1                  | 21 <sup>-7</sup>      | 15-Jun                |
| 5     | Jalpaiguri        | 239 <sup>+5</sup>      | 92 <sup>+15</sup>     | 0                  | 147 <sup>-10</sup>    | 15-Jun                |
| 6     | Uttar Dinajpur    | 228 <sup>+1</sup>      | 201 <sup>+1</sup>     | 0                  | 27                    | 15-Jun                |
| 7     | Dakshin Dinajpur  | 81 <sup>+2</sup>       | 35                    | 0                  | 46 <sup>+2</sup>      | 15-Jun                |
| 8     | Malda             | 331 <sup>+10</sup>     | 192                   | 0                  | 139 <sup>+10</sup>    | 15-Jun                |
| 9     | Murshidabad       | 176 <sup>+2</sup>      | 115 <sup>+1</sup>     | 3                  | 58 <sup>+1</sup>      | 15-Jun                |
| 10    | Nadia             | 208 <sup>+8</sup>      | 104+14                | 4                  | 100 <sup>-6</sup>     | 15-Jun                |
| 11    | Birbhum           | 267 <sup>+13</sup>     | 218                   | 1                  | 48 <sup>+13</sup>     | 15-Jun                |
| 12    | Purulia           | 86 <sup>+1</sup>       | 84                    | 0                  | 2 <sup>+1</sup>       | 15-Jun                |
| 13    | Bankura           | 182 <sup>+2</sup>      | 88                    | 0                  | 94 <sup>+2</sup>      | 15-Jun                |
| 14    | Jhargram          | 19                     | 11                    | 0                  | 8                     | 14-Jun                |
| 15    | Paschim Medinipur | 309 <sup>+9</sup>      | 174 <sup>+103</sup>   | 2                  | 133 <sup>-94</sup>    | 15-Jun                |
| 16    | Purba Medinipur   | 228 <sup>+15</sup>     | 99 <sup>+3</sup>      | 2                  | 127 <sup>+12</sup>    | 15-Jun                |
| 17    | Purba Bardhaman   | 140 <sup>+1</sup>      | 109                   | 0                  | 31 <sup>+1</sup>      | 15-Jun                |
| 18    | Paschim Bardhaman | 110                    | 61 <sup>+1</sup>      | 2                  | 47 <sup>-1</sup>      | 14-Jun                |
| 19    | Howrah            | 1,798 <sup>+40</sup>   | 986 <sup>+206</sup>   | 65 <sup>+2</sup>   | 747 <sup>-168</sup>   | 15-Jun                |
| 20    | Hooghly           | 710 <sup>+15</sup>     | 444 <sup>+10</sup>    | 14                 | 252 <sup>+5</sup>     | 15-Jun                |
| 21    | North 24 Parganas | 1,689 <sup>+70</sup>   | 874 <sup>+72</sup>    | 77 <sup>+3</sup>   | 738 <sup>-5</sup>     | 15-Jun                |
| 22    | South 24 Parganas | 474 <sup>+31</sup>     | 174 <sup>+22</sup>    | 16 <sup>+1</sup>   | 284 <sup>+8</sup>     | 15-Jun                |
| 23    | Kolkata           | 3,946 <sup>+170</sup>  | 1,548 <sup>+62</sup>  | 301 <sup>+4</sup>  | 2,097 <sup>+104</sup> | 15-Jun                |
| 24    | Other State       | 66                     | 44                    | 3                  | 19                    | 6-Jun                 |
|       | TOTAL             | 11,909 <sup>+415</sup> | 6,028 <sup>+534</sup> | 495 <sup>+10</sup> | 5,386 <sup>-129</sup> |                       |

#District Wise data is subject to verification and may change #Daily increase/decrease with respect to previous day is in superscript as +/- (Eg: +4)









17th March to 16th June

17<sup>th</sup> March to 16<sup>th</sup> June



#### WEST BENGAL COVID-19 HEALTH BULLETIN - 16th JUNE 2020

VIII

|        | WEST BEINGAL COVID           |               |          |           |            | JINE ZUZ  |           |
|--------|------------------------------|---------------|----------|-----------|------------|-----------|-----------|
|        |                              | Regular Masks |          |           |            |           |           |
| S. No. | Unit Name                    | PPE           | N95/FFP2 | Reusable  | Disposable | Gloves    | Sanitizer |
|        |                              |               | •        | Mask      | Mask       |           | (In ltr.) |
| 1      | Alipurduar                   | 8,300         | 9,150    | 8,400     | 58,400     | 37,700    | 2,442.0   |
| 2      | Bankura                      | 13,250        | 12,700   | 17,800    | 50,050     | 26,200    | 3,548.0   |
| 3      | Birbhum                      | 15,950        | 10,500   | 16,400    | 33,550     | 4,200     | 3,371.0   |
| 4      | Bishnupur HD                 | 6,850         | 10,700   | 26,100    | 55,750     | 46,500    | 3,261.0   |
| 5      | Coochbehar                   | 16,100        | 8,750    | 16,700    | 23,100     | 4,700     | 1,404.0   |
| 6      | Dakshin Dinajpur             | 7,400         | 5,550    | 15,500    | 41,100     | 35,700    | 2,671.0   |
| 7      | Darjeeling                   | 11,250        | 11,350   | 19,900    | 24,200     | 6,700     | 3,498.0   |
| 8      | Diamond Harbour HD           | 19,750        | 8,600    | 19,500    | 46,550     | 27,500    | 2,334.0   |
| 9      | Hooghly                      | 17,870        | 10,250   | 19,000    | 29,200     | 29,600    | 4,141.0   |
| 10     | Howrah                       | 39,450        | 27,000   | 29,780    | 59,050     | 70,200    | 3,131.0   |
| 11     | Jalpaiguri                   | 16,300        | 12,600   | 30,400    | 48,000     | 8,700     | 3,063.0   |
| 12     | Jhargram                     | 6,550         | 5,300    | 14,890    | 26,050     | 13,200    | 1,993.0   |
| 13     | Kalimpong                    | 8,150         | 8,300    | 13,000    | 28,050     | 6,200     | 2,670.5   |
| 14     | Malda                        | 13,100        | 9,700    | 19,000    | 39,100     | 51,700    | 4,501.0   |
| 15     | Murshidabad                  | 12,833        | 15,480   | 22,700    | 50,100     | 10,700    | 8,180.0   |
| 16     | Nadia                        | 27,570        | 11,240   | 26,800    | 55,050     | 55,200    | 3,331.0   |
| 17     | North 24 Parganas            | 25,000        | 18,040   | 29,440    | 73,500     | 35,700    | 5,333.5   |
| 18     | Basirhat HD                  | 14,320        | 15,230   | 23,280    | 61,050     | 75,500    | 1,997.0   |
| 19     | Paschim Bardhaman            | 15,150        | 10,400   | 11,580    | 22,000     | 41,400    | 1,257.0   |
| 20     | Paschim Medinipur            | 8,150         | 14,300   | 20,590    | 42,050     | 45,200    | 3,035.0   |
| 21     | Purba Bardhaman              | 19,150        | 13,100   | 20,800    | 47,050     | 49,200    | 3,593.0   |
| 22     | Purba Medinipur              | 19,550        | 10,000   | 18,220    | 15,050     | 10,600    | 1,731.0   |
| 23     | Nandigram HD                 | 8,250         | 9,700    | 20,140    | 63,050     | 41,700    | 4,479.0   |
| 24     | Purulia                      | 19,450        | 11,000   | 28,200    | 55,550     | 43,700    | 4,771.0   |
| 25     | Rampurhat HD                 | 10,650        | 7,400    | 14,800    | 21,550     | 19,500    | 2,087.0   |
| 26     | South 24 Parganas            | 12,750        | 9,800    | 18,900    | 32,050     | 17,200    | 1,641.0   |
| 27     | Uttar Dinajpur               | 19,750        | 14,350   | 32,600    | 47,550     | 30,700    | 2,603.0   |
| 28     | Bankura S MC&H               | 7,500         | 14,150   | 10,200    | 56,000     | 59,500    | 1,060.0   |
| 29     | Coochbehar MC&H              | 6,800         | 5,900    | 9,600     | 25,000     | 28,000    | 1,592.0   |
| 30     | NB MC&H                      | 15,850        | 21,100   | 16,000    | 69,200     | 64,000    | 2,790.0   |
| 31     | Diamond Harbour MC&H         | 8,300         | 7,500    | 9,600     | 49,000     | 58,500    | 1,298.0   |
| 32     | Malda MC&H                   | 8,300         | 16,300   | 10,100    | 71,000     | 75,500    | 1,918.0   |
| 33     | Murshidabad MC&H             | 14,630        | 16,450   | 12,600    | 35,500     | 47,500    | 1,190.0   |
| 34     | Bardhaman MC&H               | 10,400        | 12,100   | 17,500    | 53,000     | 60,500    | 1,898.0   |
| 35     | Medinipur MC&H               | 16,700        | 15,300   | 22,600    | 79,500     | 55,500    | 3,298.0   |
| 36     | Purulia MC&H                 | 6,300         | 8,700    | 51,600    | 56,000     | 44,500    | 1,398.0   |
| 37     | Rampurhat MC&H               | 10,400        | 7,900    | 14,600    | 26,500     | 14,500    | 4,798.0   |
| 38     | Raiganj MC&H                 | 6,100         | 5,400    | 9,100     | 19,000     | 14,500    | 890.0     |
| 39     | JNM MC&H                     | 8,000         | 10,000   | 15,000    | 35,000     | 11,500    | 1,072.0   |
| 40     | Sagar Dutta MC&H             | 16,620        | 12,330   | 15,600    | 55,050     | 66,500    | 2,378.0   |
| 41     | ID & BG Hospital             | 33,050        | 26,800   | 16,600    | 43,100     | 24,500    | 2,071.0   |
| 42     | RG Kar MCH                   | 23,850        | 24,500   | 15,800    | 110,050    | 111,700   | 2,907.0   |
| 43     | NRS MCH                      | 26,250        | 17,500   | 20,300    | 35,050     | 6,500     | 2,740.0   |
| 44     | IPGMER & SSKMH               | 48,400        | 34,590   | 37,100    | 177,550    | 186,500   | 4,067.0   |
| 45     | Medical College, Kolkata     | 46,450        | 38,000   | 18,800    | 82,050     | 139,500   | 2,912.0   |
| 46     | CNMCH                        | 29,350        | 21,300   | 19,150    | 85,500     | 7,500     | 2,472.0   |
| 47     | Other Govt Dept/Institutions | 176,526       | 142,840  | 118,058   | 322,426    | 364,352   | 23,117.3  |
| 48     | Stock in hand-In Transit     | 468,643       | 29,890   | 139,031   | 1,412,982  | 407,058   | 55,856.9  |
|        | TOTAL                        | 1,401,262     | 799,040  | 1,153,359 | 4,046,208  | 2,693,210 | 207,790.0 |

<sup>\*</sup>In addition to State supply, local procurement is also done.



## WEST BENGAL COVID-19 HEALTH BULLETIN - 16th JUNE 2020

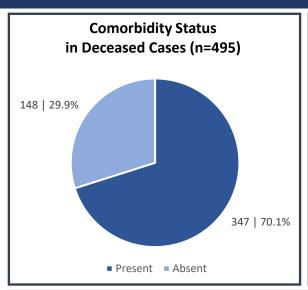
IX

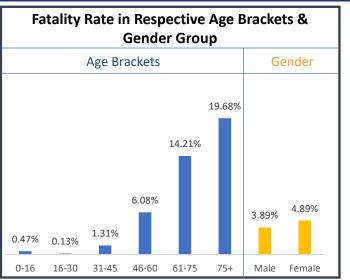
| S. No.   | Name of Testing Lab                                       | Samples Tested | Method of Testing | Functional WEF  |
|----------|---|----------------|-------------------|-----------------|
| 1        | NICED   | 34,423         | RT-PCR            | Since Beginning |
| 2        | SSKM  | 39,150         | RT-PCR            | 17-Mar          |
| 3        | Medinipur MCH   | 30,627         | RT-PCR            | 24-Mar          |
| 4        | North Bengal MCH  | 44,952         | RT-PCR            | 29-Mar          |
| 5        | School of Tropical Medicine                               | 19,991         | RT-PCR            | 1-Apr           |
| 6        | Apollo Hospital   | 3,207          | RT-PCR            | 6-Apr           |
| 7        | Tata Medical Centre                                       | 4,250          | RT-PCR            | 6-Apr           |
| 8        | Malda MCH   | 26,568         | RT-PCR            | 8-Apr           |
| 9        | Dr. Lal Pathlab   | 22,788         | RT-PCR            | 17-Apr          |
| 10       | Command Hospital  | 2,295          | RT-PCR            | 17-Apr          |
| 11       | CNCI  | 2,533          | RT-PCR            | 22-Apr          |
| 12       | RG Kar MCH  | 24,407         | RT-PCR            | 24-Apr          |
| 13       | SURAKSHA  | 15,780         | RT-PCR            | 24-Apr          |
| 14       | Murshidabad MCH   | 15,113         | RT-PCR            | 26-Apr          |
| 15       | Peerless  | 809            | RT-PCR            | 30-Apr          |
| 16       | Burdwan MCH   | 11,218         | RT-PCR            | 6-May           |
| 17       | MCH Kolkata   | 1,307          | RT-PCR            | 8-May           |
| 18       | NRS MCH   | 7,020          | RT-PCR            | 12-May          |
| 19       | Sanaka Hospitals  | 23,563         | RT-PCR            | 12-May          |
| 20       | Medica Hospital   | 5,039          | RT-PCR            | 15-May          |
| 21       | Bankura MCH   | 5,969          | RT-PCR            | 22-May          |
| 22       | Suri DH   | 1,575          | RT-PCR            | 22-May          |
| 23       | COMJNM Kalyani  | 1,087          | RT-PCR            | 10-Jun          |
| 24       | AMRI Salt Lake  | 630            | CBNAAT            | 1-May           |
| 25       | CMRI  | 387            | CBNAAT            | 13-May          |
| 26       | Raigunj MCH   | 699            | TRUENAT           | 17-May          |
| 27       | AMRI Dhakuria   | 847            | TRUENAT           | 19-May          |
| 28       | Asansol DH  | 410            | TRUENAT           | 19-May          |
| 29       | Jhargram DH   | 166            | TRUENAT           | 19-May          |
| 30       | Rampurhat MCH   | 94             | TRUENAT           | 19-May          |
| 31       | CNMCH   | 619            | TRUENAT           | 20-May          |
| 32       | Falakata SSH  | 1,111          | TRUENAT           | 20-May          |
| 33       | DH GMCH   | 43             | TRUENAT           | 20-May          |
| 34       | Balurghat DH  | 456            | TRUENAT           | 22-May          |
| 35       | Serampore DH  | 235            | TRUENAT           | 25-May          |
| 36       | Uluberia SSH  | 161            | TRUENAT           | 27-May          |
| 37       | Jangipur SDH  | 95             | TRUENAT           | 27-May          |
| 38       | Egra SDH  | 69             | TRUENAT           | 27-May          |
| 39       | COMSDH  | 136            | CBNAAT            | 27-May          |
| 40       | MR Bangur Hospital  | 83             | TRUENAT           | 28-May          |
| 41       | Chanchal SDH  | 39             | TRUENAT           | 28-May          |
| 42       | Biswa Bangla Krirangan COVID Hospital                     | 501            | TRUENAT           | 31-May          |
| 43       | Purulia Govt. MCH   | 224            | TRUENAT           | 3-Jun           |
| 44       | Coochbehar GMCH   | 129            | CBNAAT            | 6-Jun           |
| 45       | Woodlands   | 12             | CBNAAT            | 11-Jun          |
| 46       | Metropolis Healthcare Ltd.*                               | 662            | RT-PCR            | 30-May          |
| 47       | Medinova (Vijaya Diagnostic, Telengana)*                  | 215            | RT-PCR            | 10-Jun          |
| 48       | Oncquest Lab*   | 38             | RT-PCR            | 11-Jun          |
| 49       | Hybrinomics Life Science and Diagnostics LLP, Bengaluru * | 1              | RT-PCR            | 14-Jun          |
| 50       | Max lab, New Delhi *                                      | 1              | RT-PCR            | 14-Jun          |
| 51       | SRL Reference lab Gurgaon reference lab, Gurugram *       | 2              | RT-PCR            | 14-Jun          |
| 52       | Star Imaging Path Lab Pvt Ltd, New Delhi *                | 1              | RT-PCR            | 14-Jun          |
| 53       | Strand Life Sciences, Gurugram *                          | 1              | RT-PCR            | 14-Jun          |
| 54       | Suburban Diagnostics India Pvt Ltd, Mumbai *              | 3              | RT-PCR            | 14-Jun          |
| 55       | Thyrocare Technologies Ltd , Navi Mumbai *                | 9              | RT-PCR            | 14-Jun          |
| 56       | Meedivision Scan & Diagnostic Research Centre, Kochi *    | 3              | RT-PCR            | 15-Jun          |
| 57       | Supratech Micropath Lab, Ahmedabad *                      | 1              | RT-PCR            | 15-Jun          |
| "        | TOTAL   | 351,754        | NI I CN           | 25 3411         |
| <u> </u> | IVIAL   | 331,134        |                   |                 |

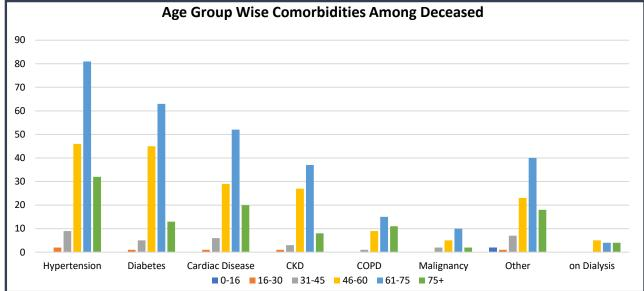


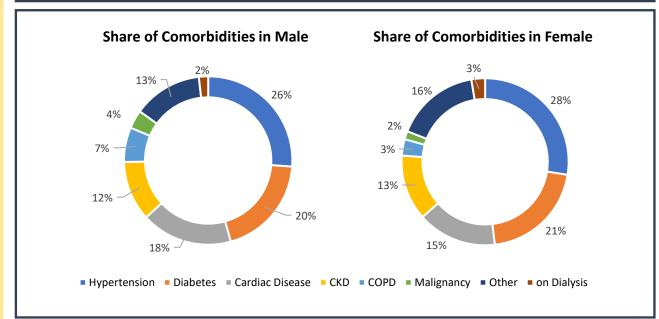
#### WEST BENGAL COVID-19 HEALTH BULLETIN - 16th JUNE 2020













#### WEST BENGAL COVID-19 HEALTH BULLETIN - 16th JUNE 2020

| ·  |  |
|----|--|
| _^ |  |
|    |  |

**EQUIPMENT SUPPLY** 

| S. No | Equipment                  | Ordered by<br>State Govt. | Received<br>Yesterday | Total Received<br>by State Govt. | Order<br>Pending |
|-------|----------------------------|---------------------------|-----------------------|----------------------------------|------------------|
| 1     | PPEs                       | 23.60 L                   | 15,000                | 13.30 L                          | 10.30 L          |
| 2     | N95/FFP2 Masks             | 37.50 L                   | 20,000                | 7.03 L                           | 30.47 L          |
| 3     | Regular Masks              | 49.50 L                   | 15,000                | 31.72 L                          | 17.78 L          |
| 4     | Hand Sanitizers (In Ltrs.) | 2.01 L                    | 2,000                 | 1.90 L                           | 11,000           |
| 5     | Gloves                     | 29.50 L                   | 30,000                | 23.80 L                          | 5.70 L           |
| 6     | Thermal Guns               | 20,000                    | NIL                   | 20,000                           | NIL              |

XII

- Treatment is free for all patients in all Government Hospitals Govt has requisitioned private hospitals as COVID hospitals
- Govt reimburses these hospitals at already notified rates
- Govt has instituted a Cabinet Committee for better management of the COVID-19 crisis, chaired by Dr. Amit Mitra, and co-chaired by Shri Partha Chatterjee
- Govt has notified Medical College and Hospital, Kolkata as a full-fledged tertiary level COVID Hospital
- Govt has also notified KPC Medical College & Hospital, Kolkata as the 69th dedicated COVID Hospital in the state for specialized COVID treatment

In the background of the Covid-19 outbreak, the general public is advised to adhere to health advisories issued by the State Government. All the guidelines and orders relating to Covid-19 are posted on www.wbhealth.gov.in

For COVID related queries call

24/7 Helpline: 1800 313 444 222 (Toll free);

033 2341 2600

Control Room: 033 2357 3636 / 1083 / 1085

You can follow us on:

Facebook at: <a href="https://www.facebook.com/wbdhfw/">https://www.facebook.com/wbdhfw/</a>

Twitter at: <a href="https://twitter.com/wbdhfw">https://twitter.com/wbdhfw</a>

**NTERVENTIONS**