

#### Active COVID-19 Cases as on 27th June: 5,293

S. No	Subject	Number
1	Total COVID-19 Cases till 26th June	16,190
2	New COVID-19 Cases on 27th June	521
3	Total COVID-19 Cases till 27 <sup>th</sup> June (1+2)	16,711
4	Total Discharged	10,789 (+254)
5	Total Deaths as on 27 <sup>th</sup> June*	629 (+13)
6	Active COVID-19 Cases as on 27 <sup>th</sup> June	5,293 (+254)
7	Discharge Rate (4/3)	64.56%

*Note:* All figures updated till 9AM, 27<sup>th</sup> June

#Daily increase/decrease with respect to previous day is shown as (+/-)

\*Complete analysis can be referred from Section X, (Page no. 5)

S. No	Subject	Number
1	Samples Tested till 26 <sup>th</sup> June	4,48,795
2	Samples Tested on 27th June	9,548
3	Total Number of Samples Tested till 27 <sup>th</sup> June (1+2)	4,58,343
4	Tests per Million population	5,093
5	% of Positive Cases out of Samples Tested	3.65%
6	Total Testing Laboratories*	50
7	Testing Laboratories added this week	1
8	Testing Laboratories pending approval	1

\*Detailed breakup of these laboratories is given on Page 4

S. No	Subject	Number			
1	Total Number of Hospitals dedicated for treating COVID-19 78				
2	Total Number of Govt. Hospitals dedicated for treating COVID-19 2				
3	Total Number of Pvt. Hospitals requisitioned for treating COVID-19	53			
4	Total Number of earmarked COVID-19 Beds	10,472			
5	% Occupancy in COVID Beds	21.83%			
6	Total ICU Beds in the COVID Hospitals	948			
7	Total Number of Ventilators in the COVID Hospitals	395			

	Institutional Quarantine						
1	Total Govt. Quarantine Centres	582					
2	Total number of people in Govt. Quarantine Centres	7,181					
3	Total number of people released from Govt. Quarantine Centres	94,993					
	Home Quarantine						
1	Total Home Quarantined People	3,07,483					
2	Total number of people currently in Home Quarantine						
3	Total number of people released from Home Quarantine Centres	2,23,192					
	Quarantine for Migrant Returnees*						
1	Total Quarantine Facilities	4,518					
2	Total number of returnees in Quarantine Centres	27,492					
3	Total number of workers released from Quarantine Centres	2,34,287					
	Safe Homes						
1	Total Number of Safe Homes	106					
2	Total Number of Beds in Safe Homes	6,908					
3	3 Total Number of Patients in Safe Homes currently 467						

\*State Govt has set-up special quarantine facilities for migrant workers returning via Shramik Trains

COVID 19 STATUS

Π

TESTING SNAPSHOT

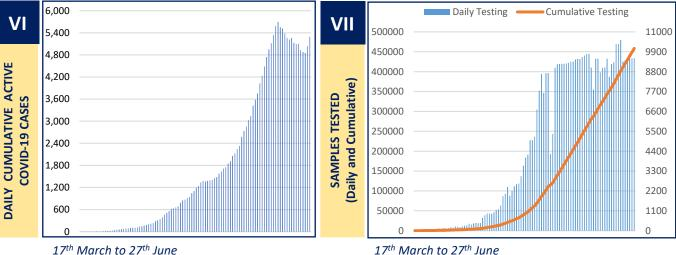
INFRASTRUCTURE DETAILS



V	1	2	3	4	5	6 = 3-4-5	7
	S. No	District	Total Cases	Total Discharged	Total Deaths	Total Active Cases	Last Reported Case
	1	Alipurduar	179 <sup>+1</sup>	93 <sup>+1</sup>	0	86	26-Jun
	2	Coochbehar	298 <sup>+7</sup>	289 <sup>+8</sup>	0	9 <sup>-1</sup>	26-Jun
	3	Darjeeling	421 <sup>+12</sup>	222 <sup>+7</sup>	9	190 <sup>+5</sup>	26-Jun
	4	Kalimpong	52	45 <sup>+1</sup>	1	6 <sup>-1</sup>	20-Jun
	5	Jalpaiguri	329 <sup>+3</sup>	244 <sup>+1</sup>	0	85 <sup>+2</sup>	26-Jun
	6	Uttar Dinajpur	279	226	1	52	25-Jun
	7	Dakshin Dinajpur	180	100+3	0	80 <sup>-3</sup>	25-Jun
	8	Malda	533 <sup>+20</sup>	330	1 <sup>+1</sup>	202 <sup>+19</sup>	26-Jun
#	9	Murshidabad	222 <sup>+2</sup>	173	3	46 <sup>+2</sup>	26-Jun
101	10	Nadia	295	201 <sup>+5</sup>	5	89 <sup>-5</sup>	25-Jun
DISTRICT SNAPSHOT <sup>#</sup>	11	Birbhum	296 <sup>+4</sup>	270	2	24 <sup>+4</sup>	26-Jun
SNA	12	Purulia	87	86	0	1	17-Jun
<u>L</u>	13	Bankura	237 <sup>+5</sup>	180	0	57 <sup>+5</sup>	26-Jun
STR	14	Jhargram	19	19	0	0	14-Jun
Ö	15	Paschim Medinipur	355 <sup>+1</sup>	305	4	46 <sup>+1</sup>	26-Jun
	16	Purba Medinipur	306 <sup>+2</sup>	229 <sup>+7</sup>	4	73 <sup>-5</sup>	26-Jun
	17	Purba Bardhaman	163 <sup>+2</sup>	142 <sup>+4</sup>	0	21 <sup>-2</sup>	26-Jun
	18	Paschim Bardhaman	133 <sup>+3</sup>	105	3	25 <sup>+3</sup>	26-Jun
	19	Howrah	2,481 <sup>+106</sup>	1,701 <sup>+33</sup>	91 <sup>+2</sup>	689 <sup>+71</sup>	26-Jun
	20	Hooghly	911 <sup>+29</sup>	670 <sup>+4</sup>	21 <sup>+1</sup>	220 <sup>+24</sup>	26-Jun
	21	North 24 Parganas	2,545 <sup>+117</sup>	1,553 <sup>+49</sup>	97 <sup>+4</sup>	895 <sup>+64</sup>	26-Jun
	22	South 24 Parganas	922 <sup>+66</sup>	424 <sup>+22</sup>	25	473 <sup>+44</sup>	26-Jun
	23	Kolkata	5,402 <sup>+141</sup>	3,123 <sup>+109</sup>	359 <sup>+5</sup>	1,920 <sup>+27</sup>	26-Jun
	24	Other State	66	59	3	4	6-Jun
		TOTAL	16,711 <sup>+521</sup>	10,789 <sup>+254</sup>	629 <sup>+13</sup>	5,293 <sup>+254</sup>	

#District Wise data is subject to verification and may change

#Daily increase/decrease with respect to previous day is in superscript as +/- (Eg: +4)





## Department of Health & Family Welfare Govt. of West Bengal

# WEST BENGAL COVID-19 HEALTH BULLETIN - 27th JUNE 2020

					Regular Masks			_
VIII	S. No.	Unit Name	PPE	N95/FFP2	Reusable	Disposable	Gloves	Sanitizer
					Mask	Mask		(In ltr.)
	1	Alipurduar	9,800	11,150	10,400	63,400	42,700	2,942.0
	2	Bankura	15,250	14,700	17,800	56,050	33,200	4,048.0
	3	Birbhum	17,950	11,000	17,400	33,550	4,200	3,571.0
	4	Bishnupur HD	6,850	13,200	30,100	59,750	54,500	3,561.0
	5	Coochbehar	18,100	11,250	18,700	23,100	4,700	1,804.0
	6	Dakshin Dinajpur	8,900	8,050	18,500	51,100	40,700	3,171.0
	7	Darjeeling	14,250	13,350	19,900	24,200	6,700	3,898.0
	8	Diamond Harbour HD	21,250	10,600	20,500	47,550	28,500	2,334.0
	9	Hooghly	19,370	12,250	24,000	32,200	39,600	4,641.0
	10	Howrah	49,450	30,500	32,780	72,050	95,200	4,131.0
	11	Jalpaiguri	16,300	14,100	32,400	48,000	8,700	3,063.0
	12	Jhargram	6,550	5,800	16,890	30,050	16,200	2,293.0
	13	Kalimpong	9,650	9,800	16,000	31,050	8,200	2,870.5
	14	Malda	14,100	11,700	23,000	44,100	53,700	4,901.0
	15	Murshidabad	12,833	17,980	23,700	50,100	10,700	8,180.0
	16	Nadia	30,570	13,740	30,800	65,050	62,200	3,831.0
E)	17	North 24 Parganas	27,800	20,540	29,440	73,500	35,700	5,333.5
Ę	18	Basirhat HD	18,820	17,230	26,280	68,050	83,500	2,397.0
ILA	19	Paschim Bardhaman	16,650	11,900	12,580	29,000	49,400	1,257.0
Ъ	20	Paschim Medinipur	10,150	16,300	23,590	47,050	51,200	3,435.0
S	21	Purba Bardhaman	20,650	15,100	21,800	52,050	56,200	4,393.0
<u>۲</u>	22	Purba Medinipur	20,050	11,500	20,220	15,050	10,600	1,731.0
Idd	23	Nandigram HD	9,750	11,700	23,140	65,050	44,200	4,879.0
SU	24	Purulia	21,450	13,500	33,200	60,550	46,700	5,071.0
L	25	Rampurhat HD	12,150	8,900	17,800	23,550	24,500	2,487.0
<b>N</b>	26	South 24 Parganas	15,250	12,300	18,900	33,050	17,200	1,641.0
d D	27	Uttar Dinajpur	20,750	16,350	34,600	49,550	30,700	3,103.0
EQ	28	Bankura S MC&H	8,500	15,650	10,200	65,000	71,500	1,060.0
UNIT WISE EQUIPMENT SUPPLY (CUMULATIVE)	29	Coochbehar MC&H	8,300	6,900	11,600	25,000	31,000	1,792.0
N	30	NB MC&H	17,350	24,600	17,000	79,200	77,000	3,290.0
LI I	31	Diamond Harbour MC&H	8,300	9,000	9,600	59,000	70,500	1,498.0
5	32	Malda MC&H	8,800	19,300	11,100	83,000	88,500	2,218.0
	33	Murshidabad MC&H	16,630	18,950	12,600	39,500	52,500	1,490.0
	34	Bardhaman MC&H	11,900	14,100	17,500	64,000	75,500	2,098.0
	35	Medinipur MC&H	18,700	17,800	22,600	90,500	64,500	3,998.0
	36	Purulia MC&H	7,300	10,200	51,600	57,000	47,500	1,598.0
	37	Rampurhat MC&H	11,900	10,400	15,600	26,500	18,500	5,398.0
	38	Raiganj MC&H	7,100	6,400	9,100	19,000	19,500	890.0
	39	JNM MC&H	9,500	12,500	17,000	35,000	12,500	1,272.0
	40	Sagar Dutta MC&H	17,620	13,330	15,600	55,050	76,500	2,778.0
	41	ID & BG Hospital	33,050	30,800	16,600	64,100	42,500	2,671.0
	42	RG Kar MCH	24,850	28,500	15,800	130,050	136,700	3,607.0
	43	NRS MCH	29,250	22,000	24,300	45,050	16,500	3,140.0
	44	IPGMER & SSKMH	52,400	40,590	39,100	198,550	206,500	5,167.0
	45	Medical College, Kolkata	52,450	45,000	18,800	98,050	150,500	2,912.0
	46	CNMCH	31,350	23,300	19,150	91,500	12,500	2,772.0
	47	Other Govt Dept/Institutions	190,326	167,040	140,058	364,426	403,252	27,017.3
	48	Stock in hand-In Transit	566,043	65,190	161,031	1,247,982	304,658	42,656.9
		TOTAL	1,596,262	966,040	1,270,359	4,185,208	2,938,210	214,290.2

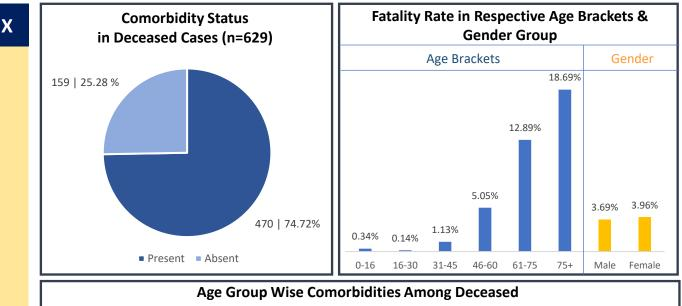
\*In addition to State supply, local procurement is also done.

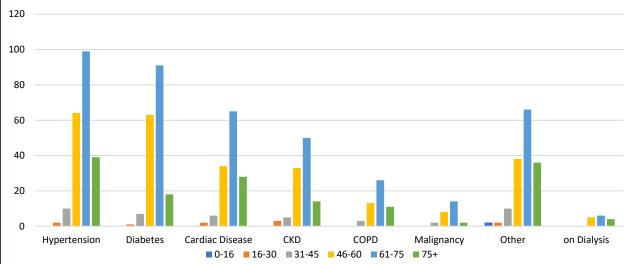


	S. No.	Name of Testing Lab	Samples Tested	Method of Testing	Functional WEF
IX	1 1	NICED	44,594	RT-PCR	Since Beginning
	2	SSKM	46,201	RT-PCR	17-Mar
	3	Medinipur MCH	36,309	RT-PCR	24-Mar
	4	North Bengal MCH	49,433	RT-PCR	24-Mar
	5	School of Tropical Medicine		RT-PCR	1-Apr
	6	Apollo Hospital	24,472	RT-PCR	•
	7	Tata Medical Centre	4,375		6-Apr
			4,757	RT-PCR	6-Apr
	8	Malda MCH	33,938	RT-PCR	8-Apr
	9	Dr. Lal Pathlab	33,778	RT-PCR	17-Apr
	10 11	Command Hospital CNCI	3,241	RT-PCR	17-Apr
			3,357	RT-PCR	22-Apr
	12	RG Kar MCH	30,955	RT-PCR	24-Apr
	13	SURAKSHA	23,620	RT-PCR	24-Apr
	14	Murshidabad MCH	20,058	RT-PCR	26-Apr
	15	Peerless	1,783	RT-PCR	30-Apr
	16	Burdwan MCH	16,889	RT-PCR	6-May
	17	MCH Kolkata	4,550	RT-PCR	8-May
	18	NRS MCH	10,518	RT-PCR	12-May
	19	Sanaka Hospitals	25,428	RT-PCR	12-May
	20	Medica Hospital	7,831	RT-PCR	15-May
	21	Bankura MCH	9,700	RT-PCR	22-May
	22	Suri DH	4,757	RT-PCR	22-May
BS	23	COMJNM Kalyani	4,539	RT-PCR	10-Jun
DETAILS OF TESTING LABS	24	Desun Hospital	163	RT-PCR	17-Jun
<b>B</b> Z	25	RN Tagore Hospital	159	RT-PCR	24-Jun
STI	26	Raigunj MCH	867	RT-PCR	26-Jun
Ħ	27	AMRI Salt Lake	1,042	CBNAAT	1-May
ö	28	CMRI	782	CBNAAT	13-May
ILS	29	AMRI Dhakuria	1,354	TRUENAT	19-May
ETA	30	Asansol DH	611	TRUENAT	19-May
ā	31	Jhargram DH	238	TRUENAT	19-May
	32	Rampurhat MCH	215	TRUENAT	19-May
	33	СММСН	972	TRUENAT	20-May
	34	Falakata SSH	1,380	TRUENAT	20-May
	35	DH GMCH	103	TRUENAT	20-May
	36	Balurghat DH	666	TRUENAT	22-May
	37	Serampore DH	392	TRUENAT	25-May
	38	Uluberia SSH	273	TRUENAT	27-May
	39	Jangipur SDH	176	TRUENAT	27-May
	40	Egra SDH	120	TRUENAT	27-May
	41	COMSDH	144	CBNAAT	27-May
	42	MR Bangur Hospital	115	TRUENAT	28-May
	43	Chanchal SDH	65	TRUENAT	28-May
	44	Biswa Bangla Krirangan COVID Hospital	725		31-May
	45	Purulia Govt. MCH	380		3-Jun
	46	Coochbehar GMCH	152	CBNAAT	6-Jun
	47	Woodlands	49 353		11-Jun
	48 49	Alipurduar DH			16-Jun
	49 50	SRL Lab Basirhat DH	64		18-Jun
	-				19-Jun
	51	Samples Tested in Labs Outside the State	1,679	RT-PCR	-
		TOTAL	4,58,343		

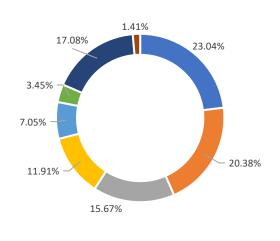
Note: Average tests per CBNAAT and TRUENAT machines are 32 per day and 16 per day respectively



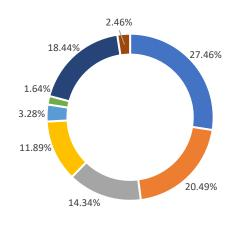




Share of Comorbidities in Male



#### Share of Comorbidities in Female



Hypertension Diabetes Cardiac Disease CKD COPD Malignancy Other on Dialysis



XII

STATE GOVT. NTERVENTIONS

### WEST BENGAL COVID-19 HEALTH BULLETIN - 27th JUNE 2020

XI	S. No	Equipment	Ordered by State Govt.	Received Yesterday	Total Received by State Govt.	Order Pending
EQUIPMENT SUPPLY	1	PPEs	23.60 L	14,000	15.25 L	8.35 L
	2	N95/FFP2 Masks	37.50 L	10,000	8.70 L	28.80 L
	3	Regular Masks	49.50 L	20,000	34.28 L	15.22 L
	4	Hand Sanitizers (In Ltrs.)	2.01 L	200	1,96,500	4,500
	5	Gloves	29.50 L	20,000	26.25 L	3.25 L
	6	Thermal Guns	20,000	NIL	20,000	NIL

- Treatment is free for all patients in all Government Hospitals
  - Govt has requisitioned private hospitals as COVID hospitals
  - Govt reimburses these hospitals at already notified rates
  - Status of availability of beds for COVID positive patients in government and private hospitals is available at Health & FW Department's website: <u>www.wbhealth.gov.in</u>
  - Safe Homes : An initiative by the Government of West Bengal for care and treatment of asymptomatic/mild symptomatic COVID patients for whom home isolation is not possible /advisable
  - As per State Government advisory Satellite Health Facilities are being developed by private hospitals in close vicinity of their hospitals as separate health facility for treatment of asymptomatic/mild symptomatic COVID patients. This intervention is expected to free beds in the hospitals for serious patients.

In the background of the Covid-19 outbreak, the general public is advised to adhere to health advisories issued by the State Government. All the guidelines and orders relating to Covid-19 are posted on <u>www.wbhealth.gov.in</u> For COVID related queries call 24/7 Helpline: 1800 313 444 222 (Toll free); 033 2341 2600 Control Room: 033 2357 3636 / 1083 / 1085 You can follow us on : Facebook at: <u>https://www.facebook.com/wbdhfw/</u> Twitter at: <u>https://twitter.com/wbdhfw</u>