

Department of Health & Family Welfare Govt. of West Bengal

WEST BENGAL COVID-19 HEALTH BULLETIN - 28th MAY 2020

1	S. No	S. No Subject					
	1	Total COVID-19 Cases Confirmed till 27th May	4,192				
COVID 19 STATUS	2	New COVID-19 Cases Confirmed on 28 th May					
	3	Total COVID-19 Cases Confirmed till 28th May (1+2)	4,536				
	4	Total Discharged	1,668 (+90)				
	5	Total Deaths due to COVID-19	223 (+6)				
	6	Total Deaths due to Comorbidity	72				
	7	Active COVID-19 Cases as on 28th May	2,573 (+248)				
	8	Discharge Rate (4/3)	36.77%				

Note: All figures updated till 9AM, 28th May

*Daily increase/decrease with respect to previous day is shown as (+/-)

Ш	S. No	Subject				
	1	Samples Tested till 27 th May	1,66,513			
TESTING SNAPSHOT	2	Samples Tested on 28 th May				
	3	Total Number of Samples Tested till 28th May (1+2)	1,75,769			
	4	Tests per Million population	1,953			
	5	% of Positive Cases out of Samples Tested	2.58%			
	6	Total Testing Laboratories*	38			
	7	Testing Laboratories added this week	8			
-	8	Testing Laboratories pending approval	1			

*Detailed breakup of these laboratories is given in the following page

111	S. No	S. No Subject				
Ш	1	Total Number of Hospitals dedicated for treating COVID-19	69			
ш	2	Total Number of Govt. Hospitals dedicated for treating COVID-19	16			
RUCTURE	3	Total Number of Pvt. Hospitals requisitioned for treating COVID-19				
	4	Total Number of earmarked COVID-19 Beds	8,785			
ASTF DET,	5	% Occupancy in COVID Beds	17.94%			
INFRASTI Det	6	Total ICU Beds in the COVID Hospitals	920			
=	7	Total Number of Ventilators in the COVID Hospitals	392			

				Total		\/		
S. No	Equipment	hy State	Received	Received			1	
	4.1.	Govt.	Yesterday	by State Govt.	Pending		2	T
1	PPEs	18.60 L	14,000	10.33 L	8.27 L	10		
2	N95/FFP2 Masks	32.50 L	30,000	4.62 L	27.88 L	ETAILS	3	
3	Regular	49 50 1	25 000	29 18 I	20 32 1	Ä		-
		13.30 2	23,000	25.10 2	20.32 2	Ę	1	'
4	Hand Sanitizers (In Ltrs.)	1,81,500	2,000	1.57 L	24,500	QUARAN	2	
5	Gloves	29.50 L	30,000	19.20 L	10.30 L			-
6	Thermal Guns	20,000	NIL	20,000	NIL		3	
	2 3 4	1 PPEs 2 N95/FFP2 Masks 3 Regular Masks 4 Sanitizers (In Ltrs.) 5 Gloves 6 Thermal	S. No Equipment Govt. by State Govt. 1 PPEs 18.60 L 2 N95/FFP2 Masks 32.50 L 3 Regular Masks 49.50 L 4 Sanitizers (In Ltrs.) 1,81,500 5 Gloves 29.50 L 6 Thermal 20,000	S. No Equipment Govt. by State Govt. Yesterday 1 PPEs 18.60 L 14,000 2 N95/FFP2 Masks 32.50 L 30,000 3 Regular Masks 49.50 L 25,000 4 Sanitizers (In Ltrs.) 1,81,500 2,000 5 Gloves 29.50 L 30,000 6 Thermal 20,000 NII	S. No Equipment Govt. by State Govt. Received Yesterday Received by State Govt. 1 PPEs 18.60 L 14,000 10.33 L 2 N95/FFP2 Masks 32.50 L 30,000 4.62 L 3 Regular Masks 49.50 L 25,000 29.18 L 4 Sanitizers (In Ltrs.) 1,81,500 2,000 1.57 L 5 Gloves 29.50 L 30,000 19.20 L 6 Thermal 20.000 NII 20.000	S. No Equipment Ordered by State Govt. Received Yesterday Received by State Govt. Order Pending Pending 1 PPEs 18.60 L 14,000 10.33 L 8.27 L 2 N95/FFP2 Masks 32.50 L 30,000 4.62 L 27.88 L 3 Regular Masks 49.50 L 25,000 29.18 L 20.32 L 4 Sanitizers (In Ltrs.) 1,81,500 2,000 1.57 L 24,500 5 Gloves 29.50 L 30,000 19.20 L 10.30 L 6 Thermal 20,000 NII 20,000 NII	S. No Equipment Ordered by State Govt. Received by State Govt. Received by State Govt. Size of State Govt. Pending Govt.	S. No Equipment Ordered by State Govt. Received Yesterday State Govt. Pending Govt. 2 2 2 3 3 3 2 3 2 3

	•							
Institutional Quarantine								
1	Total Govt. Quarantine Centres	582						
2	Total number of people in Govt. Quarantine Centres	17,421						
3	Total number of people released from Govt. Quarantine Centres	46,027						
	Home Quarantine							
1	Total Home Quarantined People	1,91,990						
2	Total number of people currently in Home Quarantine	1,09,557						
3	Total number of people released from Home Quarantine Centres	82,433						



Department of Health & Family Welfare Govt. of West Bengal

WEST BENGAL COVID-19 HEALTH BULLETIN - 28th MAY 2020

VI

DISTRICT SNAPSHOT#

1	2	3	4	5	6	7 = 3-4-5-6	8
S. No	District	Total Cases	Total Discharged	Total COVID- 19 Deaths	Total Comorbidity Deaths	Total Active Cases	Last Reported Case
1	Alipurduar	0	0	0	0	0	No Case
2	Coochbehar	0	0	0	0	0	No Case
3	Darjeeling	15 ⁺¹	6	1	0	8 ⁺¹	27-May
4	Kalimpong	7	6	1	0	0	2-Apr
5	Jalpaiguri	8 ⁺¹	4	0	0	4 ⁺¹	27-May
6	Uttar Dinajpur	93 ⁺⁴⁶	10 ⁺³	0	0	83 ⁺⁴³	27-May
7	Dakshin Dinajpur	6	5 ⁺⁵	0	0	1 ⁻⁵	25-May
8	Malda	125 ⁺⁹	38 ⁺¹⁹	0	0	87 ⁻¹⁰	27-May
9	Murshidabad	76 ⁺⁷	8	1	1	66 ⁺⁷	27-May
10	Nadia	51 ⁺¹⁵	9	0	0	42 ⁺¹⁵	27-May
11	Birbhum	60 ⁺²⁷	11	0	0	49 ⁺²⁷	27-May
12	Purulia	1	0	0	0	1	26-May
13	Bankura	19 ⁺⁴	2 ⁺²	0	0	17 ⁺²	27-May
14	Jhargram	6	3	0	0	3	26-May
15	Paschim Medinipur	30 ⁺¹	20 ⁺¹	0	0	10	27-May
16	Purba Medinipur	77 ⁺⁸	37 ⁺³	0	1	39 ⁺⁵	27-May
17	Purba Bardhaman	57 ⁺¹⁶	8 ⁺²	0	0	49 ⁺¹⁴	27-May
18	Paschim Bardhaman	42 ⁺¹	10	0	2	30 ⁺¹	27-May
19	Howrah	911 ⁺⁵⁵	309 ⁺²⁰	33	5	564 ⁺³⁵	27-May
20	Hooghly	244 ⁺³	121	6 ⁺²	3	114 ⁺¹	27-May
21	North 24 Parganas	591 ⁺⁴⁹	206 ⁺⁶	32 ⁺¹	8	345 ⁺⁴²	27-May
22	South 24 Parganas	167 ⁺¹⁰	58 ⁺²	5	0	104 ⁺⁸	27-May
23	Kolkata	1,900 ⁺⁸⁷	787 ⁺²⁷	142 ⁺³	52	919 ⁺⁵⁷	27-May
24	Other State	48 ⁺²	10	2	0	36 ⁺²	27-May
25	District Not Known*	2 ⁺²	0	0	0	2 ⁺²	27-May
	TOTAL	4,536 ⁺³⁴⁴	1,668 ⁺⁹⁰	223 ⁺⁶	72	2,573 ⁺²⁴⁸	

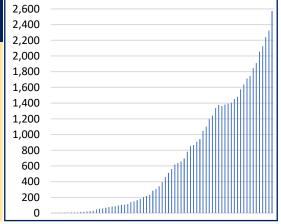
#District Wise data is subject to verification and may change


#Daily increase/decrease with respect to previous day is in superscript as +/- (Eg: +4)

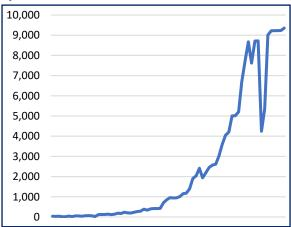
^{*}District mapping of **2** cases tested positive on **27**th **May** couldn't be verified



DAILY CUMULATIVE ACTIVE COVID-19 CASES







17th March to 28th May



Department of Health & Family Welfare Govt. of West Bengal

WEST BENGAL COVID-19 HEALTH BULLETIN - 28th MAY 2020

IX

UNIT WISE EQUPIMENT SUPPLY (CUMULATIVE)*

	Unit Name	PPE	N95/FFP2	Regular Masks			C!!!	
S. No.					Disposable	Gloves	Sanitizer (In ltr.)	
				Mask	Mask			
1	Alipurduar	7,800	7,650	6,400	54,400	34,700	2,442.0	
2	Bankura	9,250	7,700	16,600	38,050	18,200	2,548.0	
3	Birbhum	9,950	7,000	12,400	28,550	4,200	2,371.0	
4	Bishnupur HD	6,850	9,200	21,100	48,750	37,500	2,761.0	
5	Coochbehar	13,600	7,450	15,200	13,100	4,700	1,104.0	
6	Dakshin Dinajpur	6,400	5,050	12,500	34,100	32,700	2,471.0	
7	Darjeeling	10,750	9,550	18,400	22,200	6,700	2,898.0	
8	Diamond Harbour HD	14,750	7,600	13,500	37,550	27,500	2,334.0	
9	Hooghly	17,870	9,750	14,500	26,200	29,600	3,541.0	
10	Howrah	29,950	19,000	24,280	48,050	59,200	3,131.0	
11	Jalpaiguri	14,500	10,600	24,900	42,000	8,700	2,563.0	
12	Jhargram	6,550	5,300	13,890	20,050	7,200	1,693.0	
13	Kalimpong	7,650	7,800	12,000	26,050	6,200	2,670.5	
14	Malda	11,100	7,400	16,000	31,100	45,700	3,801.0	
15	Murshidabad	9,033	8,780	19,700	33,100	6,700	8,180.0	
16	Nadia	23,570	8,240	21,800	47,050	42,200	2,731.0	
17	North 24 Parganas	18,200	12,240	23,440	63,500	25,700	3,833.5	
18	Basirhat HD	12,320	12,130	21,780	43,050	60,500	1,797.0	
19	Paschim Bardhaman	11,650	8,100	10,080	14,000	38,400	1,257.0	
20	Paschim Medinipur	8,150	8,800	18,590	32,050	31,200	2,335.0	
21	Purba Bardhaman	15,150	10,000	16,800	42,050	43,200	2,693.0	
22	Purba Medinipur	17,050	6,900	15,220	13,050	10,600	1,731.0	
23	Nandigram HD	7,950	6,900	19,140	52,050	32,700	4,479.0	
24	Purulia	14,150	7,400	21,200	41,550	31,700	3,171.0	
25	Rampurhat HD	8,350	4,300	10,800	16,550	13,500	1,587.0	
26	South 24 Parganas	12,450	7,500	9,900	27,050	13,200	1,641.0	
27	Uttar Dinajpur	13,450	9,850	30,600	38,550	24,700	2,603.0	
28	Bankura S MC&H	7,000	6,050	7,200	40,000	27,500	1,060.0	
29	Coochbehar MC&H	5,800	2,400	6,600	20,000	20,000	1,292.0	
30	NB MC&H	12,850	12,600	13,000	49,200	34,000	2,290.0	
31	Diamond Harbour MC&H	7,800	5,500	7,600	34,000	45,500	1,298.0	
32	Malda MC&H	7,300	10,700	8,100	55,000	52,500	1,718.0	
33	Murshidabad MC&H	12,130	10,150	11,600	23,500	26,500	1,190.0	
34	Bardhaman MC&H	9,400	8,300	11,500	24,000	26,500	1,498.0	
35	Medinipur MC&H	12,900	11,800	21,600	53,500	41,500	2,498.0	
36	Purulia MC&H	6,300	5,200	33,600	51,000	37,500	1,298.0	
37	Rampurhat MC&H	8,900	6,100	13,600	25,500	12,500	3,498.0	
38	Raiganj MC&H	6,100	2,900	8,100	18,000	9,500	890.0	
39	JNM MC&H	7,000	4,400	14,000	33,000	9,500	1,072.0	
40	Sagar Dutta MC&H	11,620	7,330	12,600	34,050	50,500	1,878.0	
41	ID & BG Hospital	30,550	17,800	14,600	32,100	9,500	1,671.0	
42	RG Kar MCH	20,850	16,000	13,800	79,050	58,700	2,507.0	
43	NRS MCH	22,750	11,500	15,300	33,050	6,500	1,940.0	
44	IPGMER & SSKMH	39,900	24,590	33,100	133,550	130,500	3,367.0	
45	Medical College, Kolkata	39,950	23,500	14,800	61,050	95,500	1,512.0	
46	CNMCH	19,050	10,300	17,150	55,500	7,500	2,272.0	
47	Other Govt Dept/Institutions	154,726	118,560	105,848	277,346	295,272	20,248.3	
48	Stock in hand-In Transit	323,443	9,170	210,941	1,824,062	539,138	45,425.9	
	TOTAL	1,104,762	557,040	1,055,359	3,890,208	2,233,210	174,790.2	
*In add	ition to State supply local procureme			,,	,,	,,	, , , ,	

^{*}In addition to State supply, local procurement is also done.



Department of Health & Family Welfare Govt. of West Bengal

WEST BENGAL COVID-19 HEALTH BULLETIN - 28th MAY 2020

•	
~	
-	

٠,	١	,)	
	Ċ	/Y	3	
	ė	d	٢	
			ì	
	Į	ļ)	
		2	,	
	2		-	
i	i		=	
	ł	ı	•	
٠	ì	í	1	
3	۱	•	4	
ı	ŀ		-	
	L	1		
1	٢		١	
١	١		,	
-	r	4	٦	
		1	í	
			=	
		i	ŕ	
		١	١,	
	ı		-	

S. No.	Name of Testing Lab	Samples Tested	Method of Testing	Functional WEF			
1	NICED	21,573	RT-PCR	Since Beginning			
2	SSKM	20,749	RT-PCR	17-Mar			
3	Medinipur MCH	18,874	RT-PCR	24-Mar			
4	North Bengal MCH	25,426	RT-PCR	29-Mar			
5	School of Tropical Medicine	11,829	RT-PCR	1-Apr			
6	Apollo Hospital	1,566	RT-PCR	6-Apr			
7	Tata Medical Centre	3,053	RT-PCR	6-Apr			
8	Malda MCH	12,885	RT-PCR	8-Apr			
9	Dr. Lal Pathlab	15,692	RT-PCR	17-Apr			
10	Command Hospital	989	RT-PCR	17-Apr			
11	CNCI	1,654	RT-PCR	22-Apr			
12	RG Kar MCH	11,616	RT-PCR	24-Apr			
13	SURAKSHA	5,048	RT-PCR	24-Apr			
14	Murshidabad MCH	7,438	RT-PCR	26-Apr			
15	Burdwan MCH	3,467	RT-PCR	6-May			
16	NRS MCH	2,169	RT-PCR	12-May			
17	Sanaka Hospitals	8,161	RT-PCR	12-May			
18	Medica Hospital	783	RT-PCR	15-May			
19	Bankura MCH	1,072	RT-PCR	22-May			
20	Peerless	164	CBNAAT	30-Apr			
21	AMRI Salt Lake	213	CBNAAT	1-May			
22	MCH Kolkata	201	CBNAAT	8-May			
23	CMRI	82	CBNAAT	13-May			
24	Raigunj MCH	252	TRUENAT	17-May			
25	AMRI Dhakuria	125	TRUENAT	19-May			
26	Asansol DH	77	TRUENAT	19-May			
27	Jhargram DH	51	TRUENAT	19-May			
28	Rampurhat MCH	35	TRUENAT	19-May			
29	CNMCH	157	TRUENAT	20-May			
30	Falakata SSH	192	TRUENAT	20-May			
31	DH GMCH	4	TRUENAT	20-May			
32	Suri DH	19	TRUENAT	22-May			
33	Balurghat DH	127	TRUENAT	22-May			
34	Serampore DH	7	TRUENAT	25-May			
35	Uluberia SSH	6	TRUENAT	27-May			
36	Jangipur SDH	3	TRUENAT	27-May			
37	Egra SDH	2	TRUENAT	27-May			
38	COMSDH	8	CBNAAT	27-May			
	TOTAL	175,769					

STATE GOVT. NTERVENTIONS

- Treatment is free for all patients in all Government Hospitals
- Private hospitals have been requisitioned as COVID Hospitals and are reimbursed at already notified rates by the govt
- Govt has instituted a Cabinet Committee for better management of the COVID-19 crisis, chaired by Dr. Amit Mitra, and co-chaired by Shri Partha Chatterjee
- Govt has notified Medical College and Hospital, Kolkata as a full-fledged tertiary level COVID Hospital
- Govt has also notified KPC Medical College & Hospital, Kolkata as the 69th dedicated COVID Hospital in the state for specialized COVID treatment

In the background of the Covid-19 outbreak, the general public is advised to adhere to health advisories issued by the State Government. All the guidelines and orders relating to Covid-19 are posted on www.wbhealth.gov.in

For COVID related queries call

24/7 Helpline: 1800 313 444 222 (Toll free);

033 2341 2600

Control Room: 033 2357 3636 / 1083 / 1085

You can follow us on:

Facebook at: https://www.facebook.com/wbdhfw/ | Twitter at: https://twitter.com/wbdhfw