<u></u>	,
<u>د</u>	
⊴	
ΔTΔ	
G	`
9	i.
2	1
5	
C)
C)

S. No	Subject	Number
1	Total COVID-19 Cases till 28th June	17,283
2	New COVID-19 Cases on 29th June	624
3	Total COVID-19 Cases till 29th June (1+2)	17,907
4	Total Discharged	11,719 (+526)
5	Total Deaths as on 29th June*	653 (+14)
6	Active COVID-19 Cases as on 29th June	5,535 (+84)
7	Discharge Rate (4/3)	65.44%

Note: All figures updated till 9AM, 29th June

#Daily increase/decrease with respect to previous day is shown as (+/-)

*Complete analysis can be referred from **Section X**, (Page no. **5**)

_		
ш	П	
ш	П	

TESTING SNAPSHOT

S. No	Subject	Number
1	Samples Tested till 28th June	4,68,906
2	Samples Tested on 29th June	9,513
3	Total Number of Samples Tested till 29th June (1+2)	4,78,419
4	Tests per Million population	5,316
5	% of Positive Cases out of Samples Tested	3.74%
6	Total Testing Laboratories*	51
7	Testing Laboratories added this week	2
8	Testing Laboratories pending approval	1

*Detailed breakup of these laboratories is given on Page 4

'n	н	r	
П	Ш	П	
П	Ш	П	

INFRASTRUCTURE DETAILS

S. No	Subject	Number
1	Total Number of Hospitals dedicated for treating COVID-19	78
2	Total Number of Govt. Hospitals dedicated for treating COVID-19	25
3	Total Number of Pvt. Hospitals requisitioned for treating COVID-19	53
4	Total Number of earmarked COVID-19 Beds	10,474
5	% Occupancy in COVID Beds	21.91%
6	Total ICU Beds in the COVID Hospitals	948
7	Total Number of Ventilators in the COVID Hospitals	395

١	V

QUARANTINE DETAILS

	Institutional Quarantine					
1	Total Govt. Quarantine Centres	582				
2	Total number of people in Govt. Quarantine Centres	6,931				
3	Total number of people released from Govt. Quarantine Centres	95,944				
	Home Quarantine					
1	Total Home Quarantined People	3,10,658				
2	Total number of people currently in Home Quarantine	71,466				
3	Total number of people released from Home Quarantine Centres	2,39,192				
	Quarantine for Migrant Returnees*					
1	Total Quarantine Facilities	4,068				
2	Total number of returnees in Quarantine Centres	21,464				
3	Total number of workers released from Quarantine Centres	2,41,687				
Safe Homes						
1	Total Number of Safe Homes	106				
2	Total Number of Beds in Safe Homes	6,908				
3	Total Number of Patients in Safe Homes currently	421				

^{*}State Govt has set-up special quarantine facilities for migrant workers returning via Shramik Trains



Department of Health & Family Welfare Govt. of West Bengal

WEST BENGAL COVID-19 HEALTH BULLETIN - 29th JUNE 2020

٦	7	
M	,	

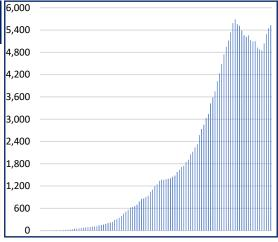
DISTRICT SNAPSHOT#

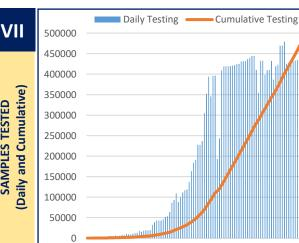
1	2	3	4	5	6 = 3-4-5	7
S. No	District	Total Cases	Total Discharged	Total Deaths	Total Active Cases	Last Reported Case
1	Alipurduar	179	115	0	64	26-Jun
2	Coochbehar	303 ⁺⁵	296 ⁺⁷	0	7 ⁻²	28-Jun
3	Darjeeling	458 ⁺³⁰	234 ⁺⁸	9	215 ⁺²²	28-Jun
4	Kalimpong	52	45	1	6	20-Jun
5	Jalpaiguri	348 ⁺¹³	268+10	0	80 ⁺³	28-Jun
6	Uttar Dinajpur	291 ⁺⁴	226	1	64 ⁺⁴	28-Jun
7	Dakshin Dinajpur	202	141+9	0	61 ⁻⁹	27-Jun
8	Malda	612 ⁺²⁸	353 ⁺¹⁶	1	258 ⁺¹²	28-Jun
9	Murshidabad	228+4	176 ⁺²	4	48 ⁺²	28-Jun
10	Nadia	310 ⁺⁸	220+14	5	85 ⁻⁶	28-Jun
11	Birbhum	296	276 ⁺¹	2	18 ⁻¹	26-Jun
12	Purulia	88	87 ⁺¹	0	1-1	27-Jun
13	Bankura	242 ⁺¹	189	0	53 ⁺¹	28-Jun
14	Jhargram	19	19	0	0	14-Jun
15	Paschim Medinipur	368 ⁺⁶	319 ⁺³	5 ⁺¹	44 ⁺²	28-Jun
16	Purba Medinipur	321 ⁺⁵	234+4	4	83 ⁺¹	28-Jun
17	Purba Bardhaman	169 ⁺⁵	144 ⁺²	1	24 ⁺³	28-Jun
18	Paschim Bardhaman	140 ⁺⁵	113 ⁺²	3	24 ⁺³	28-Jun
19	Howrah	2,654 ⁺⁹⁵	1,793 ⁺³⁷	95 ⁺³	766 ⁺⁵⁵	28-Jun
20	Hooghly	979 ⁺³⁸	694 ⁺⁸	22 ⁺¹	263 ⁺²⁹	28-Jun
21	North 24 Parganas	2,798 ⁺¹²¹	1,635 ⁺³⁹	99 ⁺²	1,064 ⁺⁸⁰	28-Jun
22	South 24 Parganas	1,031 ⁺⁷⁶	470+24	26 ⁺¹	535 ⁺⁵¹	28-Jun
23	Kolkata	5,753 ⁺¹⁸⁰	3,609 ⁺³³⁹	372 ⁺⁶	1,772 ⁻¹⁶⁵	28-Jun
24	Other State	66	63	3	0	6-Jun
	TOTAL	17,907 ⁺⁶²⁴	11,719 ⁺⁵²⁶	653 ⁺¹⁴	5,535 ⁺⁸⁴	

SAMPLES TESTED

#District Wise data is subject to verification and may change #Daily increase/decrease with respect to previous day is in superscript as +/- (Eg: +4)







11000

9900

8800

7700

6600

5500

4400

3300

2200

1100

17th March to 29th June

17th March to 29th June





Department of Health & Family Welfare Govt. of West Bengal

WEST BENGAL COVID-19 HEALTH BULLETIN - 29th JUNE 2020

VIII

	WEST BEINGAL COVID				- 23 30	714L 202	
	Regular Masks						
S. No.	Unit Name	PPE	N95/FFP2	Reusable	Disposable	Gloves	Sanitizer (In ltr.)
				Mask	Mask		(III ICI.)
1	Alipurduar	9,800	11,150	10,400	63,400	42,700	2,942.0
2	Bankura	15,250	14,700	17,800	56,050	33,200	4,048.0
3	Birbhum	17,950	11,000	17,400	33,550	4,200	3,571.0
4	Bishnupur HD	6,850	13,200	30,100	59,750	54,500	3,561.0
5	Coochbehar	18,100	11,250	18,700	23,100	4,700	1,804.0
6	Dakshin Dinajpur	8,900	8,050	18,500	51,100	40,700	3,171.0
7	Darjeeling	14,250	13,350	19,900	24,200	6,700	3,898.0
8	Diamond Harbour HD	21,250	10,600	20,500	47,550	28,500	2,334.0
9	Hooghly	19,370	12,250	24,000	32,200	39,600	4,641.0
10	Howrah	49,450	30,500	32,780	72,050	95,200	4,131.0
11	Jalpaiguri	16,300	14,100	32,400	48,000	8,700	3,063.0
12	Jhargram	6,550	5,800	16,890	30,050	16,200	2,293.0
13	Kalimpong	9,650	9,800	16,000	31,050	8,200	2,870.5
14	Malda	14,100	11,700	23,000	44,100	53,700	4,901.0
15	Murshidabad	12,833	17,980	23,700	50,100	10,700	8,180.0
16	Nadia	30,570	13,740	30,800	65,050	62,200	3,831.0
17	North 24 Parganas	27,800	20,540	29,440	73,500	35,700	5,333.5
18	Basirhat HD	18,820	17,230	26,280	68,050	83,500	2,397.0
19	Paschim Bardhaman	16,650	11,900	12,580	29,000	49,400	1,257.0
20	Paschim Medinipur	10,150	16,300	23,590	47,050	51,200	3,435.0
21	Purba Bardhaman	20,650	15,100	21,800	52,050	56,200	4,393.0
22	Purba Medinipur	20,050	11,500	20,220	15,050	10,600	1,731.0
23	Nandigram HD	9,750	11,700	23,140	65,050	44,200	4,879.0
24	Purulia	21,450	13,500	33,200	60,550	46,700	5,071.0
25	Rampurhat HD	12,150	8,900	17,800	23,550	24,500	2,487.0
26	South 24 Parganas	15,250	12,300	18,900	33,050	17,200	1,641.0
27	Uttar Dinajpur	20,750	16,350	34,600	49,550	30,700	3,103.0
28	Bankura S MC&H	8,500	15,650	10,200	65,000	71,500	1,060.0
29	Coochbehar MC&H	8,300	6,900	11,600	25,000	31,000	1,792.0
30	NB MC&H	17,350	24,600	17,000	79,200	77,000	3,290.0
31	Diamond Harbour MC&H	8,300	9,000	9,600	59,000	70,500	1,498.0
32	Malda MC&H	8,800	19,300	11,100	83,000	88,500	2,218.0
33	Murshidabad MC&H	16,630	18,950	12,600	39,500	52,500	1,490.0
34	Bardhaman MC&H	11,900	14,100	17,500	64,000	75,500	2,098.0
35	Medinipur MC&H	18,700	17,800	22,600	90,500	64,500	3,998.0
36	Purulia MC&H	7,300	10,200	51,600	57,000	47,500	1,598.0
37	Rampurhat MC&H	11,900	10,400	15,600	26,500	18,500	5,398.0
38	Raiganj MC&H	7,100	6,400	9,100	19,000	19,500	890.0
39	JNM MC&H	9,500	12,500	17,000	35,000	12,500	1,272.0
40	Sagar Dutta MC&H	17,620	13,330	15,600	55,050	76,500	2,778.0
41	ID & BG Hospital	33,050	30,800	16,600	64,100	42,500	2,671.0
42	RG Kar MCH	24,850	28,500	15,800	130,050	136,700	3,607.0
43	NRS MCH	29,250	22,000	24,300	45,050	16,500	3,140.0
44	IPGMER & SSKMH	52,400	40,590	39,100	198,550	206,500	5,167.0
45	Medical College, Kolkata	52,450	45,000	18,800	98,050	150,500	2,912.0
46	CNMCH	31,350	23,300	19,150	91,500	12,500	2,772.0
47	Other Govt Dept/Institutions	190,326	167,040	140,058	364,426	403,252	27,017.3
48	Stock in hand-In Transit	588,043	82,190	181,031	1,272,982	359,658	43,156.9
	TOTAL	1,618,262	983,040	1,290,359	4,210,208	2,993,210	214,790.2

^{*}In addition to State supply, local procurement is also done.

52



Department of Health & Family Welfare Govt. of West Bengal

WEST BENGAL COVID-19 HEALTH BULLETIN - 29th JUNE 2020

IX

	WEST BENGAL COVID-19 HEALT	H BULLETIN	- 29 JUNE 2	2020
S. No.	Name of Testing Lab	Samples Tested	Method of Testing	Functional WEF
1	NICED	46,085	RT-PCR	Since Beginning
2	SSKM	47,199	RT-PCR	17-Mar
3	Medinipur MCH	37,310	RT-PCR	24-Mar
4	North Bengal MCH	50,190	RT-PCR	29-Mar
5	School of Tropical Medicine	25,189	RT-PCR	1-Apr
6	Apollo Hospital	4,476	RT-PCR	6-Apr
7	Tata Medical Centre	4,837	RT-PCR	6-Apr
8	Malda MCH	35,234	RT-PCR	8-Apr
9	Dr. Lal Pathlab	37,144	RT-PCR	17-Apr
10	Command Hospital	3,625	RT-PCR	17-Apr
11	CNCI	3,544	RT-PCR	22-Apr
12	RG Kar MCH	32,499	RT-PCR	24-Apr
13	SURAKSHA	25,577	RT-PCR	24-Apr
14	Murshidabad MCH	21,085	RT-PCR	26-Apr
15	Peerless	2,078	RT-PCR	30-Apr
16	Burdwan MCH	17,506	RT-PCR	6-May
17	MCH Kolkata	4,788	RT-PCR	8-May
18	NRS MCH	11,091	RT-PCR	12-May
19	Sanaka Hospitals	25,498	RT-PCR	12-May
20	Medica Hospital	8,352	RT-PCR	15-May
21	Bankura MCH	10,129	RT-PCR	22-May
22	Suri DH	5,812	RT-PCR	22-May
23	COMJNM Kalyani	4,919	RT-PCR	10-Jun
24	Desun Hospital	194	RT-PCR	17-Jun
25	RN Tagore Hospital	307	RT-PCR	24-Jun
26	Raigunj MCH	1,016	RT-PCR	26-Jun
27	AMRI Salt Lake	1,138	CBNAAT	1-May
28	CMRI	852	CBNAAT	13-May
29	AMRI Dhakuria	1,393	TRUENAT	19-May
30	Asansol DH	634	TRUENAT	19-May
31	Jhargram DH	241	TRUENAT	19-May
32	Rampurhat MCH	226	TRUENAT	19-May
33	CNMCH	1,007	TRUENAT	20-May
34	Falakata SSH	1,409	TRUENAT	20-May
35	DH GMCH	110	TRUENAT	20-May
36	Balurghat DH	710	TRUENAT	22-May
37	Serampore DH	419	TRUENAT	25-May
38	Uluberia SSH	300	TRUENAT	27-May
39	Jangipur SDH	190	TRUENAT	27-May
40	Egra SDH	120	TRUENAT	27-May
41	COMSDH	144	CBNAAT	27-May
42	MR Bangur Hospital	117	TRUENAT	28-May
43	Chanchal SDH	67	TRUENAT	28-May
44	Biswa Bangla Krirangan COVID Hospital	729	TRUENAT	31-May
45	Purulia Govt. MCH	403	TRUENAT	3-Jun
46	Coochbehar GMCH	161	CBNAAT	6-Jun
47	Woodlands	56	CBNAAT	11-Jun
48	Alipurduar DH	378	TRUENAT	16-Jun
49	SRL Lab	69	CBNAAT	18-Jun
50	Basirhat DH	26	TRUENAT	19-Jun
51	Anandaloke Sonoscan, Siliguri	25	TRUENAT	27-Jun
51		1 23	DT 000	_, , , , , , ,

RT-PCR

1,811

4,78,419

Note: Average tests per CBNAAT and TRUENAT machines are 32 per day and 16 per day respectively

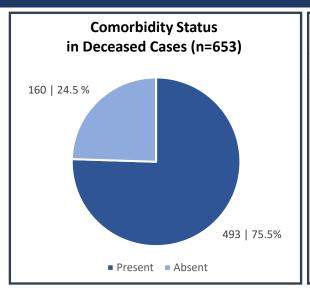
Samples Tested in Labs Outside the State

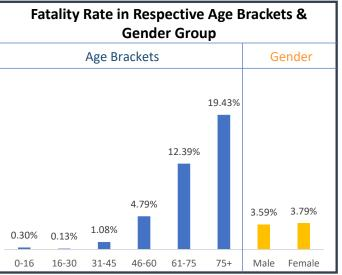
TOTAL

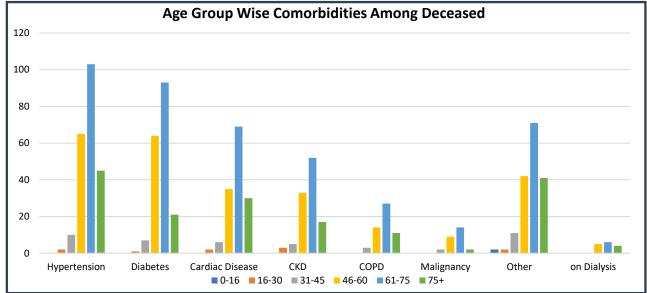


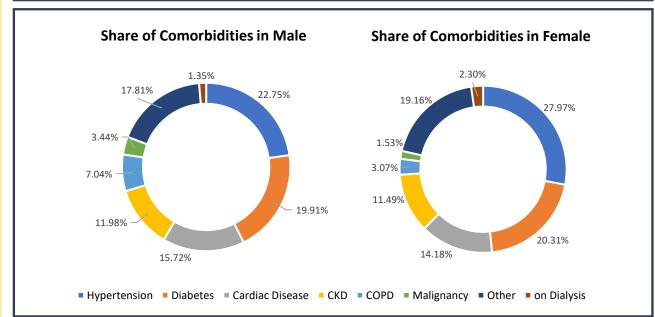
Department of Health & Family Welfare Govt. of West Bengal

WEST BENGAL COVID-19 HEALTH BULLETIN - 29th JUNE 2020











Department of Health & Family Welfare Govt. of West Bengal

WEST BENGAL COVID-19 HEALTH BULLETIN - 29th JUNE 2020

ΧI

EQUIPMENT SUPPLY

S. No	Equipment	Ordered by State Govt.	Received Yesterday	Total Received by State Govt.	Order Pending
1	PPEs	23.60 L	12,000	15.47 L	8.13 L
2	N95/FFP2 Masks	37.50 L	7,000	8.87 L	28.63 L
3	Regular Masks	49.50 L	20,000	34.73 L	14.77 L
4	Hand Sanitizers (In Ltrs.)	2.01 L	200	1,97,000	4,000
5	Gloves	29.50 L	25,000	26.80 L	2.70 L
6	Thermal Guns	20,000	NIL	20,000	NIL

XII

STATE GOVT.
INTERVENTIONS

- Treatment is free for all patients in all Government Hospitals
- Govt has requisitioned private hospitals as COVID hospitals
- Govt reimburses these hospitals at already notified rates
- Status of availability of beds for COVID positive patients in government and private hospitals is available at Health & FW Department's website: www.wbhealth.gov.in
- Safe Homes: An initiative by the Government of West Bengal for care and treatment of asymptomatic/mild symptomatic COVID patients for whom home isolation is not possible /advisable
- As per State Government advisory Satellite Health Facilities are being developed by private hospitals in close
 vicinity of their hospitals as separate health facility for treatment of asymptomatic/mild symptomatic COVID
 patients. This intervention is expected to free beds in the hospitals for serious patients.

In the background of the Covid-19 outbreak, the general public is advised to adhere to health advisories issued by the State Government. All the guidelines and orders relating to Covid-19 are posted on www.wbhealth.gov.in

For COVID related queries call

24/7 Helpline: 1800 313 444 222 (Toll free);

033 2341 2600

Control Room: 033 2357 3636 / 1083 / 1085

You can follow us on :

Facebook at: https://www.facebook.com/wbdhfw//
Twitter at: https://twitter.com/wbdhfw/