Active COVID-19 Cases as on 5th July: 6,658

1	
COVID 19 STATUS	

S. No	Subject	Number
1	Total COVID-19 Cases till 4th July	21,231
2	New COVID-19 Cases on 5th July	895
3	Total COVID-19 Cases till 5th July (1+2)	22,126
4	Total Discharged	14,711 (+545)
5	Total Deaths as on 5 th July*	757 (+21)
6	Active COVID-19 Cases as on 5th July	6,658 (+329)
7	Discharge Rate (4/3)	66.48%

Note: All figures updated till 9AM, 5th July

#Daily increase/decrease with respect to previous day is shown as (+/-)

*Complete analysis can be referred from **Section X**, (Page no. **5**)

ī	i	

TESTING SNAPSHOT

S. No	Subject	Number
1	Samples Tested till 4th July	5,30,072
2	Samples Tested on 5 th July	11,016
3	Total Number of Samples Tested till 5th July (1+2)	5,41,088
4	Tests per Million population	6,012
5	% of Positive Cases out of Samples Tested	4.09%
6	Total Testing Laboratories*	52
7	Testing Laboratories added this week	1
8	Testing Laboratories pending approval	1

^{*}Detailed breakup of these laboratories is given on Page 4

1	1	Г	
ı	П	ı	
٠.	۰	٠	

INFRASTRUCTURE DETAILS

S. No	Subject	Number
1	Total Number of Hospitals dedicated for treating COVID-19	79
2	Total Number of Govt. Hospitals dedicated for treating COVID-19	26
3	Total Number of Pvt. Hospitals requisitioned for treating COVID-19	53
4	Total Number of earmarked COVID-19 Beds	10,600
5	% Occupancy in COVID Beds	24.36%
6	Total ICU Beds in the COVID Hospitals	948
7	Total Number of Ventilators in the COVID Hospitals	395

п	П	П
П	м	1
Ш	•	"

QUARANTINE DETAILS

Institutional Quarantine					
1	Total Govt. Quarantine Centres	582			
2	Total number of people in Govt. Quarantine Centres	5,690			
3	Total number of people released from Govt. Quarantine Centres	98,563			
	Home Quarantine				
1	Total Home Quarantined People	3,28,579			
2	Total number of people currently in Home Quarantine	41,349			
3	Total number of people released from Home Quarantine Centres	2,87,230			
	Quarantine for Migrant Returnees*				
1	Total Quarantine Facilities	2,840			
2	Total number of returnees in Quarantine Centres	13,264			
3	Total number of workers released from Quarantine Centres	2,57,564			
Safe Homes					
1	Total Number of Safe Homes	106			
2	Total Number of Beds in Safe Homes	6,908			
3	Total Number of Patients in Safe Homes currently	317			

^{*}State Govt has set-up special quarantine facilities for migrant workers returning via Shramik Trains



Department of Health & Family Welfare Govt. of West Bengal

WEST BENGAL COVID-19 HEALTH BULLETIN - 5th JULY 2020

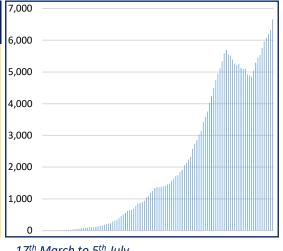
	ı,	
۱	/	

DISTRICT SNAPSHOT#

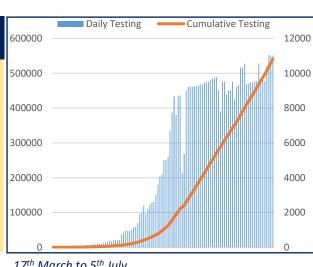
1	2	3	4	5	6 = 3-4-5	7
S. No	District	Total Cases	Total Discharged	Total Deaths	Total Active Cases	Last Reported Case
1	Alipurduar	188 ⁺¹	178 ⁺¹	0	10	4-July
2	Coochbehar	305	304	0	1	1-July
3	Darjeeling	603 ⁺²⁶	430 ⁺²	10	163 ⁺²⁴	4-July
4	Kalimpong	56	51 ⁺³	1	4 ⁻³	3-July
5	Jalpaiguri	396 ⁺⁸	321 ⁺⁸	2 ⁺¹	73 ⁻¹	4-July
6	Uttar Dinajpur	337 ⁺¹⁹	276 ⁺⁵	1	60 ⁺¹⁴	4-July
7	Dakshin Dinajpur	231 ⁺⁸	192 ⁺²	0	39 ⁺⁶	4-July
8	Malda	817 ⁺³⁷	506 ⁺⁴⁰	4 ⁺¹	307-4	4-July
9	Murshidabad	276 ⁺⁶	214+10	4	58 ⁻⁴	4-July
10	Nadia	346 ⁺⁷	282 ⁺²¹	5	59 ⁻¹⁴	4-July
11	Birbhum	311	287	3	21	3-July
12	Purulia	102 ⁺³	87	0	15 ⁺³	4-July
13	Bankura	267 ⁺⁶	228+10	0	39 ⁻⁴	4-July
14	Jhargram	20 ⁺¹	19	0	1 ⁺¹	4-July
15	Paschim Medinipur	406 ⁺¹¹	344 ⁺⁸	6	56 ⁺³	4-July
16	Purba Medinipur	393 ⁺⁹	294 ⁺¹⁴	5	94 ⁻⁵	4-July
17	Purba Bardhaman	186 ⁺³	159 ⁺⁸	2	25 ⁻⁵	4-July
18	Paschim Bardhaman	158 ⁺¹	125 ⁺⁴	5	28 ⁻³	4-July
19	Howrah	3,121 ⁺¹¹¹	2,170 ⁺¹¹²	109 ⁺²	842 ⁻³	4-July
20	Hooghly	1,204 ⁺⁶²	829 ⁺³⁴	26	349 ⁺²⁸	4-July
21	North 24 Parganas	3,760 ⁺²¹⁴	2,170 ⁺¹⁰⁷	122 ⁺⁸	1,468 ⁺⁹⁹	4-July
22	South 24 Parganas	1,469 ⁺¹¹⁸	780 ⁺⁶¹	31 ⁺¹	658 ⁺⁵⁶	4-July
23	Kolkata	7,108 ⁺²⁴⁴	4,402 ⁺⁹⁵	418 ⁺⁸	2,288 ⁺¹⁴¹	4-July
24	Other State	66	63	3	0	6-Jun
	TOTAL	22,126 ⁺⁸⁹⁵	14,711+545	757 ⁺²¹	6,658 ⁺³²⁹	

#District Wise data is subject to verification and may change #Daily increase/decrease with respect to previous day is in superscript as +/- (Eg: +4)









17th March to 5th July



Department of Health & Family Welfare Govt. of West Bengal

WEST BENGAL COVID-19 HEALTH BULLETIN - 5th JULY 2020

VIII

			Dogwley Macke				
		225	NOT (5500	Regular Masks		61	Sanitizer
S. No.	Unit Name	PPE	N95/FFP2	Reusable Mask	Disposable Mask	Gloves	(In ltr.)
1	Alipurduar	10,800	12,150	13,400	66,400	43,700	3,042.0
2	Bankura	16,750	15,700	20,800	59,050	•	
3	Birbhum	· ·		20,800		38,200 4,200	4,148.0
4	Bishnupur HD	18,950 7,350	11,700 13,900	33,100	36,550 62,750	57,500	3,671.0 3,761.0
5	Coochbehar	20,100	11,850	21,700	23,100	4,700	1,904.0
6	Dakshin Dinajpur	9,900	9,050	21,700	56,100	43,700	3,371.0
7	Darjeeling	<u> </u>	· ·				-
8	<u> </u>	18,250	15,150	22,900	24,200	6,700	4,098.0
9	Diamond Harbour HD	21,250	11,100	23,500	50,550	29,500	2,334.0
	Hooghly	21,370	13,250	27,000	37,200	44,600	4,841.0
10	Howrah	50,450	31,500	35,780	75,050	95,200	4,131.0
11 12	Jalpaiguri	17,800	15,100	35,400	53,000	8,700	3,163.0
13	Jhargram	7,050	5,800	19,890	31,550	20,200	2,593.0
	Kalimpong	10,150	10,800	19,000	32,550	8,200	2,870.5
14 15	Malda Murshidabad	15,100	12,200	26,000	49,100	55,700	5,201.0
		13,833	18,480	26,700	55,100	10,700	8,180.0
16	Nadia	33,570	14,240	33,800	67,050	64,200	3,831.0
17	North 24 Parganas	29,800	21,540	30,440	73,500	35,700	5,333.5
18	Basirhat HD	20,820	18,230	28,280	73,050	88,500	2,497.0
19	Paschim Bardhaman	17,650	12,900	14,580	29,000	49,400	1,257.0
20	Paschim Medinipur	11,150	17,300	26,590	52,050	56,200	3,635.0
21	Purba Bardhaman	22,650	16,100	23,800	55,050	58,200	4,593.0
22	Purba Medinipur	22,050	12,000	22,220	15,050	10,600	1,731.0
23	Nandigram HD	9,750	11,700	24,140	68,050	46,200	5,029.0
24	Purulia	23,450	14,000	36,200	65,550	51,700	5,371.0
25	Rampurhat HD	13,650	9,900	19,800	25,550	24,500	2,787.0
26	South 24 Parganas	16,250	12,300	18,900	35,050	21,200	1,641.0
27	Uttar Dinajpur	22,750	17,350	37,600	54,550	32,700	3,303.0
28	Bankura S MC&H	9,000	16,150	10,200	70,000	77,500	1,060.0
29	Coochbehar MC&H	8,800	6,900	11,600	27,000	35,000	1,792.0
30	NB MC&H	18,350	27,100	17,000	84,200	83,000	3,490.0
31	Diamond Harbour MC&H	8,800	9,000	9,600	62,000	72,500	1,498.0
32	Malda MC&H	9,300	21,300	11,100	88,000	93,500	2,318.0
33	Murshidabad MC&H	17,630	19,950	12,600	42,500	57,500	1,490.0
34	Bardhaman MC&H	12,400	14,100	17,500	67,000	80,500	2,098.0
35	Medinipur MC&H	19,700	19,300	24,100	95,500	69,500	3,998.0
36	Purulia MC&H	7,800	10,200	51,600	59,000	51,500	1,698.0
37	Rampurhat MC&H	12,400	10,400	15,600	26,500	28,500	5,798.0
38	Raiganj MC&H	7,600	6,400	9,100	19,000	22,500	890.0
39	JNM MC&H	11,500	12,500	17,000	35,000	12,500	1,272.0
40	Sagar Dutta MC&H	18,620	14,330	17,600	60,050	81,500	2,778.0
41	ID & BG Hospital	33,050	30,800	16,600	64,100	42,500	2,671.0
42	RG Kar MCH	24,850	28,500	15,800	135,050	141,700	3,807.0
43	NRS MCH	29,250	22,000	24,300	48,050	21,500	3,140.0
44	IPGMER & SSKMH	54,400	41,590	39,100	208,550	216,500	5,367.0
45	Medical College, Kolkata	57,450	46,000	18,800	108,050	160,500	2,912.0
46	CNMCH	31,350	24,300	19,150	94,500	16,500	2,972.0
47	Other Govt Dept/Institutions	191,926	169,260	140,158	370,026	413,752	27,483.3
48	Stock in hand-In Transit	591,443	102,670	208,431	1,225,382	359,158	39,140.9
	TOTAL	1,678,262	1,038,040	1,390,359	4,315,208	3,148,210	215,990.0

^{*}In addition to State supply, local procurement is also done.



Department of Health & Family Welfare Govt. of West Bengal

WEST BENGAL COVID-19 HEALTH BULLETIN - 5th JULY 2020

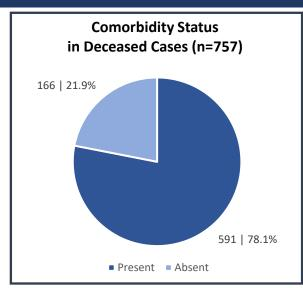
IX

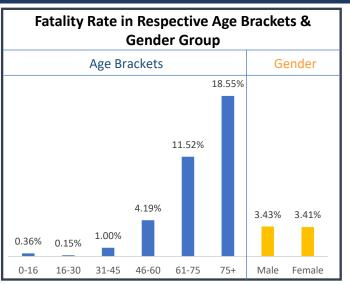
S. No.	Name of Testing Lab	Samples Tested	Method of Testing	Functional WEF
1	NICED	51,348	RT-PCR	Since Beginning
2	SSKM	52,248	RT-PCR	17-Mar
3	Medinipur MCH	41,106	RT-PCR	24-Mar
4	North Bengal MCH	53,926	RT-PCR	29-Mar
5	School of Tropical Medicine	27,450	RT-PCR	1-Apr
6	Apollo Hospital	5,403	RT-PCR	6-Apr
7	Tata Medical Centre	5,273	RT-PCR	6-Apr
8	Malda MCH	37,633	RT-PCR	8-Apr
9	Dr. Lal Pathlab	42,583	RT-PCR	17-Apr
10	Command Hospital	4,117	RT-PCR	17-Apr
11	CNCI	4,149	RT-PCR	22-Apr
12	RG Kar MCH	38,181	RT-PCR	24-Apr
13	SURAKSHA	28,551	RT-PCR	24-Apr
14	Murshidabad MCH	24,242	RT-PCR	26-Apr
15	Peerless	3,237	RT-PCR	30-Apr
16	Burdwan MCH	20,677	RT-PCR	6-May
17	MCH Kolkata	5,629	RT-PCR	8-May
18	NRS MCH	12,750	RT-PCR	12-May
19	Sanaka Hospitals	26,122	RT-PCR	12-May
20	Medica Hospital	10,263	RT-PCR	15-May
21	Bankura MCH	12,216	RT-PCR	22-May
22	Suri DH	8,162	RT-PCR	22-May
23	COMJNM Kalyani	7,041	RT-PCR	10-Jun
24	Desun Hospital	327	RT-PCR	17-Jun
25	RN Tagore Hospital	613	RT-PCR	24-Jun
26	Raigunj MCH	2,112	RT-PCR	26-Jun
27	Jagannath Gupta Institute of Medical Sciences	20	RT-PCR	4-Jul
28	AMRI Salt Lake	1,530	CBNAAT	1-May
29	CMRI	1,110	CBNAAT	13-May
30	AMRI Dhakuria	1,983	TRUENAT	19-May
31	Asansol DH	717	TRUENAT	19-May
32	Jhargram DH	287	TRUENAT	19-May
33	Rampurhat MCH	272	TRUENAT	19-May
34	CNMCH	1,039	TRUENAT	20-May
35	Falakata SSH	1,421	TRUENAT	20-May
36	DH GMCH	138	TRUENAT	20-May
37	Balurghat DH	826	TRUENAT	22-May
38	Serampore DH	502	TRUENAT	25-May
39	Uluberia SSH	364	TRUENAT	27-May
40	Jangipur SDH	253	TRUENAT	27-May
41	Egra SDH	167	TRUENAT	27-May
42	COMSDH	161	CBNAAT	27-May
43	MR Bangur Hospital	128	TRUENAT	28-May
44	Chanchal SDH	85	TRUENAT	28-May
45	Biswa Bangla Krirangan COVID Hospital	780	TRUENAT	31-May
46	Purulia Govt. MCH	473	TRUENAT	3-Jun
47	Coochbehar GMCH	181	CBNAAT	6-Jun
48	Woodlands	96	CBNAAT	11-Jun
49	Alipurduar DH	482	TRUENAT	16-Jun
50	SRL Lab	142	CBNAAT	18-Jun
51	Basirhat DH	47	TRUENAT	19-Jun
52	Anandaloke Sonoscan, Siliguri	56	TRUENAT	27-Jun
53	Samples Tested in Labs Outside the State	2,469	RT-PCR	- 27-Juli
23	TOTAL	5,41,088	NI-FCN	_
Note: A	verage tests per CBNAAT and TRUENAT machines are 32 per day and 16		<u> </u>	<u> </u>

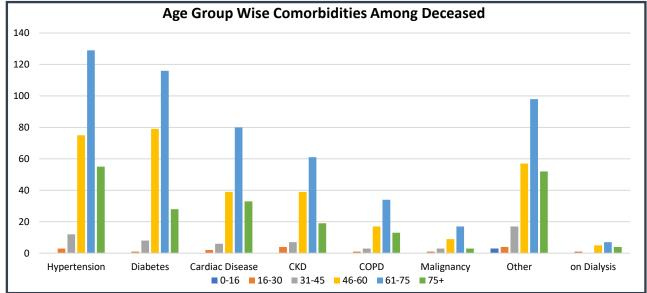


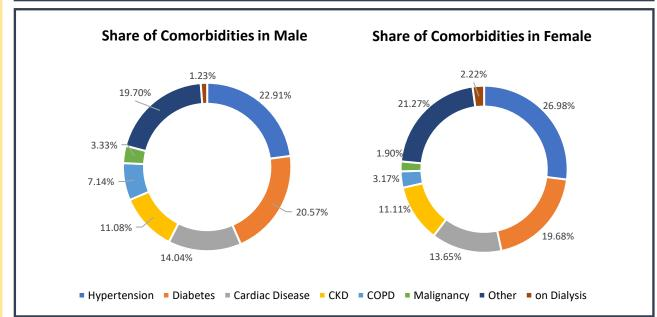
Department of Health & Family Welfare Govt. of West Bengal

WEST BENGAL COVID-19 HEALTH BULLETIN - 5th JULY 2020











Department of Health & Family Welfare Govt. of West Bengal

WEST BENGAL COVID-19 HEALTH BULLETIN - 5th JULY 2020

ΧI

EQUIPMENT SUPPLY

S. No	Equipment	Ordered by State Govt.	Received Yesterday	Total Received by State Govt.	Order Pending
1	PPEs	23.60 L	10,000	16.07 L	7.53 L
2	N95/FFP2 Masks	37.50 L	10,000	9.42 L	28.08 L
3	Regular Masks	49.50 L	40,000	36.78 L	12.72 L
4	Hand Sanitizers (In Ltrs.)	2.01 L	200	1,98,200	2,800
5	Gloves	29.50 L	25,000	28.35 L	1.15 L
6	Thermal Guns	20,000	NIL	20,000	NIL

XII

INTERVENTIONS STATE GOVT.

- Treatment is free for all patients in all Government Hospitals
- Govt has requisitioned private hospitals as COVID hospitals
- Govt reimburses these hospitals at already notified rates
- Status of availability of beds for COVID positive patients in government and private hospitals is available at Health & FW Department's website: www.wbhealth.gov.in
- Safe Homes: An initiative by the Government of West Bengal for care and treatment of asymptomatic/mild symptomatic COVID patients for whom home isolation is not possible /advisable
- As per State Government advisory Satellite Health Facilities are being developed by private hospitals in close vicinity of their hospitals as separate health facility for treatment of asymptomatic/mild symptomatic COVID patients. This intervention is expected to free beds in the hospitals for serious patients.

In the background of the Covid-19 outbreak, the general public is advised to adhere to health advisories issued by the State Government. All the guidelines and orders relating to Covid-19 are posted on www.wbhealth.gov.in

For COVID related queries call

24/7 Helpline: 1800 313 444 222 (Toll free);

033 2341 2600

Control Room: 033 2357 3636 / 1083 / 1085

You can follow us on:

Facebook at: https://www.facebook.com/wbdhfw/

Twitter at: https://twitter.com/wbdhfw