

Case Summary

15th Feb 2021 to present

EXPLANATION OF TERMS

In Community: represents all cases from travel, known and unknown source who are now isolating at home and not in hospital

1164 POSITIVE CASES





NEW CASE BREAKDOWN

Travel	0
Locally Acquired (Known Source)	0
Locally Acquired (Unknown Source)	0
Pending Investigation	0

1164 CLOSED

NEW CASES IN

LAST 24 HOURS

ACTIVE

0

1160 RECOVERED








Case

Breakdown

Default Date Range: 15th Feb 2021 to present

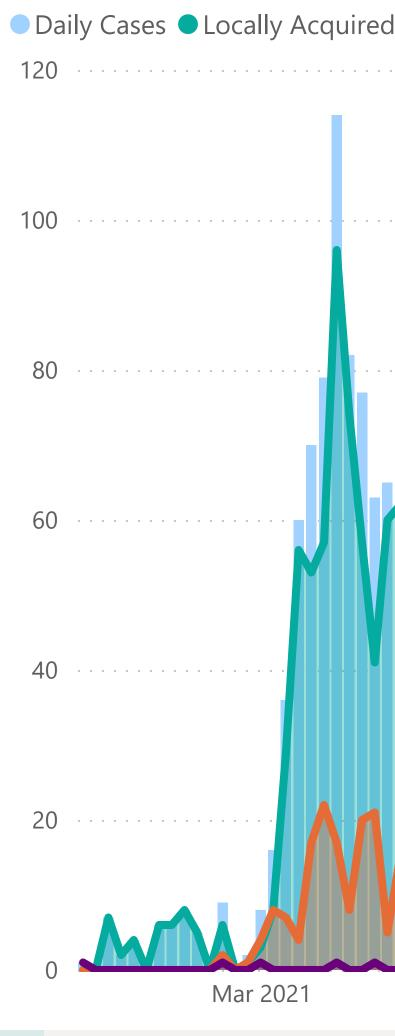


EXPLANATION OF TERMS

Active: Cases currently being monitored by Contact Tracing From Travel: Cases identified during isolation following Travel Known Source: Cases with links to another known local case Unknown Source: Cases with no links to another known local case. Commonly referred to as "Community Spread" Pending Analysis: Contact Tracing have not completed investigation to determine source of infection



First Case in Selected Range 15 February 2021



			LOCALLY	Y ACQUIRED	
	ACTIVE CASES	FROM TRAVEL	KNOWN SOURCE	UNKNOWN SOURCE	PENDING
	0	0	0	0	(
	TOTAL CASES	FROM TRAVEL	KNOWN SOURCE	UNKNOWN SOURCE	PENDING
	1164	22	913	229	(
inked	l) Locally Acquired ((Unknown) •Travel			
h					
Λ					
	Apr 2021		May 2021	Jun 20	21





Case

Breakdown

Default Date Range: 15th Feb 2021 to present



EXPLANATION OF TERMS

Active: Cases currently being monitored by Contact Tracing From Travel: Cases identified during isolation following Travel Known Source: Cases with Contact Tracing links to another known local case

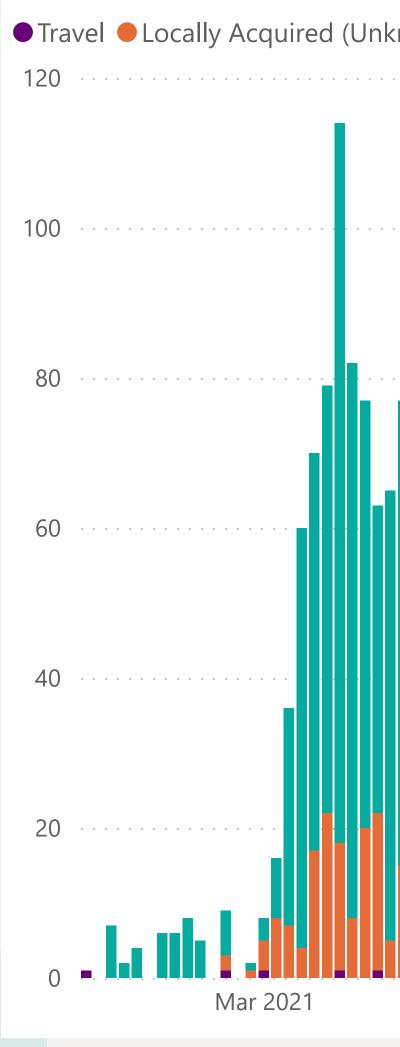
Unknown Source: Cases with no links to another known local case. commonly referred to as "Community Spread" **Pending Analysis:** Contact Tracing have not completed investigation to determine source of infection

V2.0



Selected Range 15 February 2021

First Case in



			LOCALLY ACQUIRED		
	ACTIVE CASES	FROM TRAVEL	KNOWN SOURCE	UNKNOWN SOURCE	
	0	0	0	0	C
	TOTAL CASES	FROM TRAVEL	KNOWN SOURCE	UNKNOWN SOURCE	PENDING A
	1164	22	913	229	C
nown)	Locally Acquired (Li	nked)			
L.					
I.					
	Apr 2021		May 2021	Jun 202	21





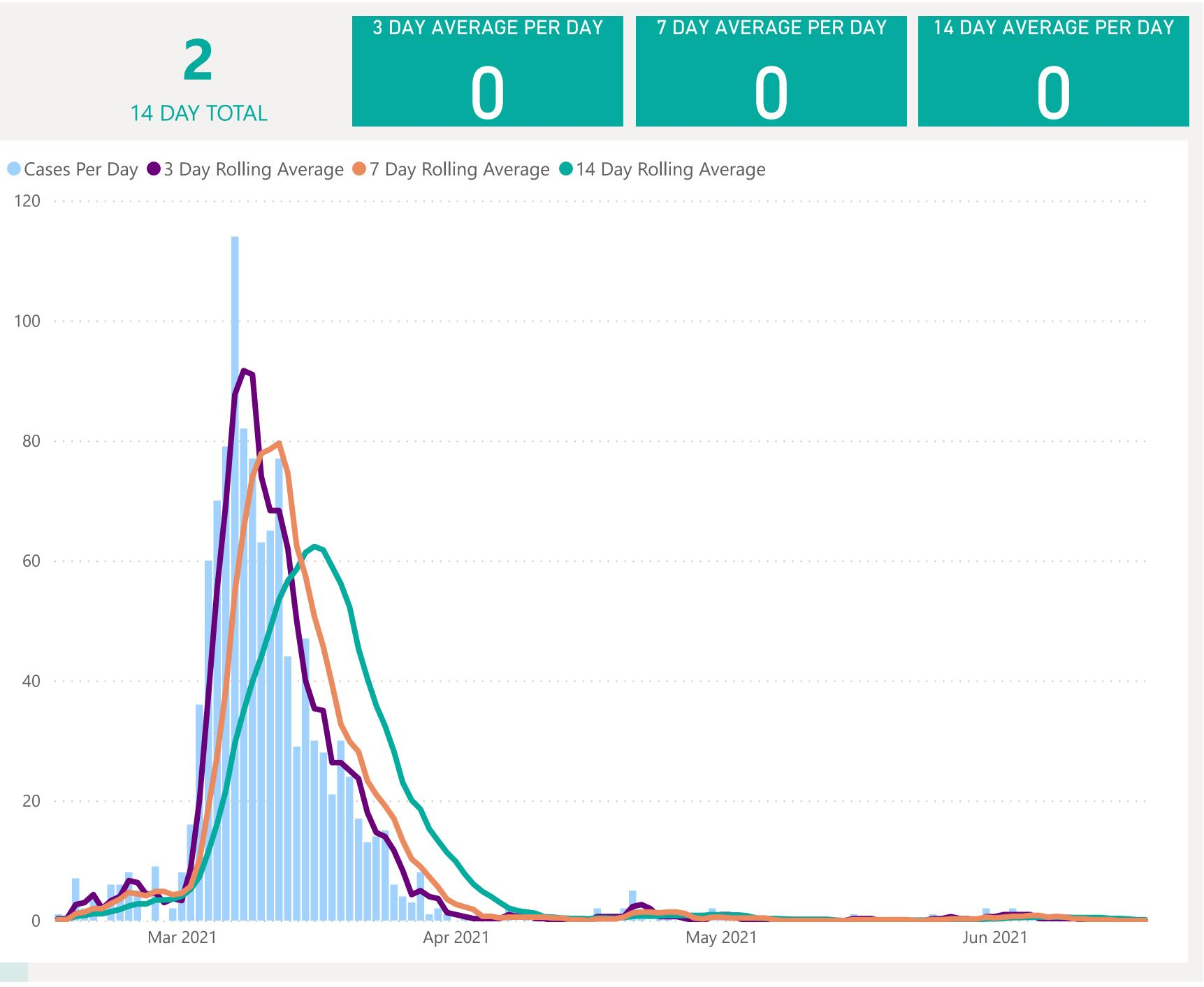
Rolling Averages

Default Date Range: 15th Feb 2021 to present



Last Refreshed 19/06/2021 at 14:21 pm

V2.0



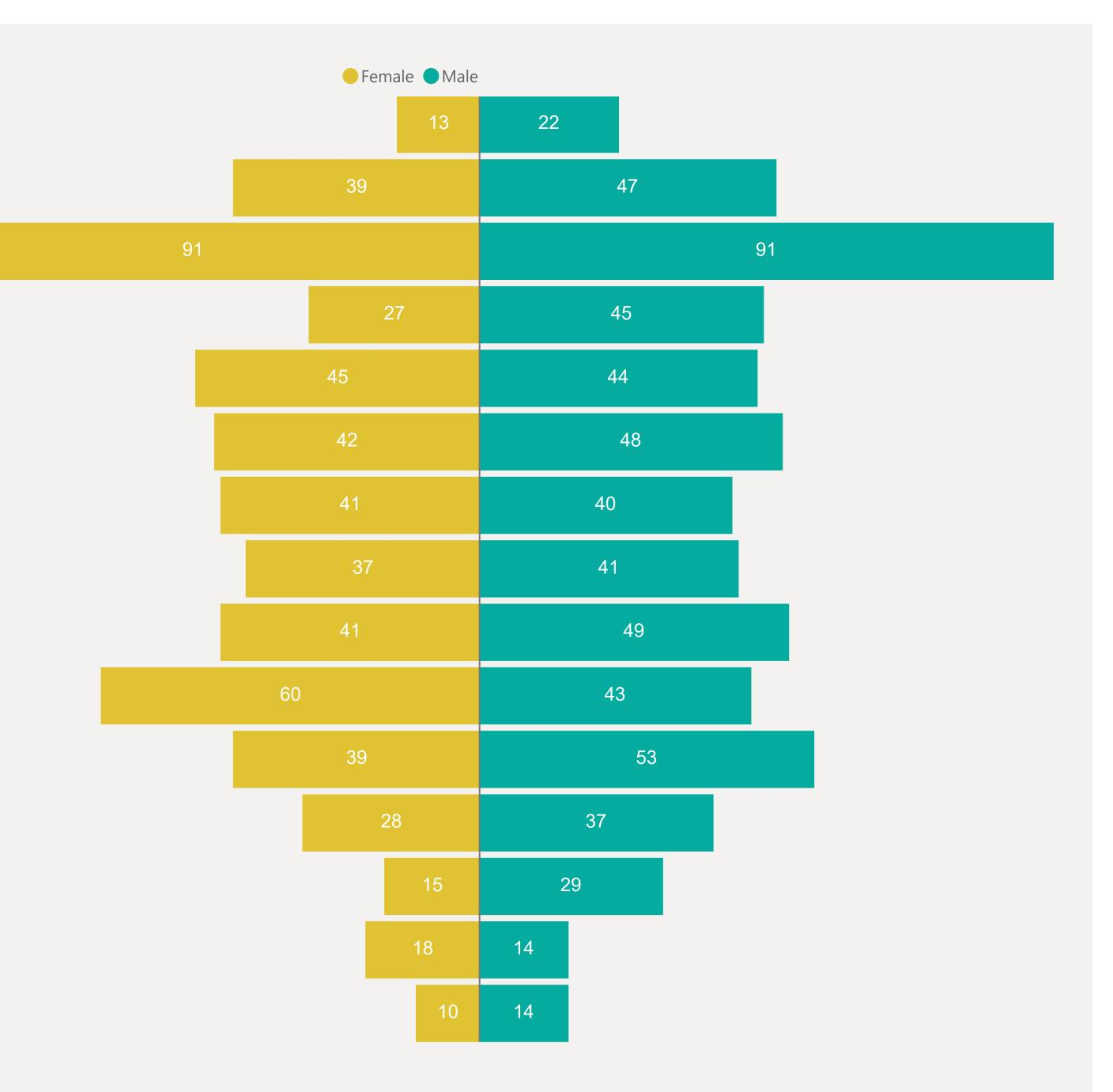


Age & Gender Profile

15th Feb 2021 to present

0 - 4 Yrs 5 - 9 Yrs 10 - 14 Yrs 15 - 19 Yrs 20 - 24 Yrs 25 - 29 Yrs 30 - 34 Yrs 35 - 39 Yrs 40 - 44 Yrs 45 - 49 Yrs 50 - 54 Yrs 55 - 59 Yrs 60 - 64 Yrs 65 - 69 Yrs 70+ Yrs

Last Refreshed 19/06/2021 at 14:21 pm V2.0

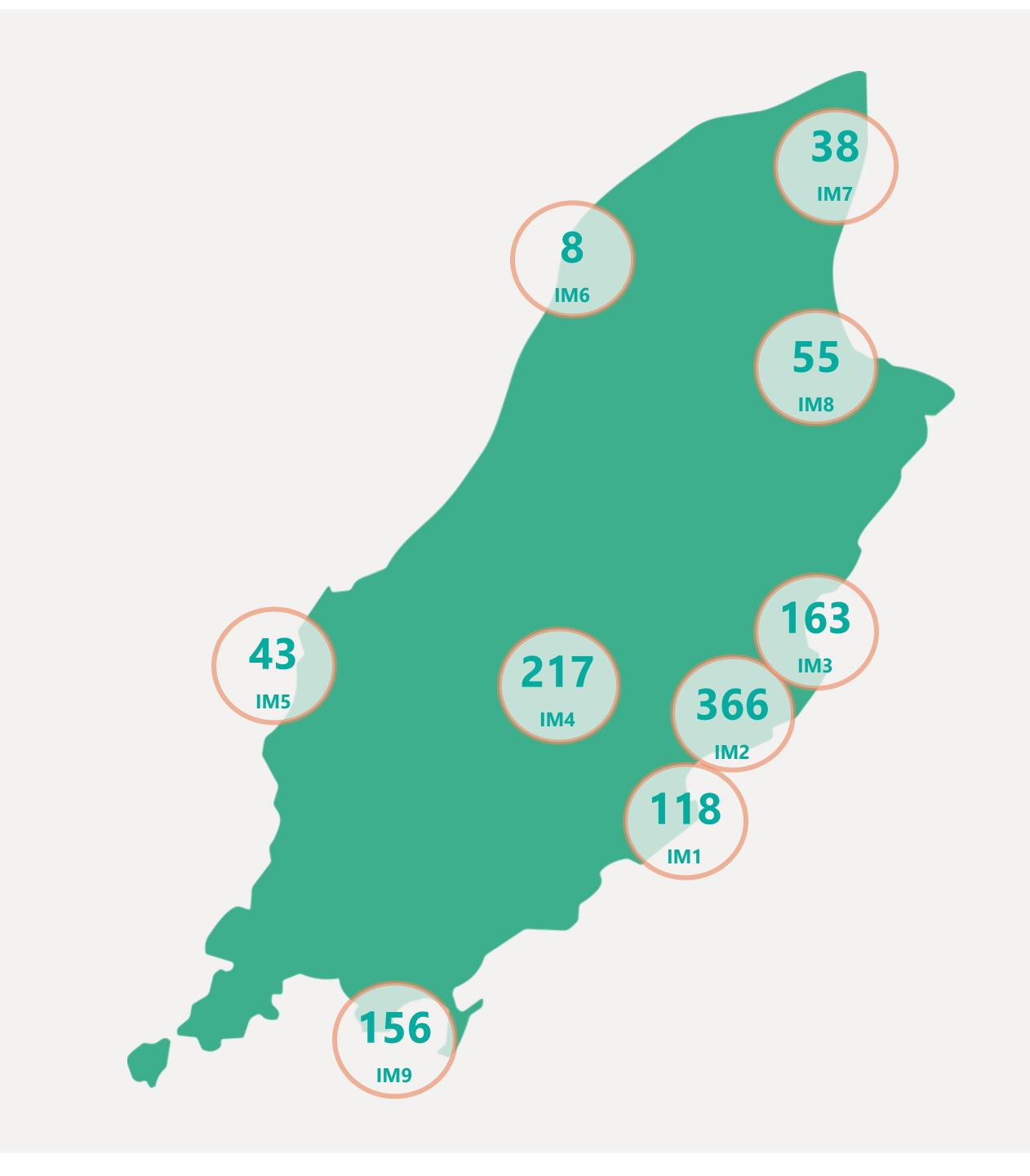




Location

15th Feb 2021 to present

Last Refreshed 19/06/2021 at 14:21 pm V2.0





Symptoms Overview

Default Date Range: 15th Feb 2021 to present

SELECT DATE RANGE				
15/02/2021	18/06/2021			
		\bigcirc \bigcirc		

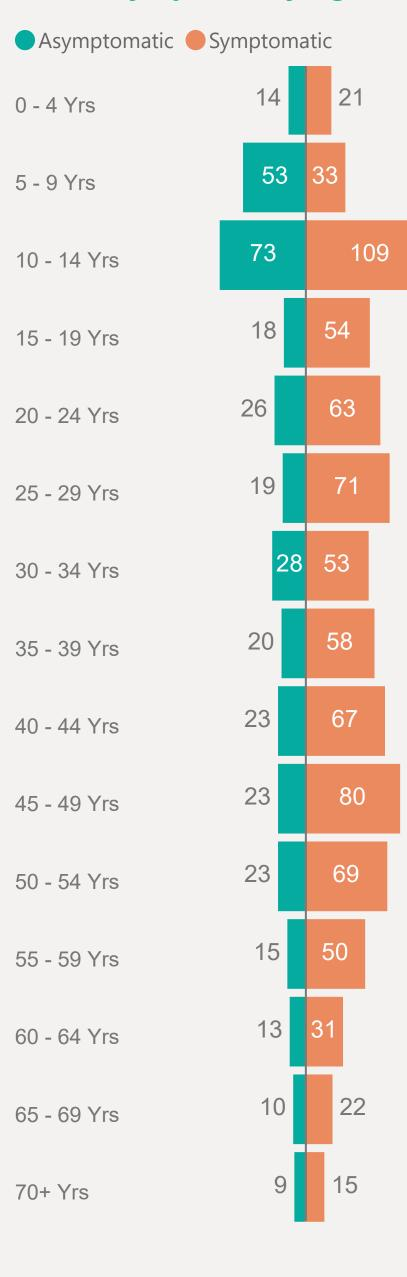
EXPLANATION OF TERMS

Asymptomatic: Case does not display expected symptoms of Covid19

Symptomatic: Case displays expected symptoms of Covid19

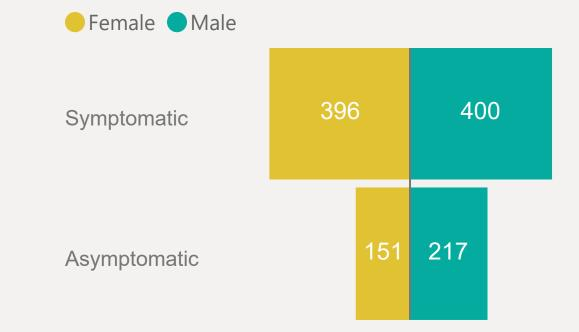


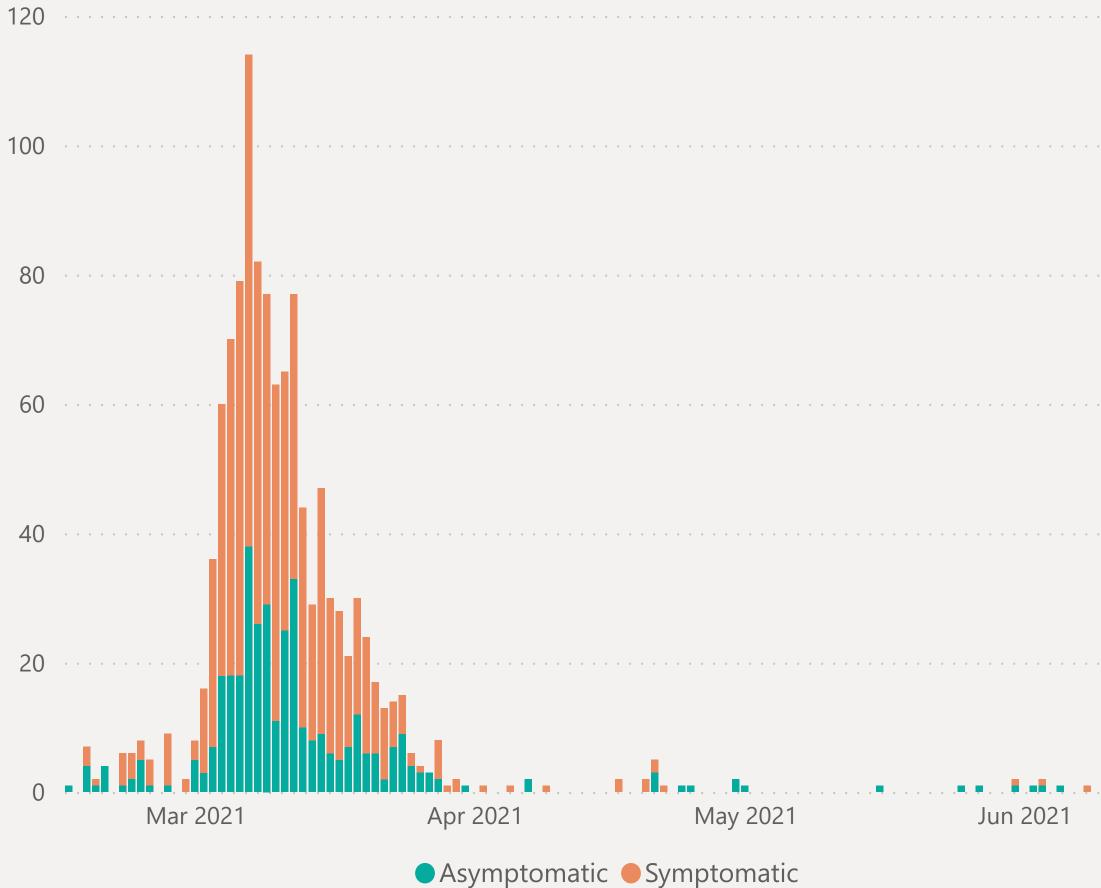
Symptoms By Age



Symptoms By Gender

Active Case Overview







Testing Overview Default Date 18/06/2021

Click here to Select Date Range

EXPLANATION OF TERMS

Tests Undertaken: Total tests carried out in date range Tests Concluded: Total tests where result has been determined Positive Result Rate: Average rate of positive results in date range

Awaiting Result Notification: Number of people waiting to be told their result

Booked Tests Tomorrow: Number of pre-arranged test bookings taking place tomorrow

Explanation: Testing data has been aggregated with case data to provide a filterable dataset that remains as accurate as possible compared to confirmed cases. This has introduced a small margin of error in total number of tests. We are working to minimise the translation error. Summary Testing data is available <u>here</u>



Last Refreshed 19/06/2021 at 14:21 pm

