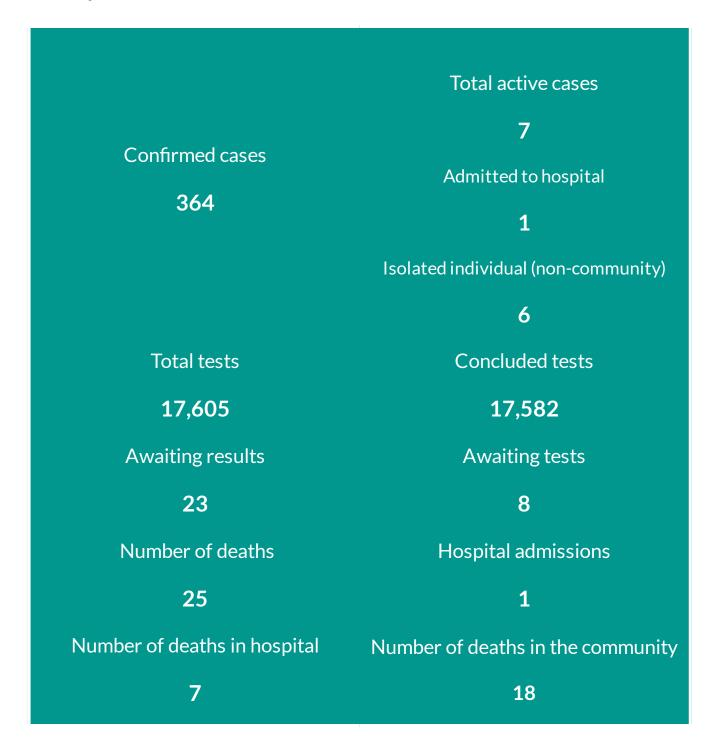


Coronavirus COVID-19





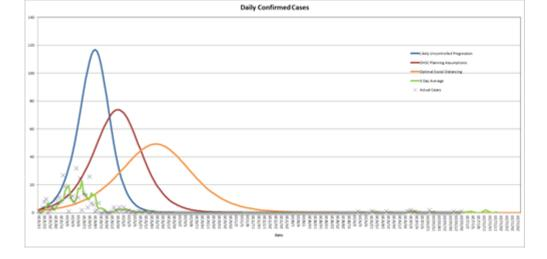
As at 4pm on 18 November 2020, in the Isle of Man there have been:



This information is also <u>available as open data</u>.

Daily confirmed cases

As at 4pm on 18 November 2020

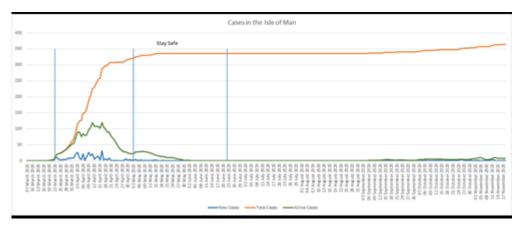


- Likely uncontrolled progression
- DHSC planning assumptions
- Optimal social distancing
- Three day average
- Fo Actual cases

The graph shows the daily confirmed cases and the projected infection rates for a best case scenario compared to a likely uncontrolled progression.

Cases in the Isle of Man

As at 4pm on 17 November 2020



- New cases
- Total cases
- F3 Active cases

The above chart shows active cases, new cases and total confirmed cases in the Isle of Man from the start of the coronavirus pandemic and how the Island is progressing through each phase.

Borders (all ports)

Closed to everyone from Friday 6 am on 27 March 2020 (except key workers, subject to prior approval; Isle of Man residents returning from overseas; Isle of Man residents returning to the Island after leaving to see immediate family for compassionate reasons, for example end of life or to attend a funeral; and non-Island residents who wish to travel to the Isle of Man on compassionate grounds, either to attend the funeral of a close family member or to visit a terminally ill close family relative.

People may leave the Island if they wish; however it may be difficult to return unless they meet the eligibility criteria for <u>current repatriation schemes</u>.

See: Travel advice

Businesses

Any legal requirement for social distancing in our community was removed on 15 June. Businesses are no longer legally required to take steps in relation to social distancing, such as encouraging employees to work from home, or limiting the number of customers in shops.

COVID-19 will remain a risk for some time and you must manage this risk in the same way you would manage any other risk to your staff or customers, in line with Health & Safety legislation. You may wish to continue to implement some enhanced hygiene and social distancing measures should this be deemed an appropriate and proportionate way to manage risks.

See: New guidance for businesses

Hospitals

Visiting restricted.

See: Visiting Policy

Schools

All school sites are open as normal.

See also: Schools and nurseries

Accommodation financial support for returning residents
Application forms and landing forms
Isle of Man resident registration
Advice for returning travellers
Compassionate application for UK residents
People wishing to move to the Isle of Man
Social distancing
Self-isolation
Eviction rights
Gatherings and freedom of movement
Guidance on face masks
Local food and produce delivery services
Managing household waste
Personal finance
Private vessels and aircrafts
Schools and nurseries
University students' belongings in the UK
Charities that can help
Contact numbers
Back to care

Latest from Twitter:

Chief Minister's statement on COVID-19 - 5 November 2020

Chief Minister's statement on COVID-19 - 5 November 2020

Isle of Man Government
Cabinet Office
Third Floor
Government Office
Bucks Road
Douglas
IM1 3PN



Legislation, guidance & plans

Emergency powers statutory documents

Guidance documents

Medium-term response document

Outbreak management plan

Open data & key indicators

Open data & key indicators downloads

Privacy

Privacy notice

Site Map Cookie Policy © Copyright 2020 Isle of Man Government