

## Case Summary

15th Feb 2021 to present

#### **EXPLANATION OF TERMS**

**Investigated Cases:** case information included in this dashboard.

**New Cases:** cases detected by swab testing. Not all of these cases are represented in the other figures in this dashboard.

**Pending Investigation:** case information not yet available for this dashboard.

**In Community:** represents all cases from travel, known and unknown source who are now isolating at home and not in hospital.

215
ACTIVE

210 IN COMMUNITY

5 0 HOSPITAL

0

**ICU** 

6632
INVESTIGATED CASES

17
New Cases

PENDING
INVESTIGATION

6417 CLOSED

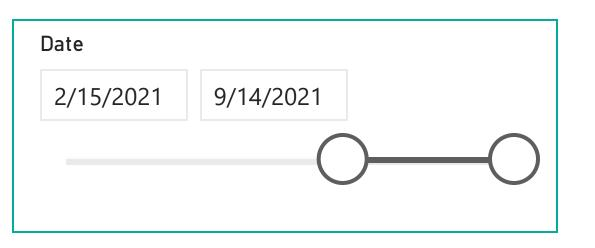
### **DEATHS**

Deaths due to Covid19 are no longer reported on this dashboard, please see the Weekly Public Health Surveillance Report for this information.



### Case Breakdown

Default Date Range: 15th Feb 2021 to present



### **EXPLANATION OF TERMS**

**Active:** Cases currently being monitored by Contact Tracing From Travel: Cases identified during isolation following Travel **Known Source:** Cases with links to another known local case **Unknown Source:** Cases with no links to another known local

case. Commonly referred to as "Community Spread" Pending Analysis: Contact Tracing have not completed

investigation to determine source of infection



**ACTIVE CASES** 215 **TOTAL CASES** 6632

**FROM TRAVEL** 38 586

**KNOWN SOURCE** 

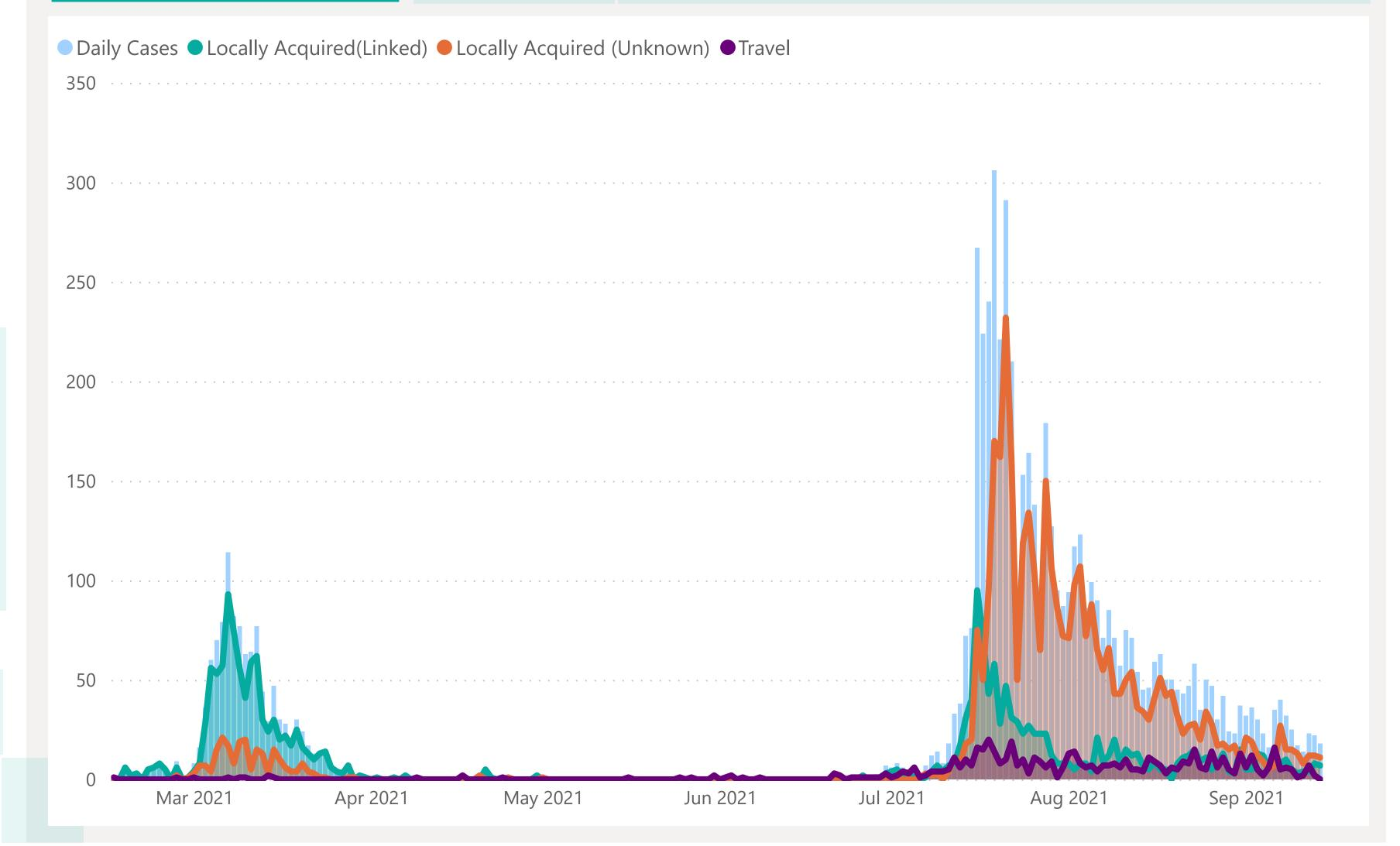
**LOCALLY ACQUIRED** 

UNKNOWN SOURCE PENDING ANALYSIS

1980

3667

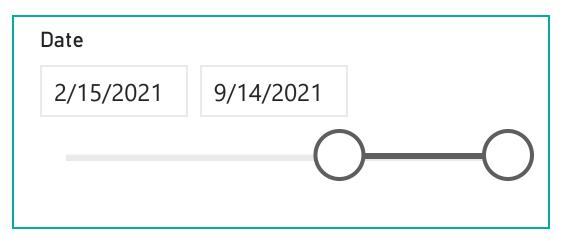
399





## Case Breakdown

Default Date Range: 15th Feb 2021 to present



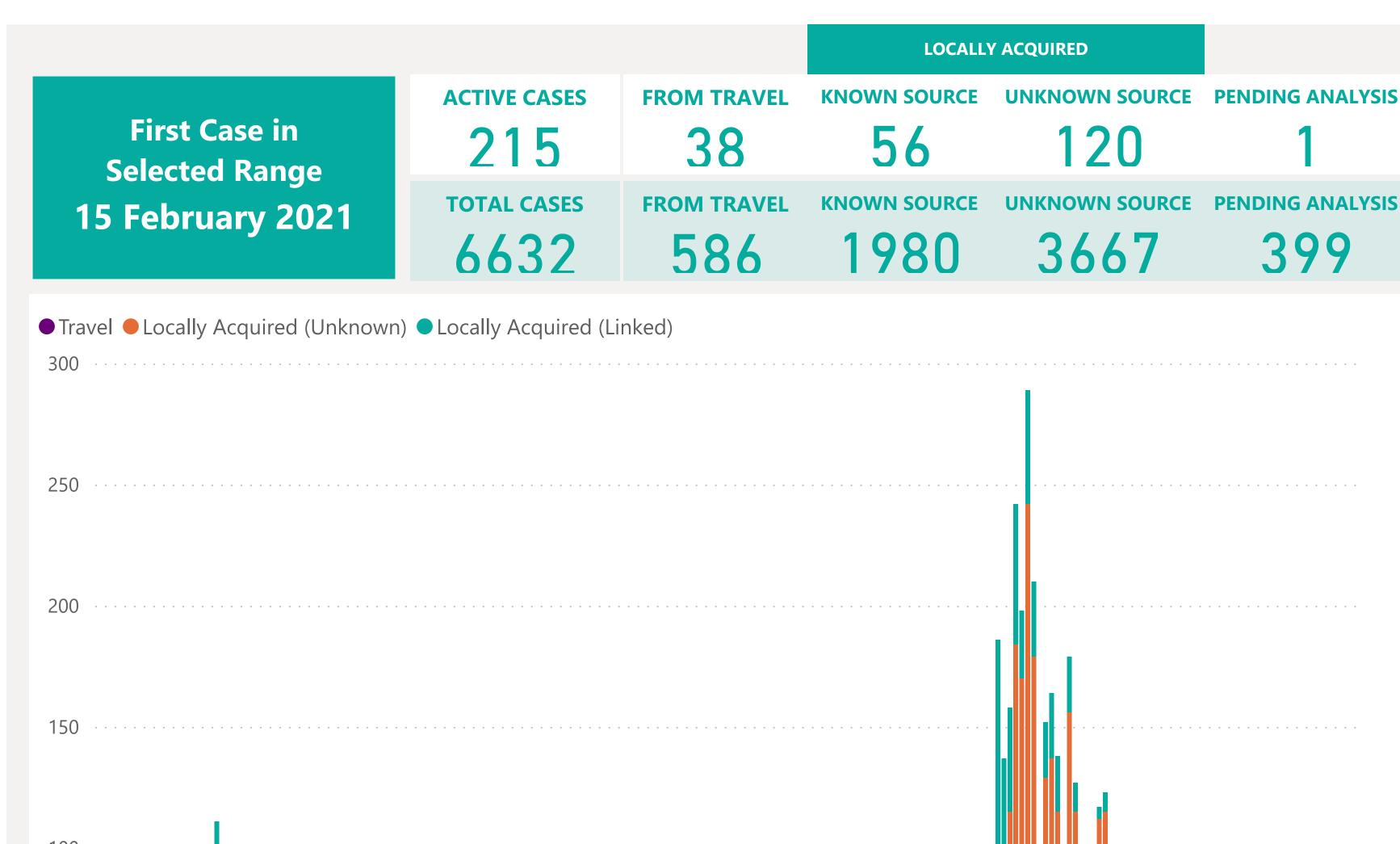
### **EXPLANATION OF TERMS**

Active: Cases currently being monitored by Contact Tracing From Travel: Cases identified during isolation following Travel **Known Source:** Cases with Contact Tracing links to another known local case

Unknown Source: Cases with no links to another known local

case. commonly referred to as "Community Spread" Pending Analysis: Contact Tracing have not completed

investigation to determine source of infection



Jun 2021

Jul 2021

Aug 2021

Sep 2021

399

Mar 2021


Apr 2021

May 2021



# Rolling Averages

Default Date Range: 15th Feb 2021 to present



36314 DAY TOTAL

21

3 DAY AVERAGE PER DAY

7 DAY AVERAGE PER DAY

26

14 DAY AVERAGE PER DAY

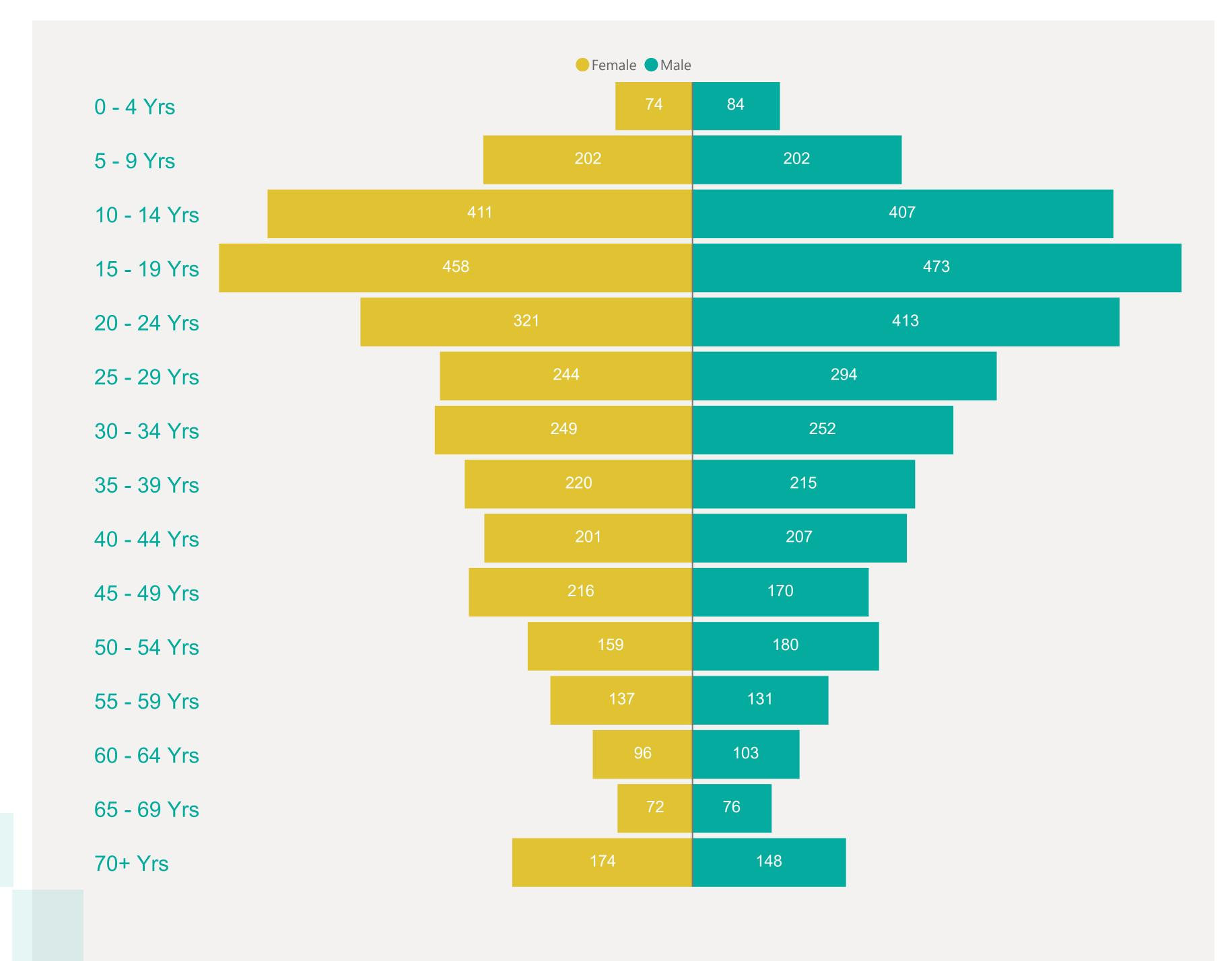
22

Cases Per Day● 3 Day Rolling Average● 7 Day Rolling Average● 14 Day Rolling Average Mar 2021 Apr 2021 May 2021 Jun 2021 Jul 2021 Aug 2021 Sep 2021



## Age & Gender Profile

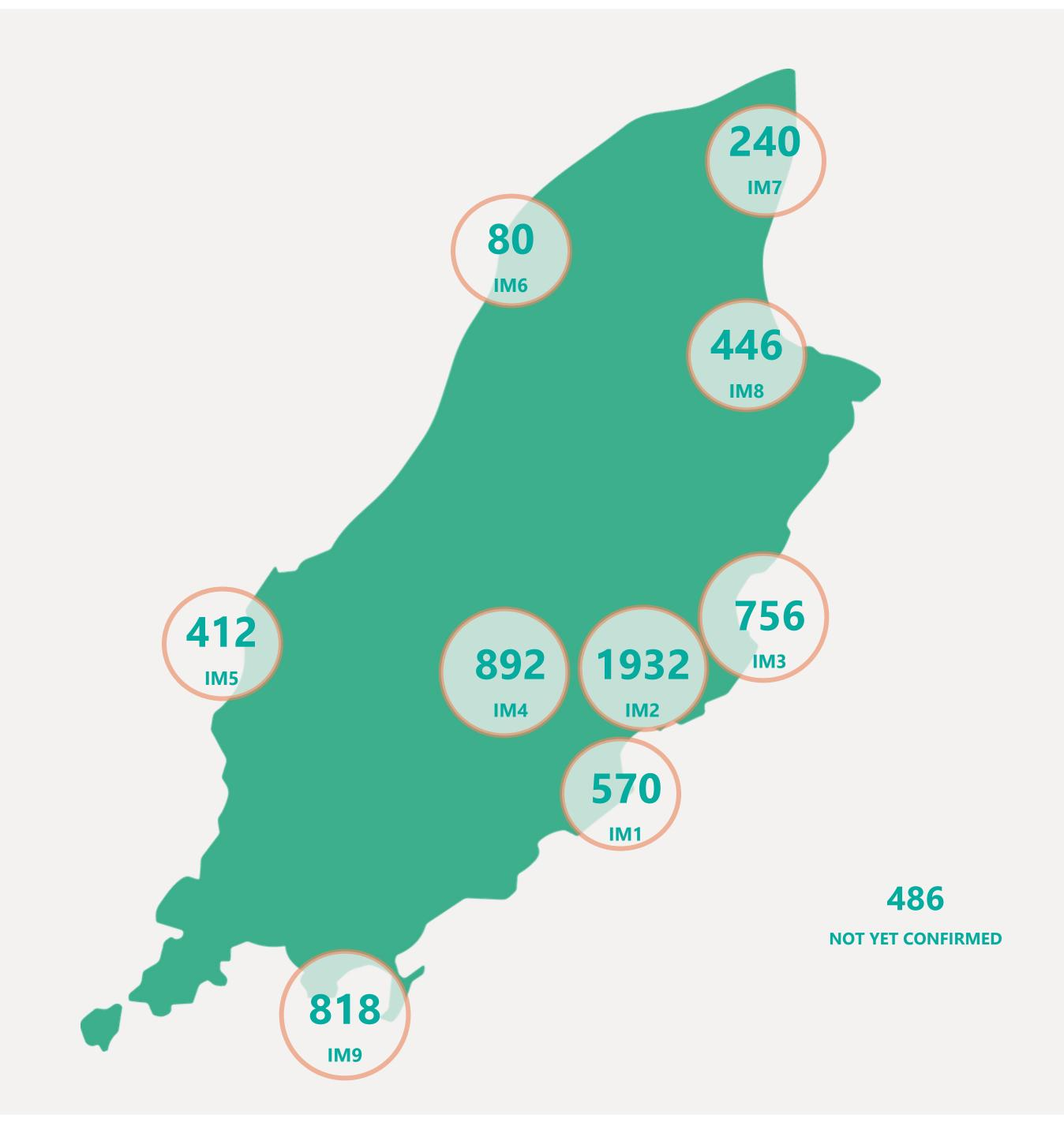
15th Feb 2021 to present





### Location

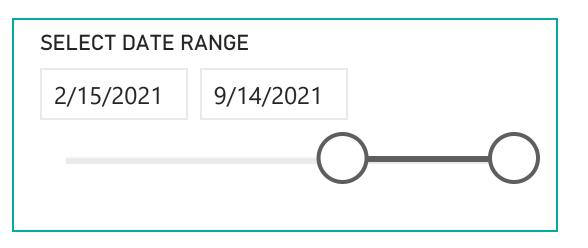
15th Feb 2021 to present





## Symptoms Overview

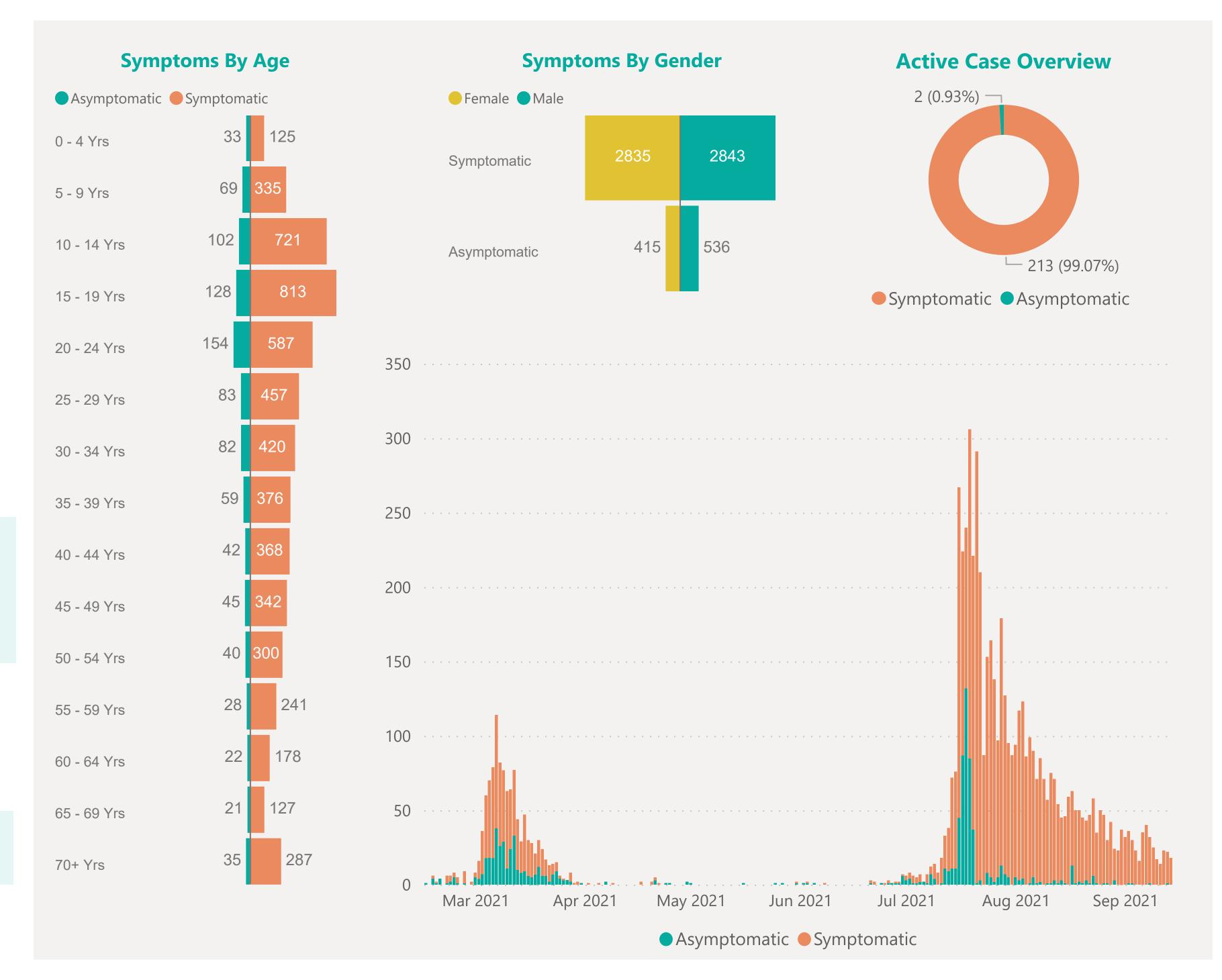
Default Date Range: 15th Feb 2021 to present



### **EXPLANATION OF TERMS**

**Asymptomatic:** Case does not display expected symptoms of Covid19

**Symptomatic:** Case displays expected symptoms of Covid19





# Testing Overview

Default Date 15/09/2021

Click here to Select Date Range

#### **EXPLANATION OF TERMS**

Tests Undertaken: Total tests carried out in date range

Tests Concluded: Total tests where result has been determined

Positive Result Rate: Average rate of positive results in date

range

Awaiting Result Notification: Number of people waiting to

be told their result

**Booked Tests Tomorrow:** Number of pre-arranged test

bookings taking place tomorrow

Explanation: Testing data has been aggregated with case data to provide a filterable dataset that remains as accurate as possible compared to confirmed cases. This has introduced a small margin of error in total number of tests. We are working to minimise the translation error. Summary Testing data is available <a href="here">here</a>

