

5 September 2020

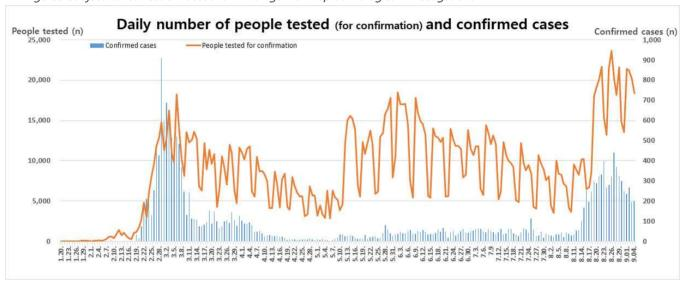
☐ As of 0:00, 5 September 2020, the total number of confirmed cases is 21,010 (including 2,877 imported cases), of which 16,009 cases have been discharged from isolation. There are 158 new local cases, 10 new imported cases, and 2 new death.

Overall case and test status, as of 0:00, 5 September (cumulative since 3 January 2020)

Period			Tested positiv	Tocting in	Tested negative			
(since 3 Jan)	Total	Confirmed	Discharged from isolation	Under isolation	Deceased	progress	(PCR)	
As of 0:00 4 September (Fri)	2,018,906	20,842	15,783	4,728	331	52,266	1,945,798	
As of 0:00 5 September (Sat)	2,037,045	21,010	16,009	4,668	333	52,077	1,963,958	
Difference	+18,139	+168	+226	-60	+2	-189	+18,160	

^{*} Based on case data reported to the KCDC

^{**} Testing in progress includes number of completed tests with negative results that are being recorded with delays ** Figures subject to correction based on findings from epidemiological investigations

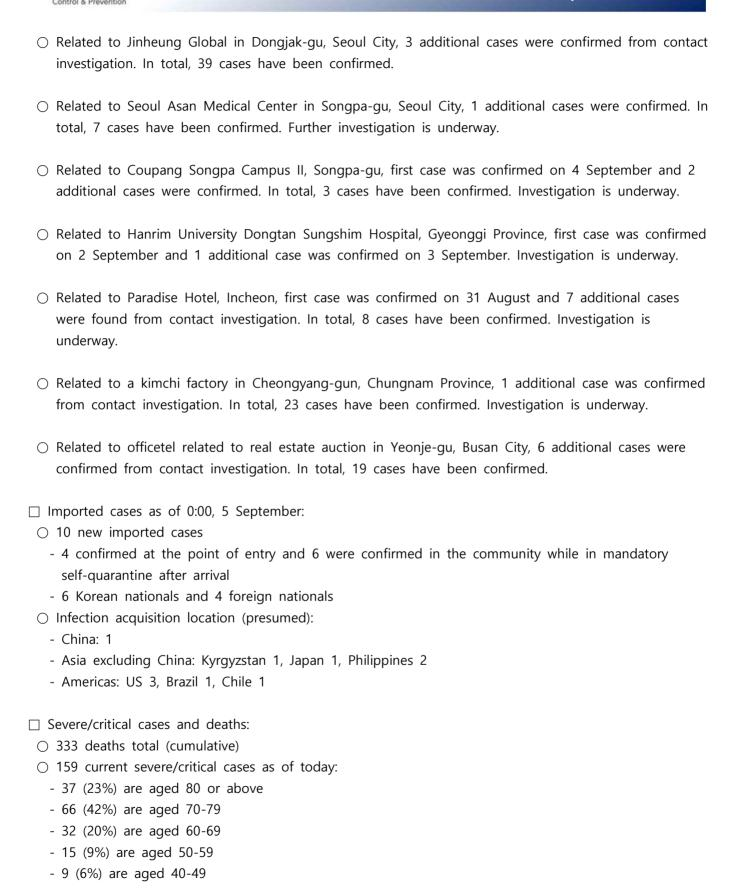


- ☐ Major local clusters as of 12:00 today (5 September):
 - * The specific figures below may differ from the daily reported statistics or figures disclosed by local municipalities due to factors such as report timing and differences in the time period considered
 - Related to Sarang Jeil Church in Seongbuk-gu, Seoul City, 4 additional cases were confirmed from contact investigation. In total, 1,156 cases have been confirmed.
 - 1,076 cases total in capital area (Seoul, Incheon, and Gyeonggi)
 - 80 cases total in other areas
 - Related to August 15 Seoul rallies, 37 additional cases were confirmed from investigation. In total,
 510 cases have been confirmed.
 - Rally related (202), further transmissions (239), police (8), under investigation (61)
 - 254 cases total in capital area (Seoul, Incheon, and Gyeonggi)
 - 256 cases total in other areas

KCDC Korea Centers for Disease Control & Prevention

Updates on COVID-19 in Republic of Korea

5 September 2020





Korea Centers for Disease Control & Prevention 5 September 2020

All	8.23.	8.24.	8.25.	8.26.	8.27.	8.28.	8.29.	8.30.	8.31.	9.1.	9.2.	9.3.	9.4.	9.5.
Critical	23	24	24	24	24	32	34	38	47	69	83	101	101	98
Severe	6	7	13	18	22	26	30	32	32	35	40	53	56	61
Total	29	31	37	42	46	58	64	70	79	104	123	154	157	159

○ Note:

- Critical: patients treated with mechanical ventilator, ECMO (Extracorporeal Membrane Oxygenation), CRRT (Continuous Renal Replacement Therapy)
- Severe: patients treated with oxygen mask and high flow oxygen therapy
- ICU treatment is decided based on the need for intensive care based on factors such as clinical condition and presence of any underlying medical condition and may differ from severe and critical case classification criteria. The number of severe/critical cases may not match the number of patients in ICU.
- ☐ The Enhanced Social Distancing Level 2 for the greater capital area has been extended to 20 September. KCDC advises the public to follow the guidelines for COVID-19 prevention.
 - O Dining in is not allowed in general restaurants (restaurants, bars, hofs, snack bars, fast food, fried chicken, etc.) during the hours from 9 pm to 5 am. (Takeout recommended)
 - O No eating or drinking is allowed inside the premises of franchise coffee/tea/drink shops and franchise ice cream parlors and bakeries. (Takeout recommended)
 - O Indoor fitness facilities such as gyms, golf practice, badminton, and table tennis are not available under the current gathering ban. (Home or outdoor activities recommended)
 - O Study cafes and study rooms are also not available due to the gathering ban. Hagwon and job training institutions also may not have on-site classes. (Online classes recommended)



5 September 2020

REGIONAL DISTRIBUTION AND EPIDEMIOLOGICAL LINKS OF CONFIRMED CASES

	Confirmed cases											
					usters					1		
Region	Total	Imported cases	Sub- total	Shin- cheonji cluster	Other local clusters	Related to imported cases	Other*	Under investigation	New cases	Other major clusters		
Seoul	4,251	392	2,456	8	2,377	71	657	746	50	Large clusters: • Nightclubs (277) • Richway (208)		
Busan	329	46	209	12	143	54	38	36	10	Guro-gu call center (170) Coupang fulfillment		
Daegu	7,077	71	5,334	4,512	818	4	928	744	5	center (152) • Gwangju door-to-door		
Incheon	784	89	542	2	532	8	82	71	14	sales (150) • Fitness/sport facility in Cheonan (123)		
Gwangju	413	45	295	9	280	6	46	27	8	Newly planted churches group (119)		
Daejeon	288	25	138	2	136	0	81	44	2	Recent clusters:		
Ulsan	112	32	57	16	37	4	16	7	1	Sarang Jeil Church August 15 Seoul rallies		
Sejong	67	9	45	1	43	1	9	4	0	Indoor fitness facility in Wonju		
Gyeonggi	3,578	517	2,107	29	2,012	66	521	433	51	Gwongneung Church Kimchi factory in Cheongyang		
Gangwon	205	25	121	17	103	1	34	25	3	Health supplement seller group in Daegu		
Chung- buk	139	27	67	6	54	7	22	23	4	Champion Table Tennis in Jungnang-gu Jinheung Global		
Chung- nam	378	46	234	0	233	1	49	49	4	Aviation security company in Gangseo		
Jeonbuk	89	27	33	1	32	0	21	8	2	Education facility for the disabled in		
Jeonnam	156	27	72	1	69	2	44	13	0	Seocho Incheon Seo-gu Office Nanum Nuriteo		
Gyeong- buk	1,473	47	1,097	566	531	0	196	133	1	BHC Sinheung Sujin Branch		
Gyeong- nam	251	64	151	32	116	3	18	18	8	Darae Auction (real estate auction agency) Seoul Theological		
Jeju	48	16	11	0	10	1	15	6	1	College • Woori Jeil Church		
Ports of Entry	1,372	1,372	0	0	0	0	0	0	4	Yeouido Full Gospel Church Hyundai Commercial		
Total	21,010 (%)	2,877 (13.7)	12,969 (61.7)	5,214 (24.8)	7,526 (35.8)	229 (1.1)	2,777 (13.2)	2,387 (11.4)	168	Gangseo • Cheonan Hospital		

^{*} Includes contacts of confirmed cases

^{**} The interim classification is based on the reporting location, which may change depending on further epidemiological investigation.



5 September 2020

0 (0.0)

Control & Prevention													-		
			Þ	GE DI	STRIBU	JTIC	N	OF S	EVERE	CASES	5				
	8.23	8.24	8.25	8.26	8.27	8.2	28	8.29	8.30	8.31	9.1	9.2	9.3	9.4	9.5
Total	29	31	37	42	46	58	8	64	70	79	104	123	154	157	159
Severe	23	24	24	24	24	32	2	34	38	47	69	83	101	101	98
Very severe	6	7	13	18	22	26	6	30	32	32	35	40	53	56	61
		Tota	al	Seve	ere	(%	6)		Very s	severe	(%)	
Total		159	9		98	(10	0)			6	1 (100)	
80 and abov	/e	37			23	(37	7)			1	4 (23.0)	
70-79		66			40	(60	6)			2	6 (42.6)	
60-69		32			22	(32	2)			1	0 (16.4)	
50-59		15			10	(1!	5)				5 (8.2)	
40-49		9			3	(9)				6 (9.8)	
30-39		0			0	(0)				0 (0.0)	
20-29		0			0	(0)				0 (0.0)	
10-19		0			0	(0)				0 (0.0)	

0 (0

0

0-9



5 September 2020

Confirmed cases by gender and age group

			(%)	Total	(%)	Incidence rate*
		cases	(70)	cases	(70)	(per 100,000)
Total		168	(100)	21,010	(100)	40.52
Sex	Male	82	(48.81)	9,535	(45.38)	36.87
Sex	Female	86	(51.19)	11,475	(54.62)	44.16
	80 or above	9	(5.36)	851	(4.05)	44.81
	70-79	18	(10.71)	1,596	(7.60)	44.25
	60-69	42	(25.00)	3,178	(15.13)	50.09
	50-59	38	(22.62)	3,845	(18.30)	44.36
Age	40-49	19	(11.31)	2,816	(13.40)	33.57
	30-39	19	(11.31)	2,604	(12.39)	36.96
	20-29	14	(8.33)	4,441	(21.14)	65.25
	10-19	6	(3.57)	1,194	(5.68)	24.17
	0-9	3	(1.79)	485	(2.31)	11.69

^{*} Total (cumulative) number of cases reported since January 2020 by sex and age / Population by sex and age (based on resident registration data of the Ministry of the Interior as of January 2020)

Deaths by gender and age group

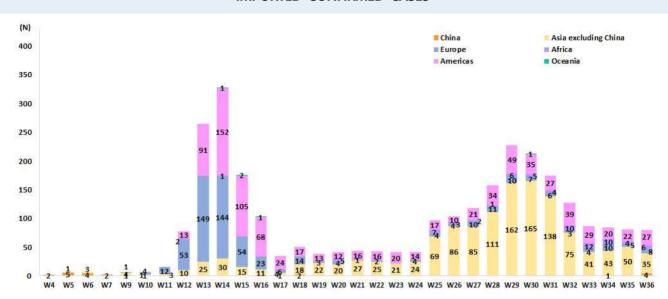
		New	(%)	Total	(9/)	Case fatality
		deaths	(%)	deaths	(%)	rate (%)
Total		2	(100)	333	(100)	1.58
Sex	Male	1	(50.00)	176	(52.85)	1.85
Sex	Female	1	(50.00)	157	(47.15)	1.37
	80 or above	2	(100)	169	(50.75)	19.86
	70-79	0	-	100	(30.03)	6.27
	60-69	0	-	42	(12.61)	1.32
	50-59	0	-	16	(4.80)	0.42
Age	40-49	0	-	4	(1.20)	0.14
	30-39	0	-	2	(0.60)	0.08
	20-29	0	-	0	(0.00)	0.00
	10-19	0	-	0	(0.00)	0.00
	0-9	0	-	0	(0.00)	0.00

^{*} Case fatality rate (CFR) = Number of deaths / Number of confirmed cases x 100



5 September 2020

IMPORTED CONFIRMED CASES



5 September 2020

NEW CASES (LAST 2 WEEKS) BY CHAIN OF TRANSMISSION

