

13 September 2020

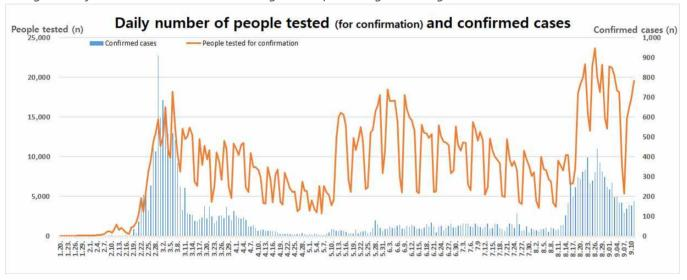
☐ As of 0:00, 13 September 2020, the total number of confirmed cases is 22,176 (including 3,003 imported cases), of which 18,226 cases have been discharged from isolation. There are 99 new local cases, 22 new imported cases, and 3 new deaths.

Overall case and test status, as of 0:00, 13 September (cumulative since 3 January 2020)

Period			Tested positiv	Tocting in	Tested negative			
(since 3 Jan)	Total	Confirmed	Discharged from isolation	Under isolation	Deceased	progress	(PCR)	
As of 0:00 12 September (Sat)	2,135,457	22,055	18,029	3,671	355	27,826	2,085,576	
As of 0:00 13 September (Sun)	2,143,270	22,176	18,226	3,592	358	27,705	2,093,389	
Difference	+7,813	+121	+197	-79	+3	-121	+7,813	

^{*} Based on case data reported to the KCDA

^{**} Testing in progress includes number of completed tests with negative results that are being recorded with delays ** Figures subject to correction based on findings from epidemiological investigations

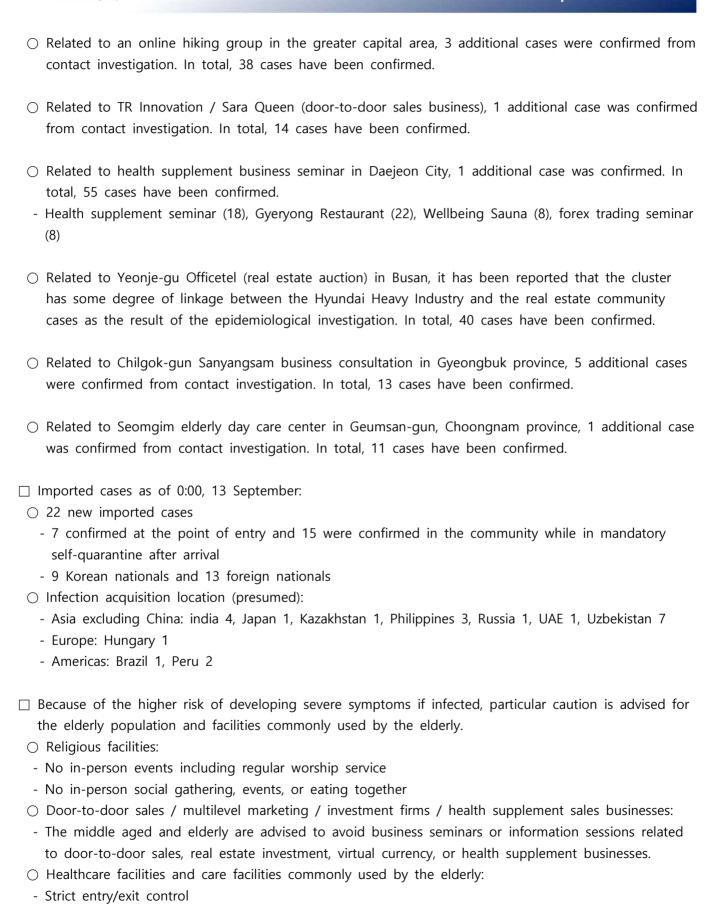


- ☐ Major local clusters as of 12:00 today (13 September):
 - * The specific figures below may differ from the daily reported statistics or figures disclosed by local municipalities due to factors such as report timing and differences in the time period considered
 - Related to August 15 Seoul rallies, 12 additional cases were confirmed. In total, 577 cases have been confirmed.
 - Rally related (212), further transmissions (313), police (8), under investigation (44)
 - 267 cases total in capital area (Seoul, Incheon, and Gyeonggi)
 - 310 cases total in other areas
 - Related to Severance Hospital in Seodaemun-gu, Seoul City, 6 additional cases were confirmed from contact investigation. In total, 29 cases have been confirmed.

KDCA Korea Disease Control and Prevention Agency

Updates on COVID-19 in Republic of Korea

13 September 2020





13 September 2020

- Staff of such facilities should try to avoid social gatherings or visiting publicly used facilities
- If a resident/patient shows symptoms, help them to get tested as soon as possible
- Mask wearing and other prevention measures
- O General guidance:
- Stay home as much as possible and avoid contact with others
- Wear mask if going out
- Visit screening clinic to get treated/tested immediately if feeling sick
- ☐ KCDA stressed the importance of public participation in containing the COVID-19 outbreak and requested the public for continued support of and participation in social distancing guidelines.

Public Guidance for Level 2 Social Distancing

- ① Do not go to work if feeling sick
- Call KCDA call center by dialing 1339 or contact local public health center or screening clinic
- 2 Postpone or cancel non-essential outings, social gatherings, events, or travel
- Essential travel includes getting medical care, buying necessities, or to going to work
- At restaurants or cafes, order takeout rather than dining in
- Home training or outdoor exercising is recommended in place of going to gyms
- For social activities, utilize PC or smartphones to have online meetings
- Use online shopping over physical stores
- ③ If going out, wear mask and follow infection prevention guidelines
- Do not visit crowded, confined, or close-contact places with poor ventilation
- Wear mask indoors as well as outdoors whenever 2m distancing can't be maintained
- Ensure mask covers mouth and nose completely and do not touch mask
- Keep mask on except to drink or eat
- Maintain physical distance from other people (2m recommended, 1m minimum)
- No droplet-producing activities such as shouting, singing out loud, or chanting
- No physical contact with others such as handshakes or hugs

Guidance on proper mask wearing

- ▲ Wear mask when going out
- ▲ Mask should cover mouth and nose completely
- ▲ Do not touch mask surface with hands
- ▲ Keep mask on at all times except while eating or drinking

Guidance for managers and staff of facilities used by the elderly

- ▲ Do not visit publicly used facilities such as cafes, restaurants, bars, pubs, singing rooms, and PC cafes
- ▲ Cancel or postpone travel plans or social gatherings
- ▲ Do not go to work if having suspected symptoms and get tested
- ▲ Carefully follow infection prevention guidelines including mask wearing and hand washing while at work
- ▲ Restrict access of outsiders
- ▲ Disinfect frequently touched surfaces often
- ▲ Ventilate often including while air conditioner is on
- ▲ If an inpatient or resident shows fever, cough, or other suspected symptoms, help them to get tested as soon as possible



13 September 2020

REGIONAL DISTRIBUTION AND EPIDEMIOLOGICAL LINKS OF CONFIRMED CASES

	Confirmed cases											
				Cl	usters							
Region	Total	Imported cases	Sub- total	Shin- cheonji cluster	Other local clusters	Related to imported cases	Other*	Under investigation	New cases	Other major clusters		
Seoul	4,670	400	2,631	8	2,552	71	772	867	31	Past large clusters: • Seongbuk-gu Sarang Jeil Church (1,165)		
Busan	354	46	217	12	150	55	44	47	3	Nightclubs (277) Richway (208) Guro-gu call center		
Daegu	7,108	76	5,346	4,512	830	4	941	745	14	(170) • Coupang fulfillment		
Incheon	824	92	562	2	552	8	89	81	3	center (152) • Gwangju door-to-door sales (150)		
Gwangju	478	50	334	9	319	6	63	31	3	• Fitness/sport facility in Cheonan (123)		
Daejeon	341	26	162	2	160	0	106	47	2	Newly planted churches group (119)		
Ulsan	140	36	63	16	43	4	28	13	7	Recent clusters: • August 15 Seoul		
Sejong	70	9	47	1	45	1	10	4	0	rallies • Nichiren Shoshu Seoul		
Gyeonggi	3,903	538	2,213	29	2,118	66	620	532	32	Mission Guro-gu apartments / Geumcheon-gu		
Gangwon	216	26	131	17	113	1	35	24	1	livestock business Indoor fitness facility		
Chung- buk	147	29	68	6	55	7	26	24	0	in Wonju • Severance Hospital		
Chung- nam	434	51	241	0	240	1	80	62	11	Coupang Songpa 2CampOnline hiking group		
Jeonbuk	99	34	33	1	32	0	22	10	2	Donggwangju Table Tennis Club in		
Jeonnam	166	33	76	1	73	2	45	12	0	Gwangju BF Mobile Telemarketing Call		
Gyeong- buk	1,487	51	1,102	566	536	0	199	135	2	Center • Suncheonhyang		
Gyeong- nam	268	70	159	32	124	3	16	23	3	University Cheonan Hospital Hyemin Hospital		
Jeju	53	18	11	0	10	1	18	6	0	Yeonje-gu officetel (real estate auction)		
Ports of Entry	1,418	1,418	0	0	0	0	0	0	7	In The Light ChurchAnyang/Gunpo social gathering		
	22,176	3,003	13,396	5,214	7,952	230	3,114	2,663		Kimchi factory in		
Total	(%)	(13.5)	(60.4)	(23.5)	(35.9)	(1.0)	(14.0)	(12.0)	121	Cheongyang-gun • Seohaero Church		

^{*} Includes contacts of confirmed cases

** The interim classification is based on the reporting location, which may change depending on further epidemiological investigation.

- A -- 4 -



13 September 2020

AGE DISTRIBUTION OF SEVERE CASES														
	8.31	9.1	9.2	9.3	9.4	9.5	9.6	9.7	9.8	9.9	9.10	9.11	9.12	9.13
Total	79	104	123	154	157	159	163	162	150	154	169	175	164	157
Severe	47	69	83	101	101	98	101	101	92	89	97	92	89	86
Very severe	32	35	40	53	56	61	62	61	58	65	72	83	75	71

^{* 1} case removed due to reclassification of severity

	Total	Severe	(%)	Critical	(%)
Total	157	86	(100)	71	(100)
80 and above	36	27	(31.4)	9	(12.7)
70-79	63	23	(26.7)	40	(56.3)
60-69	38	23	(26.7)	15	(21.1)
50-59	14	9	(10.5)	5	(7.0)
40-49	5	3	(3.5)	2	(2.8)
30-39	1	1	(1.2)	0	(0.0)
20-29	0	0	(0.0)	0	(0.0)
10-19	0	0	(0.0)	0	(0.0)
0-9	0	0	(0.0)	0	(0.0)

13 September 2020

CONFIRMED CASES BY GENDER AND AGE GROUP

		Now socos	(0/)	Total cases	(0/)	Incidence rate*
		New cases	(%)	Total cases	(%)	(per 100,000)
Total		121	(100)	22,176	(100)	42.77
Sex	Male	63	(52.07)	10,126	(45.66)	39.15
Sex	Female	58	(47.93)	12,050	(54.34)	46.37
	80 or above	4	(3.31)	905	(4.08)	47.65
	70-79	12	(9.92)	1,722	(7.77)	47.74
	60-69	30	(24.79)	3,455	(15.58)	54.46
	50-59	19	(15.70)	4,080	(18.40)	47.08
Age	40-49	11	(9.09)	2,957	(13.33)	35.25
	30-39	14	(11.57)	2,727	(12.30)	38.71
	20-29	24	(19.83)	4,567	(20.59)	67.10
	10-19	3	(2.48)	1,233	(5.56)	24.96
	0-9	4	(3.31)	530	(2.39)	12.78

^{*} Total (cumulative) number of cases reported since January 2020 by sex and age / Population by sex and age (based on resident registration data of the Ministry of the Interior as of January 2020)

DEATHS BY GENDER AND AGE GROUP

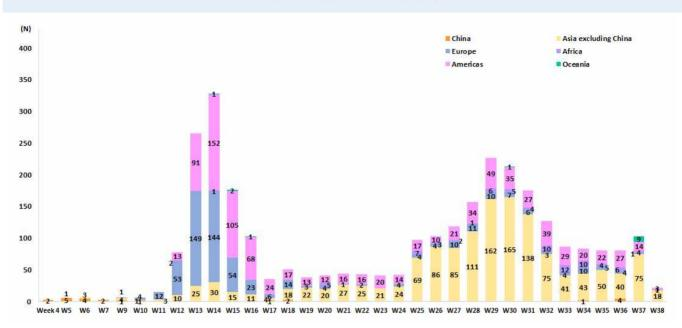
		New	(%)	Total	(%)	Case fatality
		deaths	(70)	deaths	(70)	rate (%)
Total		3	(100)	358	(100)	1.61
Sex	Male	1	(33.33)	187	(52.23)	1.85
Jex	Female	2	(66.67)	171	(47.77)	1.42
	80 or above	2	(66.67)	183	(51.12)	20.22
	70-79	1	(33.33)	110	(30.73)	6.39
	60-69	0	-	42	(11.73)	1.22
	50-59	0	-	17	(4.75)	0.42
Age	40-49	0	-	4	(1.12)	0.14
	30-39	0	-	2	(0.56)	0.07
	20-29	0	-	0	-	-
	10-19	0	-	0	-	-
	0-9	0	-	0	-	-

^{*} Case fatality rate (CFR) = Number of deaths / Number of confirmed cases x 100



13 September 2020

IMPORTED CONFIRMED CASES



13 September 2020

NEW CASES (LAST 2 WEEKS) BY CHAIN OF TRANSMISSION

