## **National COVID-19 daily report**



This report collates laboratory data from the public- and private-sectors. Laboratory test data have been de-duplicated to the level of individual persons. These are provisional data and may be updated with further data cleaning.



Northern Cape

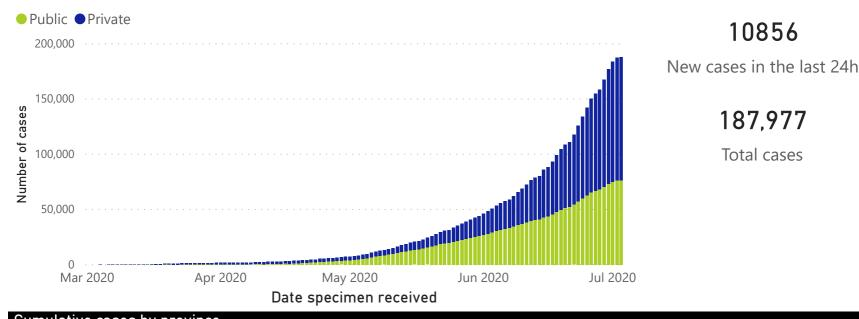
#### Person-level case data

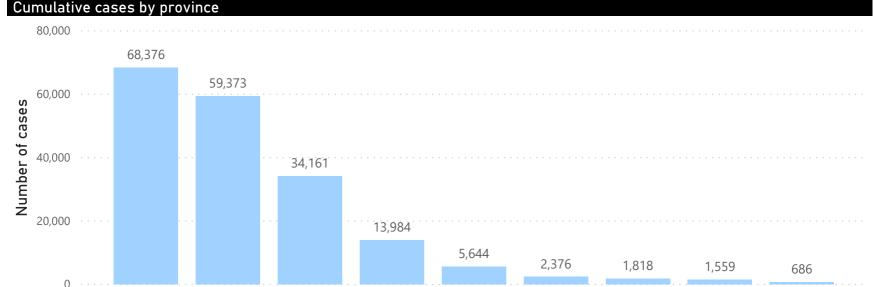


Western Cape

Gauteng

Eastern Cape





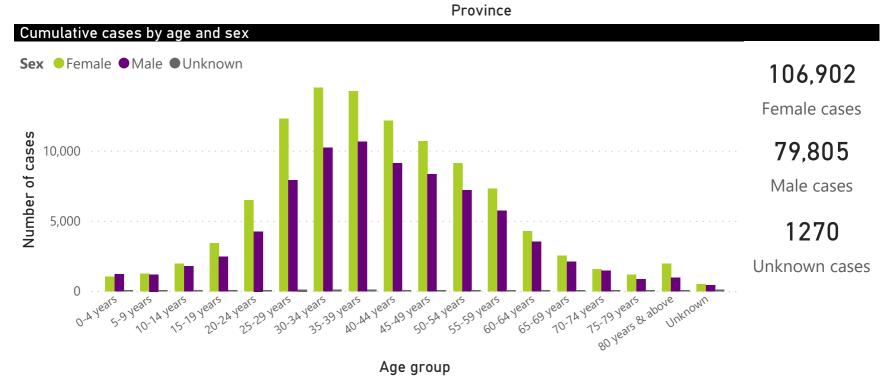
KwaZulu-Natal

North West

Free State

Mpumalanga

Limpopo



# **National COVID-19 daily report**



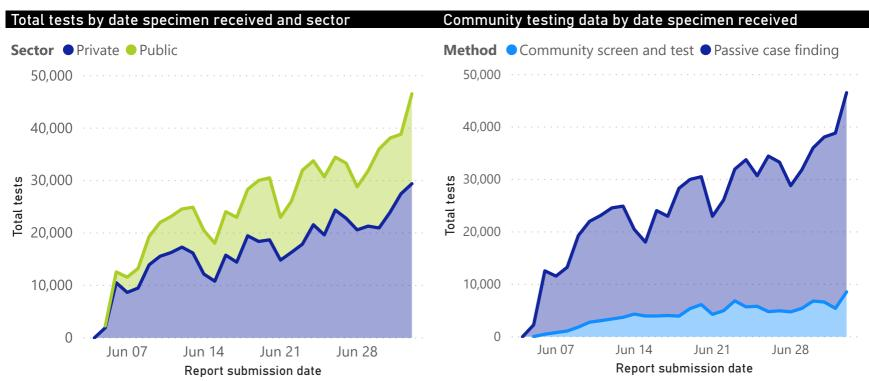
This report collates laboratory data from the public- and private-sectors. Laboratory test data have been de-duplicated to the level of individual persons. These are PUBLIC OF SOUTH AFRICA provisional data and may be updated with further data cleaning. Case-finding method as captured by the laboratory information system.



### COVID-19 PCR testing data

All testing data					Testing data by case-finding method				
Sector	Total tests	% Total tests	New tests	% New tests	Case finding method	Total tests	% Total tests	New tests	% New tests
Private	949,020	53%	29,409	63%	Passive case finding	1,359,580	76%	38,024	81%
Public	843,058	47%	17,515	37%	Community screen and test	432,498	24%	8,900	19%
Total	1,792,078	100%	46,924	100%	Total	1,792,078	100%	46,924	100%

<sup>\*</sup>Case-finding method as captured by the laboratory information system.



### Comparison of daily cases and tests performed



