National COVID-19 daily report

This report collates laboratory data from the public- and private-sectors. Laboratory test data have been de-duplicated to the level of individual persons. These are

7/25/2020

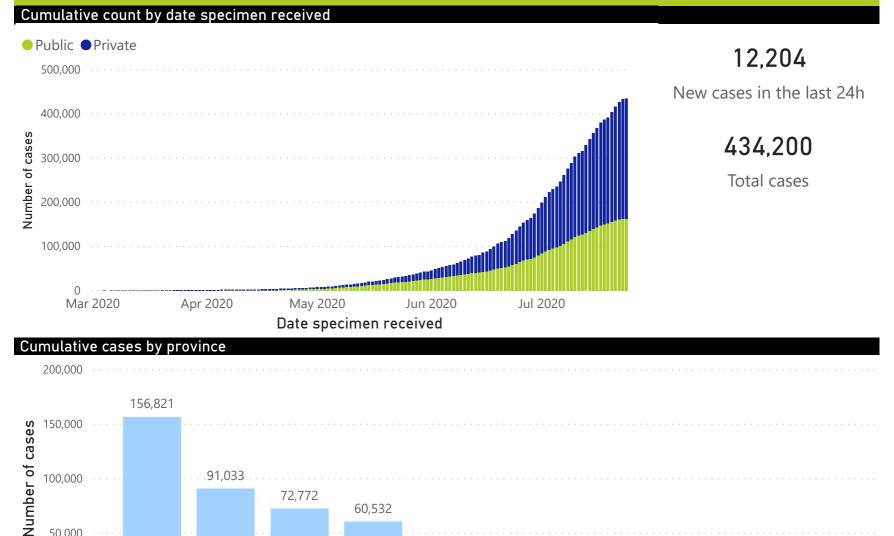
EPUBLIC OF SOUTH AFRICA

health

provisional data and may be updated with further data cleaning.

NATIONAL INSTITUTE FOR COMMUNICABLE DISEASES of the National Health Laboratory Se

Person-level case data



72,772

EasternCape

60,532

Kwazulu-Natal

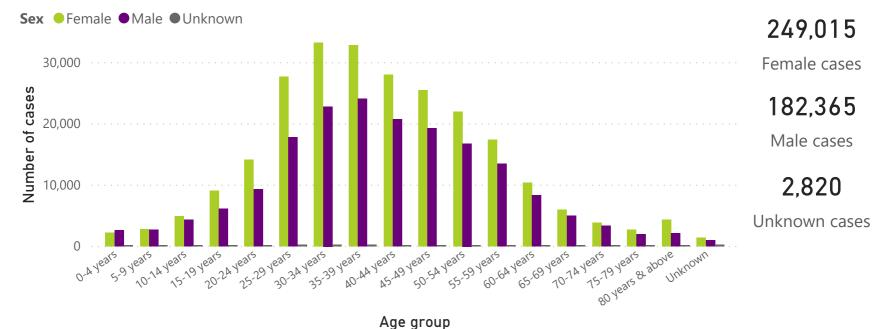


Gauteng

WesternCape

50,000

0



16,942

NorthWest

15,512

FreeState

Province

10,417

Mpumalanga

6,732

Limpopo

3,389

Northern Cape

50

Unknown

For any queries, contact the NICD on https://www.nicd.ac.za/contact-us/

National COVID-19 daily report

health

7/25/2020

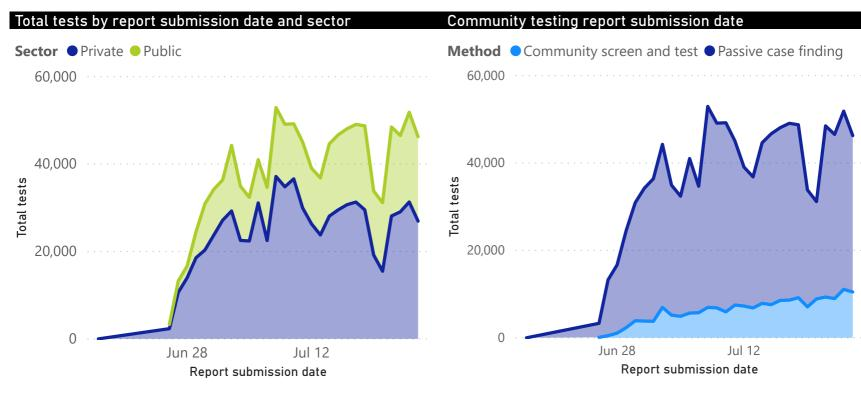
This report collates laboratory data from the public- and private-sectors. Laboratory test data have been de-duplicated to the level of individual persons. These are PUBLIC OF SOUTH AFRICA provisional data and may be updated with further data cleaning. Case-finding method as captured by the laboratory information system.

NATIONAL INSTITUTE FOR COMMUNICABLE DISEASES of the National Health Laboratory Se

COVID-19 PCR testing data

All testing data Testing data by case-finding method									
Sector	Total tests	% Total tests	New tests	% New tests	Case finding method	Total tests	% Total tests	New tests	% New tests
Private	1,548,117	57%	26,959	58%	Passive case finding	2,127,242	78%	35,821	77%
Public	1,182,695	43%	19,365	42%	Community screen and test	603,570	22%	10,503	23%
Total	2,730,812	100%	46,324	100%	Total	2,730,812	100%	46,324	100%

*Case-finding method as captured by the laboratory information system.



Comparison of daily cases and tests performed



For any queries, contact the NICD on https://www.nicd.ac.za/contact-us/