National COVID-19 daily report

This report collates laboratory data from the public- and private-sectors. Laboratory test data have been de-duplicated to the level of individual persons. These are

27 May 2020

REPUBLIC OF SOUTH AFRICA

health

provisional data and may be updated with further data cleaning.

NATIONAL INSTITUTE FOR COMMUNICABLE DISEASES Division of the National Health Laboratory Ser

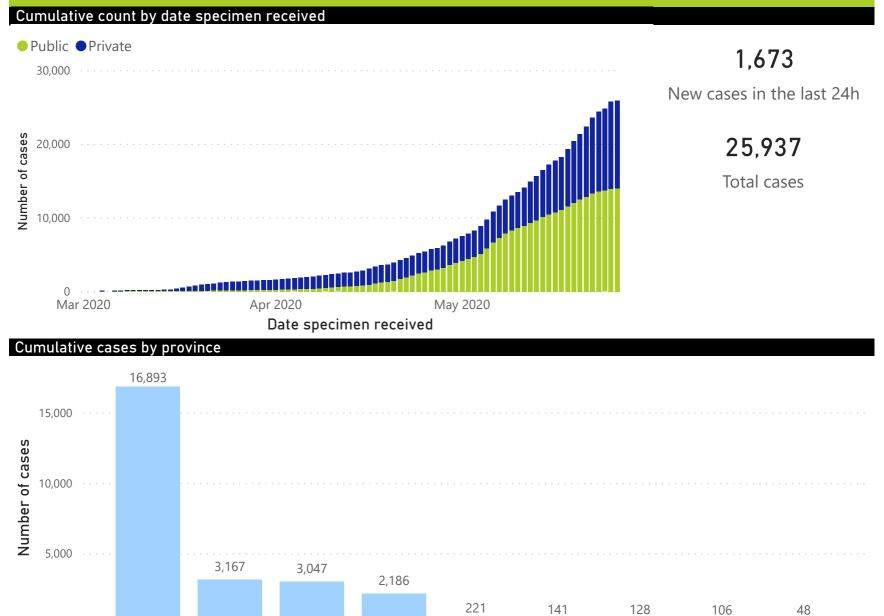
Northern Cape

Mpumalanga

North West

Limpopo

Person-level case data



KwaZulu-Natal Free State Province

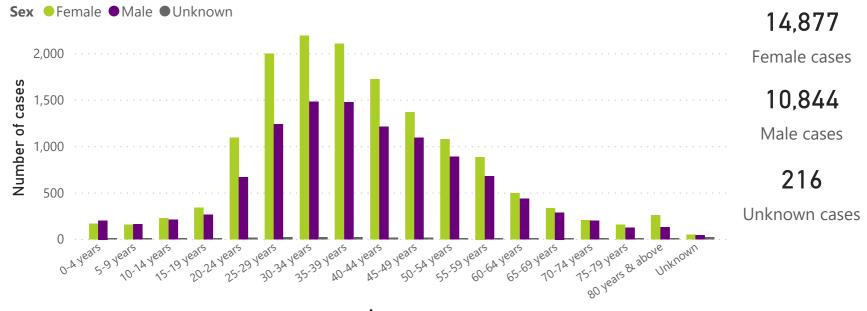


Western Cape

Gauteng

Eastern Cape

0



Age group

For any queries, contact the NICD on https://www.nicd.ac.za/contact-us/

National COVID-19 daily report

health

This report collates laboratory data from the public- and private-sectors. Laboratory test data have been de-duplicated to the level of individual persons. These are EPUBLIC OF SOUTH AFRICA provisional data and may be updated with further data cleaning. Case-finding method

NATIONAL INSTITUTE FOR COMMUNICABLE DISEASES of the National Health Laboratory Servic

27 May 2020

as captured by the laboratory information system.

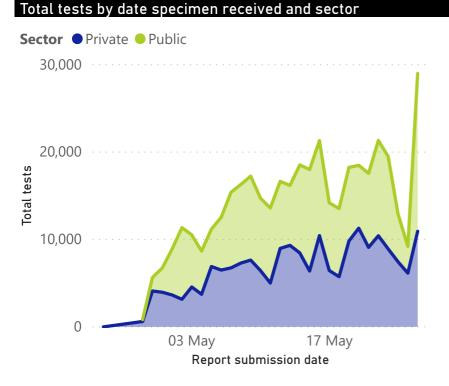
COVID-19 PCR testing data Testing data by case-finding method



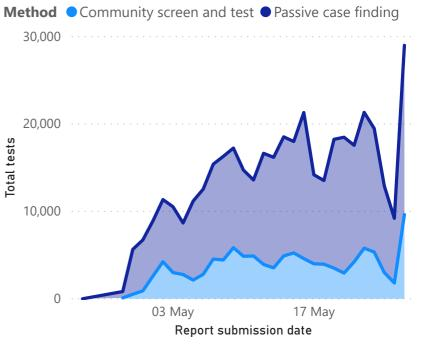
All testing data Sector Total % Total % New New tests tests tests tests Public 325,006 51% 62% 18,065 Private 309,990 49% 38% 10,940 **Total** 634,996 100% 29,005 100%

Case finding method	Total tests	% Total tests	New tests	% New tests
Passive case finding	479,978	76%	19,363	67%
Community screen and test	155,018	24%	9,642	33%
Total	634,996	100%	29,005	100%

*Case-finding method as captured by the laboratory information system.



Community testing data by date specimen received



Comparison of daily cases and tests performed



For any gueries, contact the NICD on https://www.nicd.ac.za/contact-us/