National COVID-19 daily report



0 · · - ---Mar 2020

Apr 2020

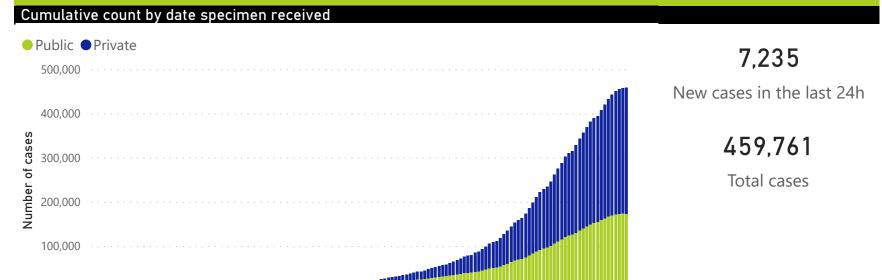
May 2020

Date specimen received

This report collates laboratory data from the public- and private-sectors. Laboratory test data have been de-duplicated to the level of individual persons. These are provisional data and may be updated with further data cleaning.

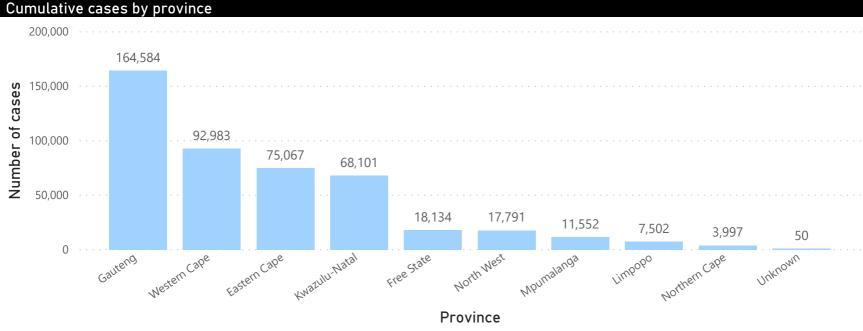


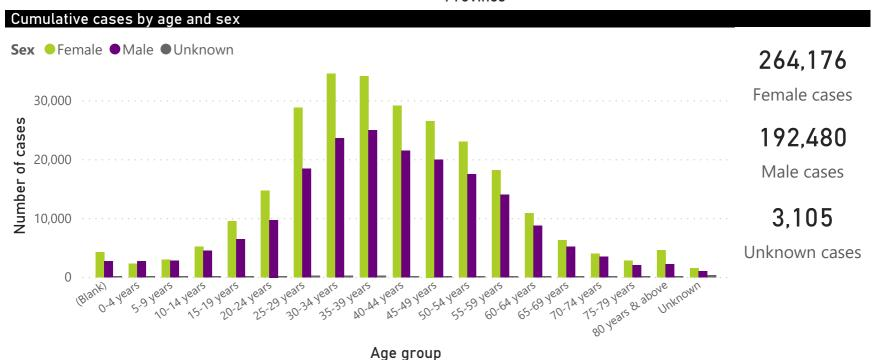




Jun 2020

Jul 2020





National COVID-19 daily report



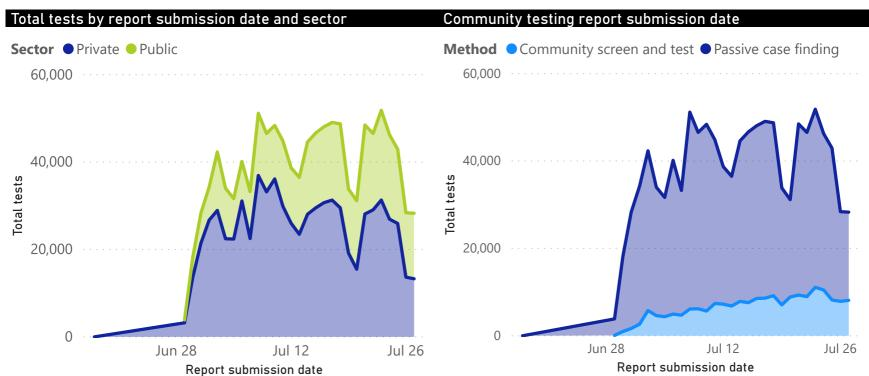
This report collates laboratory data from the public- and private-sectors. Laboratory test data have been de-duplicated to the level of individual persons. These are PUBLIC OF SOUTH AFRICA provisional data and may be updated with further data cleaning. Case-finding method as captured by the laboratory information system.



COVID-19 PCR testing data

| All testing data | | | | | Testing data by case-finding method | | | | |
|------------------|----------------|---------------|--------------|----------------|-------------------------------------|----------------|---------------|--------------|-------------|
| Sector | Total tests | % Total tests | New tests | % New tests | Case finding method | Total tests | % Total tests | New tests | % New tests |
| Private | 1,601,142 | 57% | 13,362 | 47% | Passive case finding | 2,202,977 | 78% | 20,256 | 71% |
| Public | 1,229,493 | 43% | 15,062 | 53% | Community screen and test | 627,658 | 22% | 8,168 | 29% |
| Total | 2,830,635 | 100% | 28,424 | 100% | Total | 2,830,635 | 100% | 28,424 | 100% |

^{*}Case-finding method as captured by the laboratory information system.



Comparison of daily cases and tests performed



