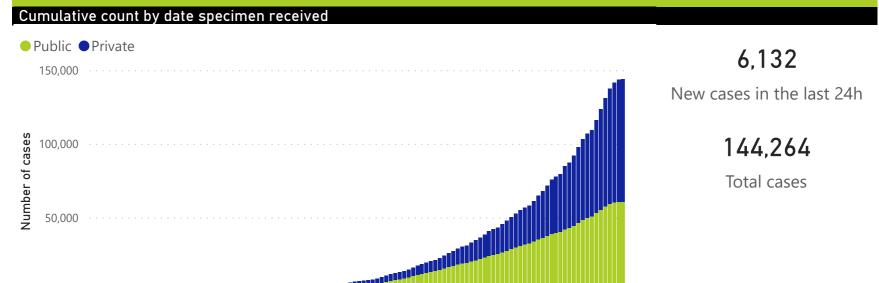
National COVID-19 daily report



This report collates laboratory data from the public- and private-sectors. Laboratory test data have been de-duplicated to the level of individual persons. These are provisional data and may be updated with further data cleaning.







Jun 2020

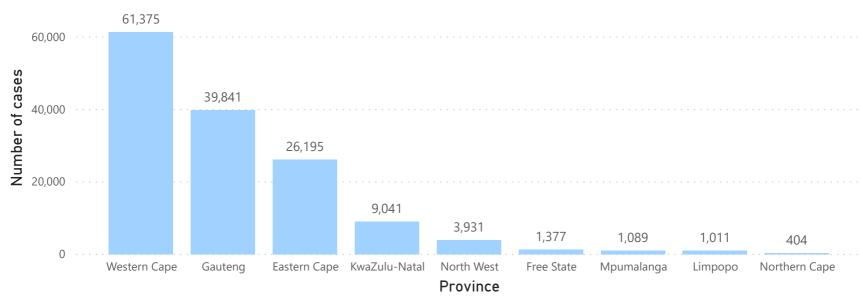
May 2020

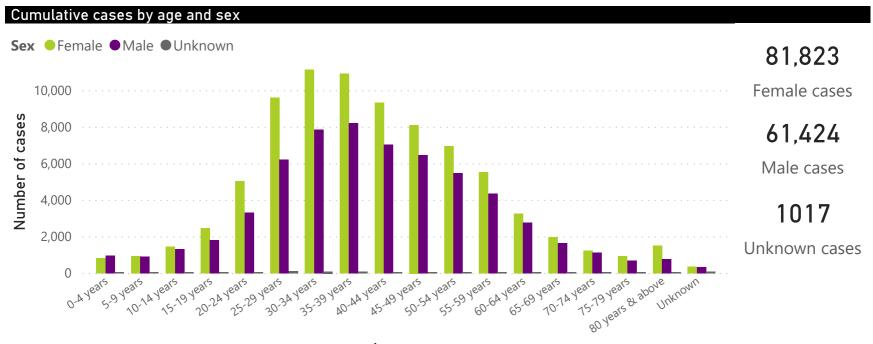
Date specimen received



Apr 2020

Mar 2020





Age group

National COVID-19 daily report



This report collates laboratory data from the public- and private-sectors. Laboratory test data have been de-duplicated to the level of individual persons. These are Provisional data and may be updated with further data cleaning. Case-finding method as captured by the laboratory information system.

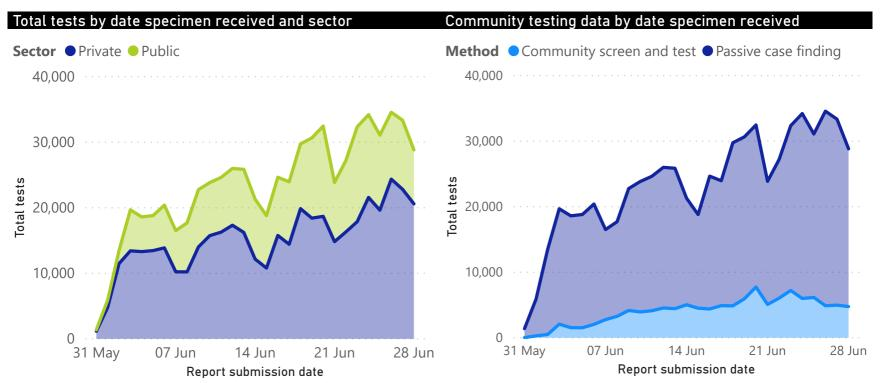


COVID-19 PCR testing data

All testi	ll testing data							
Sector	Total tests	% Total tests	New tests	% New tests	^	Case fir		
Private	825,828	52%	21,580	72%		Passive		
Public	771,167	48%	8,331	28%		Commu		
Total	1,596,995	100%	29,911	100%	V	Total		

	resting data by case-infaming method								
	Case finding method	Total tests	% Total tests	New tests	% New tests				
,	Passive case finding	1,199,964	75%	25,060	84%				
	Community screen and test	397,031	25%	4,851	16%				
	Total	1,596,995	100%	29,911	100%				

^{*}Case-finding method as captured by the laboratory information system.



Comparison of daily cases and tests performed

Total tests and number of cases by date specimen received

