National COVID-19 daily report

This report collates laboratory data from the public- and private-sectors. Laboratory test data have been de-duplicated to the level of individual persons. These are provisional data and may be updated with further data cleaning.

NATIONAL INSTITUTE FOR

COMMUNICABLE DISEASES

n of the National Health Laboratory Se

Male cases

334

Unknown cases

80 years & above

Unknown

75-79 years

10-74 years

65-69 years

05 June 2020

2,000

1,000

0

0-4 yea'

10-14 years

5-9 years

15-19 years

20-24 years

25-29 years

30-34 years

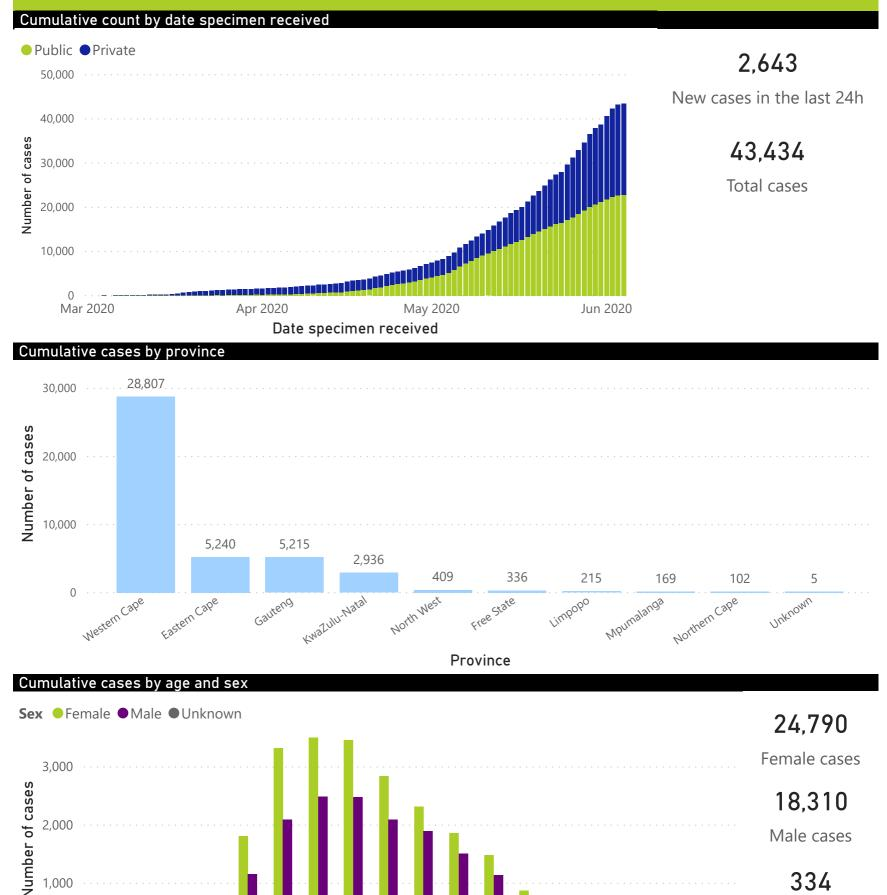
35-39 years

40-44 years

health

EPUBLIC OF SOUTH AFRICA

Person-level case data



Age group

45-49 years

For any queries, contact the NICD on https://www.nicd.ac.za/contact-us/

50-54 years

55-59 years

60-64 years

National COVID-19 daily report

health

This report collates laboratory data from the public- and private-sectors. Laboratory test data have been de-duplicated to the level of individual persons. These are BULIC OF SOUTH AFRICA provisional data and may be updated with further data cleaning. Case-finding method

COMMUNICABLE DISEASES of the National Health Laboratory Se

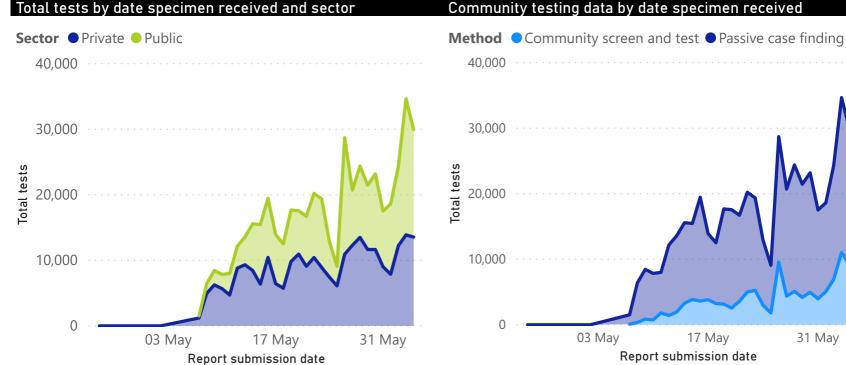
05 June 2020

as captured by the laboratory information system.

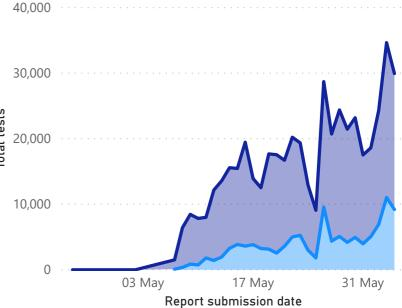
COVID-19 PCR testing data

All testing data					Testing data by case-finding method					
Sector	Total tests	% Total tests	New tests	% New tests	Case finding method	Total tests	% Total tests	New tests		
Public	435,129	51%	16,642	55%	Passive case finding	640,816	75%	20,751		
Private	415,742	49%	13,554	45%	Community screen and test	210,055	25%	9,445		
Total	850,871	100%	30,196	100%	Total	850,871	100%	30,196		

*Case-finding method as captured by the laboratory information system.



Community testing data by date specimen received



Comparison of daily cases and tests performed



For any queries, contact the NICD on https://www.nicd.ac.za/contact-us/