



80 years & above

Unknown

15-79 years

Unknown cases

Age group

50-54 years

55-59 years

60-64 years

65-69 years

10-74 years

45-49 years

2,000

1,000

0

0-4 years

10-14 years

5-9 years

15-19 years

20-24 years

25-29 years

30-34 years

35-39 years

40-44 years

For any queries, contact the NICD on https://www.nicd.ac.za/contact-us/

## National COVID-19 daily report

health

This report collates laboratory data from the public- and private-sectors. Laboratory test data have been de-duplicated to the level of individual persons. These are UBLIC OF SOUTH AFRICA provisional data and may be updated with further data cleaning. Case-finding method

NATIONAL INSTITUTE FOR COMMUNICABLE DISEASES of the National Health Laboratory Se

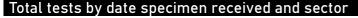
08 June 2020

as captured by the laboratory information system.

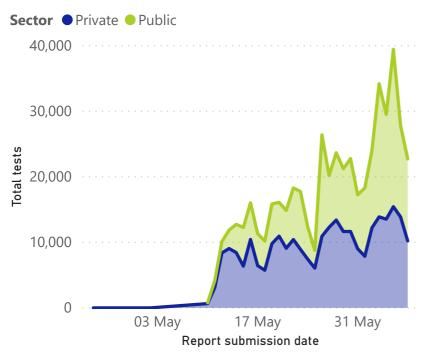
## COVID-19 PCR testing data

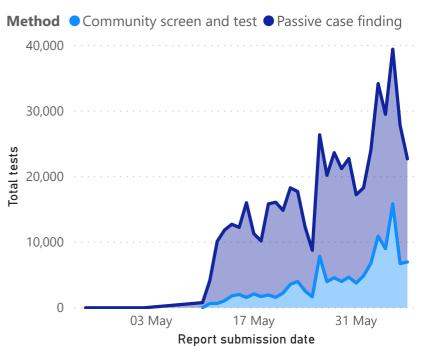
All testing data					Testing data by case-finding method						
Sector	Total tests	% Total tests	New tests	% New tests	^	Case finding method	Total tests	% Total tests	New tests	% New tests	
Public	487,744	52%	12,757	56%		Passive case finding	701,519	74%	15,766	69%	
Private	455,314	48%	10,226	44%		Community screen and test	241,540	26%	7,217	31%	
1						Total	943,059	100%	22,983	100%	
Total	943,059	100%	22,983	100%	Ť	10141	5-5,055	10070	22,303	10070	

\*Case-finding method as captured by the laboratory information system.

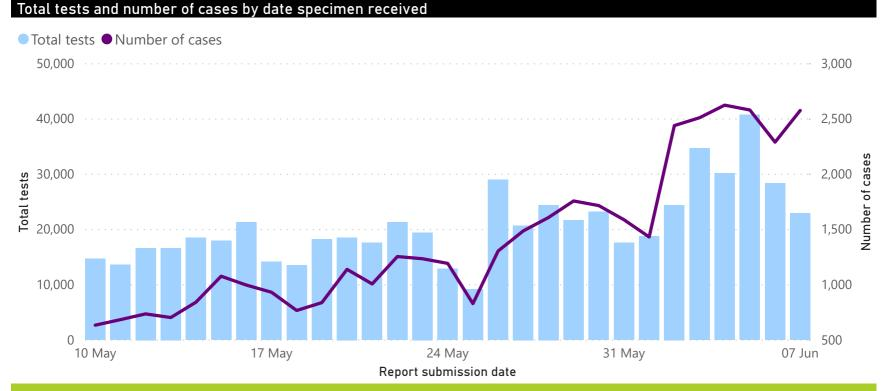


## Community testing data by date specimen received





## **Comparison of daily cases and tests performed**



For any gueries, contact the NICD on https://www.nicd.ac.za/contact-us/