

Home > What we do > Coronavirus updates and guidance > Coronavirus numbers in London

Coronavirus numbers in London

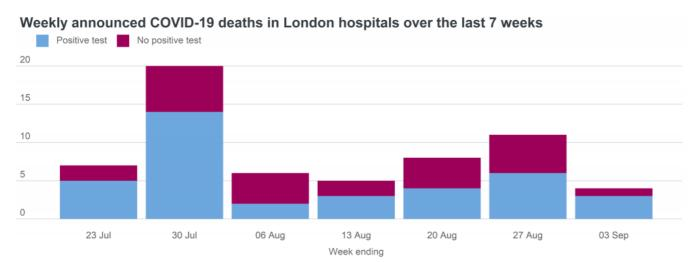
In the week ending 04 September 2020 in London hospitals, **3** people that have tested positive for COVID-19 have died. Additionally, COVID-19 was mentioned on the death certificates of **one** person.

The total number of deaths in London hospitals of patients who had tested positive for COVID-19 is now **6,162**. The total number of deaths in London hospitals where COVID-19 was mentioned on the death certificate is now **238**.

These data are published by NHS England and updated weekly with the deaths from the most recently completed reporting period.

- Weekly reported deaths in London hospitals
- Occurrences and delays in reporting
- Deaths outside of hospitals

Weekly reported deaths in London hospitals



Source: NHS England COVID-19 Daily Deaths Graphic by GLA City Intelligence

	Rest of England (positive test)	Rest of England (no positive test)	London (positive test)	London (no positive test)
23 July	82	20	5	2
30 July	77	27	14	6
6 Aug	46	20	2	4
13 Aug	61	27	3	2
20 Aug	38	22	4	4
27 Aug	45	17	6	5
03 Sept	52	25	3	1

Source: NHS COVID-19 Daily Deaths

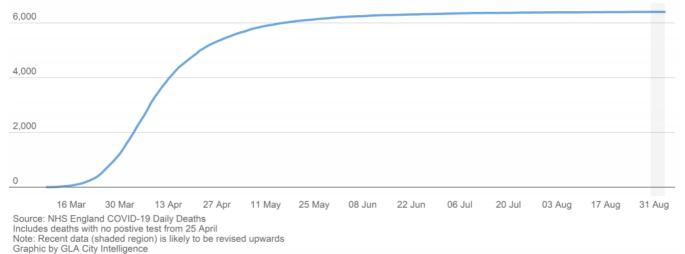
Occurrences and delays in reporting

Confirmation of COVID-19 diagnosis, death notification and reporting in central figures can take up to several days and the hospitals providing the data are under significant operational pressure. This means that the totals reported at 5pm on each day may not include

all deaths that occurred on that day or on recent prior days.

The data published by NHS England includes both date of occurrence and reporting. Deaths by date of occurrence and cumulative deaths are plotted below. Due to the delay in reporting, recent data is expected to be revised upwards in coming days.





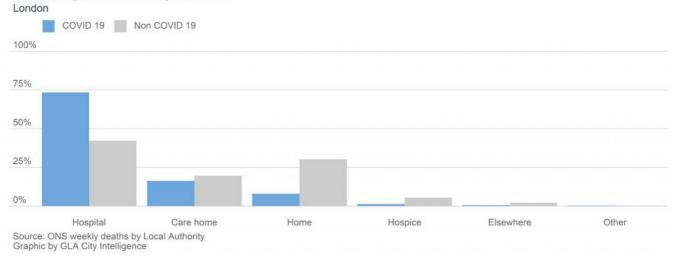
Source: NHS COVID-19 Daily Deaths

Note: recent data (shaded region) is likely to change.

Deaths outside of hospitals

ONS have published data for deaths by place of occurrence. Up to 14 August, 73% of deaths in London recorded as involving COVID-19 occurred in hospitals (this compares with 42% for all causes of death).

Percentage of deaths by location



Source: ONS weekly deaths by Local Authority

View our page on the Datastore


Share this page

How helpful was this page? Select rating

Thank you for rating. Is your feedback about...

low this page looks and feels
he website as a whole
s to improve our website by telling us a bit more about your experience (optional)
Γ

Related articles



Coping with grief

Charities and organisations offer guidance, advice, and support to deal with bereavement during the coronavirus pandemic



Coronavirus & wellbeing

Find the right tools to help you, your family and friends feel better during times of uncertainty.



Coronavirus: Volunteering

Find information on volunteering safely in your community during the coronavirus outbreak.



Join #ClapForOurCarers

We're joining the #ClapForOurCarers every Thursday at 8pm to show our support for NHS staff.

Copyright Greater London Authority 2020

We use cookies to ensure that we give you the best experience on our website. Find out more about cookies in our privacy policy.