

Home > What we do > Coronavirus updates and guidance > Coronavirus numbers in London

## Coronavirus numbers in London

In the week ending 23 October 2020 in London hospitals, **55** people that have tested positive for COVID-19 have died. Additionally, COVID-19 was mentioned on the death certificates of **6** people.

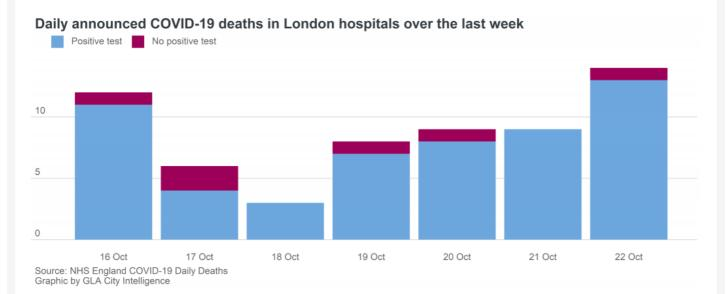
The total number of deaths in London hospitals of patients who had tested positive for COVID-19 is now **6,341**. The total number of deaths in London hospitals where COVID-19 was mentioned on the death certificate is now **270**.

These data are published by NHS England and updated weekly with the deaths from the most recently completed reporting period.

Visit the official UK Government website for data and insights on Coronavirus (COVID-19).

- Weekly reported deaths in London hospitals
- Occurrences and delays in reporting
- Deaths outside of hospitals

#### Weekly reported deaths in London hospitals



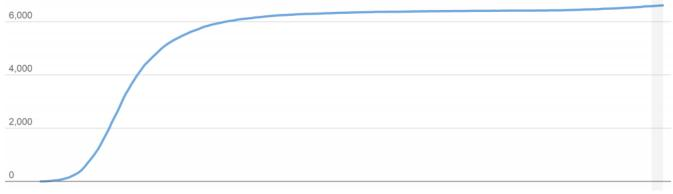
	Rest of England (positive test)	Rest of England (no positive test)	London (positive test)	London (no positive test)
10 Sept	48	7	4	1
17 Sept	65	13	6	3
24 Sept	127	22	25	7
1 Oct	203	20	22	3
8 Oct	255	29	28	6
15 Oct	407	26	39	6
22 Oct	679	31	55	6

Source: NHS COVID-19 Daily Deaths

Confirmation of COVID-19 diagnosis, death notification and reporting in central figures can take up to several days and the hospitals providing the data are under significant operational pressure. This means that the totals reported at 5pm on each day may not include all deaths that occurred on that day or on recent prior days.

The data published by NHS England includes both date of occurrence and reporting. Deaths by date of occurrence and cumulative deaths are plotted below. Due to the delay in reporting, recent data is expected to be revised upwards in coming days.

### Cumulative COVID-19 deaths in London hospitals by date of occurrence



27 Apr 11 May 25 May 08 Jun 22 Jun 06 Jul 20 Jul 03 Aug 17 Aug 31 Aug 14 Sep 28 Sep 12 Oct 16 Mar 30 Mar 13 Apr

Source: NHS England COVID-19 Daily Deaths

Includes deaths with no postive test from 25 April Note: Recent data (shaded region) is likely to be revised upwards

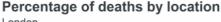
Graphic by GLA City Intelligence

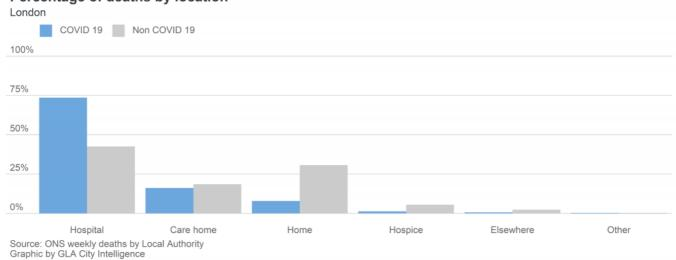
Source: NHS COVID-19 Daily Deaths

Note: recent data (shaded region) is likely to change.

#### **Deaths outside of hospitals**

ONS have published data for deaths by place of occurrence. Up to 14 August, 73% of deaths in London recorded as involving COVID-19 occurred in hospitals (this compares with 42% for all causes of death).





Source: ONS weekly deaths by Local Authority

View our page on the Datastore

View our Cases Datastore page

#### Need this information in a different format?

To request an accessible PDF, large print, easy read, audio recording, braille or other format:

• get in touch via our online form or email [email protected]

• call 020 7983 4100 (Monday to Friday, 9am - 5pm)

We'll consider your request and get back to you in 5 working days.

## Share this page


## How helpful was this page? Select rating

Thank you for rating. Is your feedback about...

- The information on this page
- How this page looks and feels
- The website as a whole

Help us to improve our website by telling us a bit more about your experience (optional)

# **Related articles**




# What you need to know

We must act to control further spread of the coronavirus, here is what you need to know.



# Coping with grief

Charities and organisations offer guidance, advice, and support to deal with bereavement during the coronavirus pandemic



# Coronavirus & wellbeing

Find the right tools to help you, your family and friends feel better during times of uncertainty.



# **Coronavirus: Volunteering**

Find information on volunteering safely in your community during the coronavirus outbreak.

Copyright Greater London Authority 2020

We use cookies to ensure that we give you the best experience on our website. Find out more about cookies in our privacy policy.