

Home > What we do > Coronavirus updates and guidance > Coronavirus (COVID-19) numbers in London

## Coronavirus (COVID-19) numbers in London

Last updated: Friday 11 December at 09:15am

On 10 December 2020 the daily number of new people tested positive for COVID-19 in London was reported as **4,144**. The total number of COVID-19 cases reported up to 10 December 2020 in London is **188,039**.

In the most recent week of complete data, 29 November 2020 - 05 December 2020, 17,131 people tested positive in London, a rate of 191 cases per 100,000 population. This compares with 14,141 cases and a rate of 158 for the previous week.

For England as a whole there were 153 cases per 100,000 population for the week ending 05 December 2020.

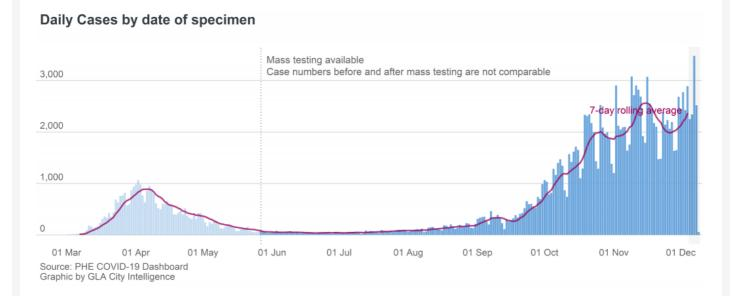
On 09 December 2020 there were **1,582** COVID-19 patients in London hospitals. This compares with **1,493** patients on 02 December 2020.

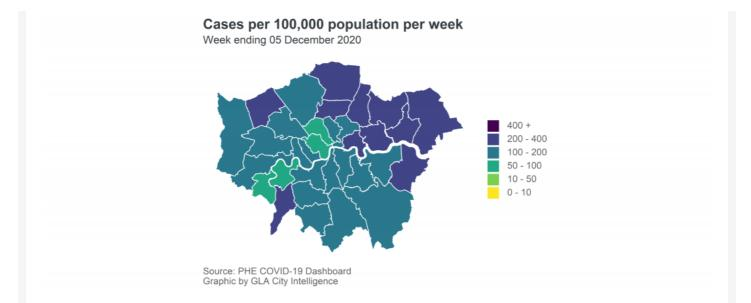
On 09 December 2020 there were **241** COVID-19 patients in mechanical ventilation beds in London hospitals. This compares with **256** patients on 02 December 2020.

On 10 December 2020 it was announced that **34** people had died in London hospitals following a positive test for COVID-19. The total number of people who have died following a positive test for COVID-19 in London hospitals up to 10 December 2020 is **7,300**.

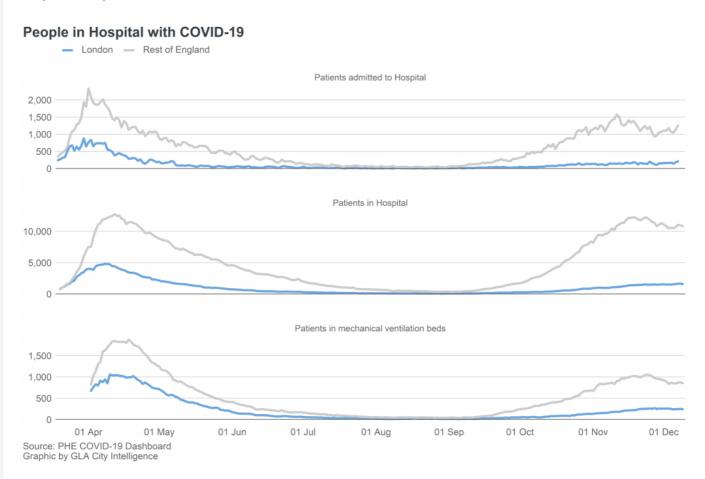
- Daily COVID-19 cases in London
- People in hospital with COVID-19
- Daily announced COVID-19 deaths in London hospitals
- Weekly announced deaths in London hospitals
- Daily COVID-19 deaths in London hospitals by date of occurrence

#### Daily COVID-19 cases in London





#### People in hospital with COVID-19



#### Daily announced COVID-19 deaths in London hospitals

NHS England announces the number of patients who have died in hospitals in England and had either tested positive for COVID-19 or where COVID-19 was mentioned on the death certificate.

NHS England figures are updated at 2pm each day and include confirmed death cases reported at 4pm the previous day. Confirmation of COVID-19 diagnosis, death notification, death certificates and reporting in central figures can take up to several days and the hospitals providing the data are under significant operational pressure. This means that the totals reported at 4pm on each day may not include all deaths that occurred on that day or on recent prior days.

	London (positive test)	London (no positive test)	Total deaths
--	------------------------	---------------------------	--------------

	London (positive test)	London (no positive test)	Total deaths
10 December	34	2	36
09 December	30	3	33
08 December	37	1	38
07 December	22	0	22
06 December	13	4	17
05 December	33	1	34
04 December	24	4	28

Source: NHS COVID-19 Daily Deaths

#### Weekly announced deaths in London hospitals

#### Weekly announced COVID-19 deaths in London hospitals over the last 10 weeks

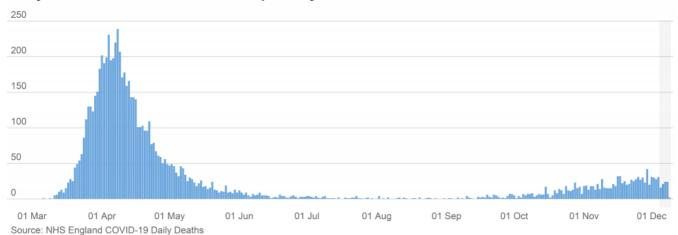


Source: NHS England COVID-19 Daily Deaths Graphic by GLA City Intelligence

#### Daily COVID-19 deaths in London hospitals by date of occurrence

The figure below shows the number of COVID-19 deaths in London hospitals on the date the deaths occurred. This data differs from the number of deaths announced per day due to the time lag between date of death and reporting. Recent data is likely to be revised upwards.

#### Daily COVID-19 deaths in London hospitals by date of occurrence



Note: Recent data (shaded region) is likely to be revised upwards Graphic by GLA City Intelligence

For further information on COVID-19 please visit:

- the official UK Government website for data and insights on Coronavirus (COVID-19)
- the London Datastore Cases page for further analysis of cases in London
- the London Datastore Deaths page for further analysis of deaths in London

Share this page


### Need a document on this page in an accessible format?

If you use assistive technology (such as a screen reader) and need a version of a PDF or other document on this page in a more accessible format, please get in touch via our <u>online form</u> and tell us which format you need.

It will also help us if you tell us which assistive technology you use. We'll consider your request and get back to you in 5 working days.

How	w helpful was this page? Select rating
Thai	ank you for rating. Is your feedback about
0	The information on this page
0	How this page looks and feels
O	The website as a whole
Help	p us to improve our website by telling us a bit more about your experience (optional)

#### **Related articles**




#### What you need to know

We must act to control further spread of the coronavirus, here is what you need to know.



# Coping with grief

Charities and organisations offer guidance, advice, and support to deal with bereavement during the coronavirus pandemic



# Coronavirus & wellbeing

Find the right tools to help you, your family and friends feel better during times of uncertainty.



# Coronavirus: Volunteering

Find information on volunteering safely in your community during the coronavirus outbreak.

Copyright Greater London Authority 2020

We use cookies to ensure that we give you the best experience on our website. Find out more about cookies in our privacy policy.