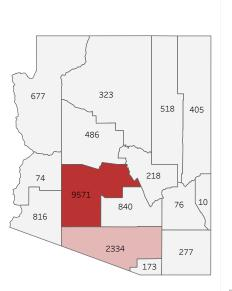
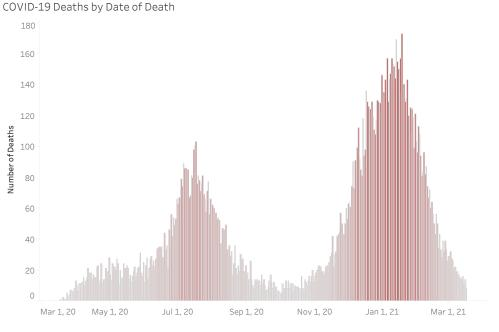


COVID-19 Deaths by County

Data will not be shown for counties with fewer than three deaths.

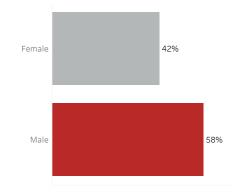




Recent deaths may not be reported yet. Cases missing the date of death are excluded from the graph above, but are included in all other numbers.

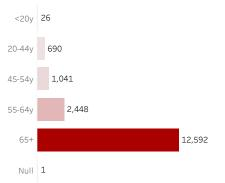
© Mapbox © OSM

COVID-19 Deaths by Gender

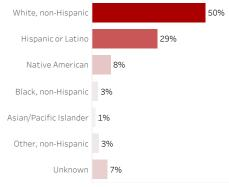


Date Updated:

3/23/2021



COVID-19 Deaths by Race/Ethnicity



6

COVID-19 Deaths by Age Group