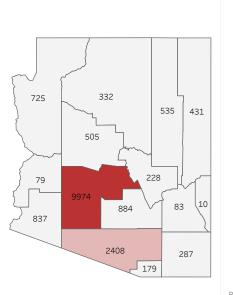
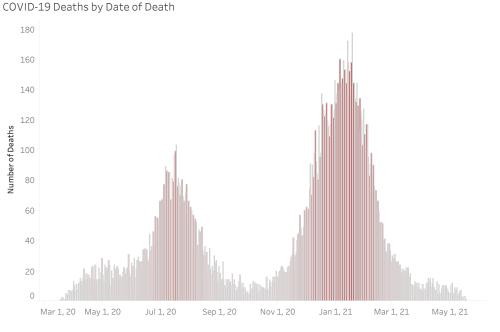


COVID-19 Deaths by County

Data will not be shown for counties with fewer than three deaths.

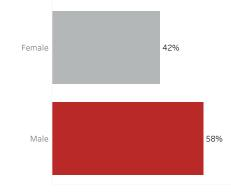




Recent deaths may not be reported yet. Cases missing the date of death are excluded from the graph above, but are included in all other numbers.

## © Mapbox © OSM

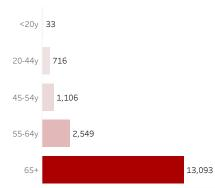
## COVID-19 Deaths by Gender



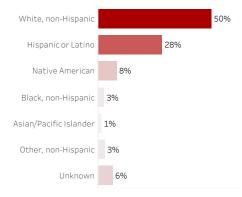
Date Updated: 5

5/19/2021

## COVID-19 Deaths by Age Group



## COVID-19 Deaths by Race/Ethnicity



6