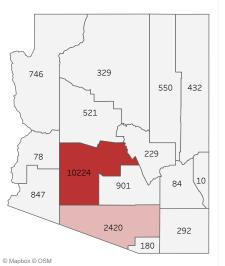
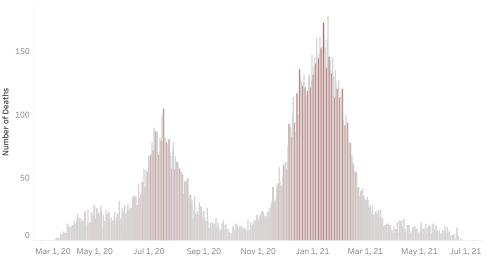


COVID-19 Deaths by Date of Death

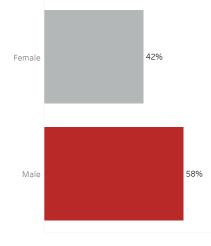
COVID-19 Deaths by County Data will not be shown for counties with fewer than three deaths





Recent deaths may not be reported yet. Cases missing the date of death are excluded from the graph above, but are included in all other numbers.

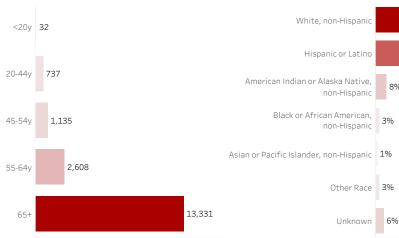




Date Updated:

6/20/2021

## COVID-19 Deaths by Age Group



## COVID-19 Deaths by Race/Ethnicity

50%

28%

8%

3%