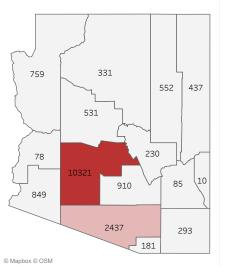
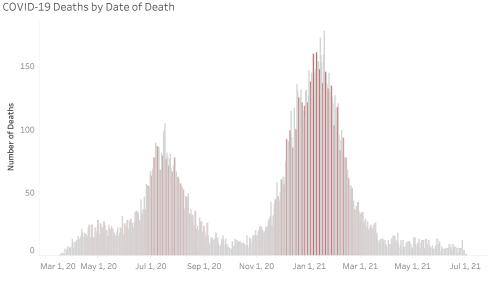


COVID-19 Deaths by County Data will not be shown for counties with fewer than three deaths





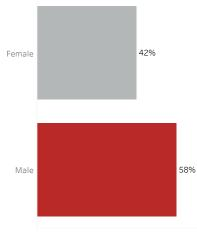
Recent deaths may not be reported yet. Cases missing the date of death are excluded from the graph above, but are included in all other numbers.

COVID-19 Deaths by Race/Ethnicity

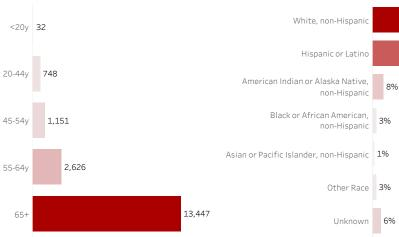
50%

28%





COVID-19 Deaths by Age Group



Date Updated:

7/7/2021