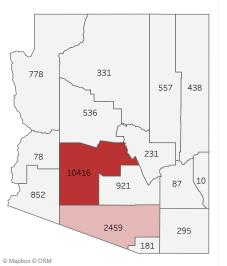
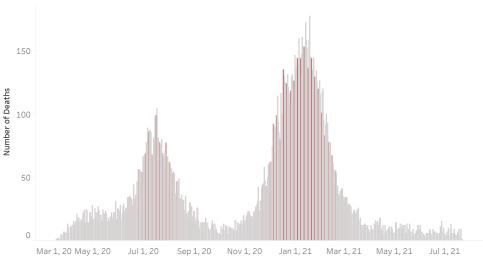


COVID-19 Deaths by Date of Death

COVID-19 Deaths by County Data will not be shown for counties with fewer than three deaths





0

50%

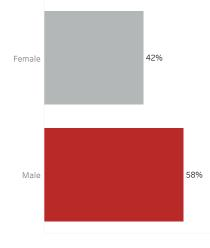
28%

8%

Recent deaths may not be reported yet. Cases missing the date of death are excluded from the graph above, but are included in all other numbers.

COVID-19 Deaths by Race/Ethnicity





Date Updated:

7/24/2021

COVID-19 Deaths by Age Group

