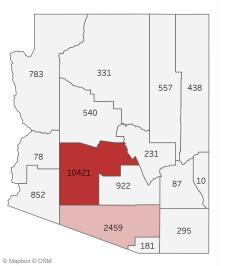
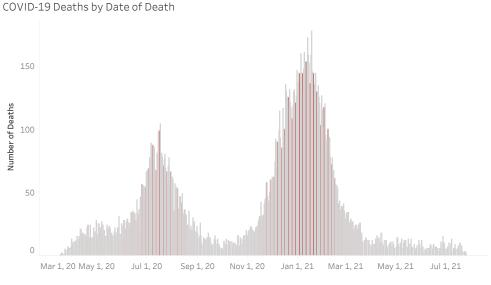


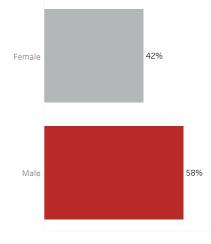
COVID-19 Deaths by County Data will not be shown for counties with fewer than three deaths





Recent deaths may not be reported yet. Cases missing the date of death are excluded from the graph above, but are included in all other numbers.

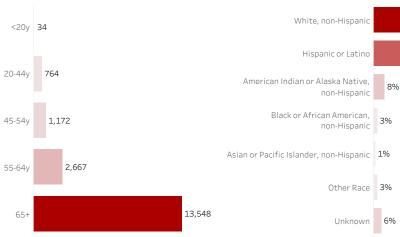




Date Updated:

7/28/2021

COVID-19 Deaths by Age Group



COVID-19 Deaths by Race/Ethnicity

0

50%

28%