

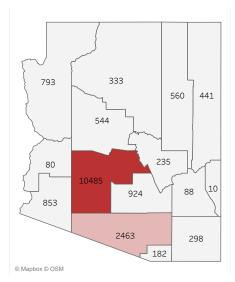


Hover over the icon to get more information on the data in this dashboard.  $\label{eq:control}$ 

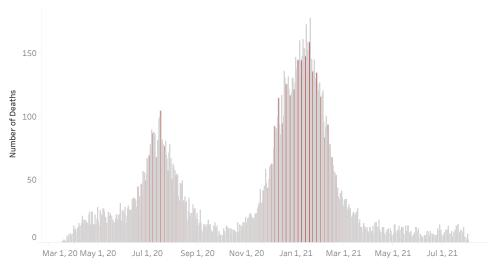




Data will not be shown for counties with fewer than three deaths.

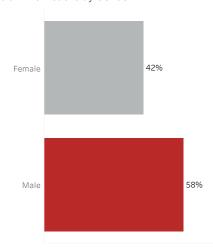


## COVID-19 Deaths by Date of Death

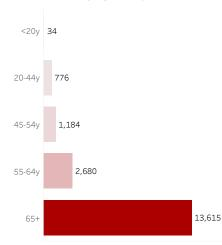


Recent deaths may not be reported yet. Cases missing the date of death are excluded from the graph above, but are included in all other numbers.

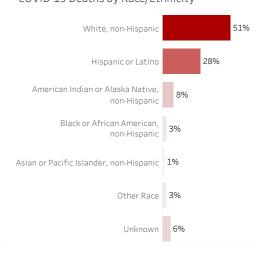
COVID-19 Deaths by Gender



COVID-19 Deaths by Age Group



COVID-19 Deaths by Race/Ethnicity



Date Updated:

8/4/2021