

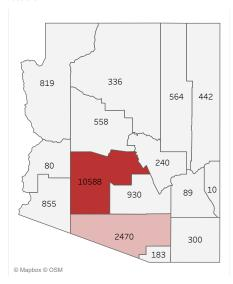


Hover over the icon to get more information on the data in this dashboard.  $\label{eq:control}$ 

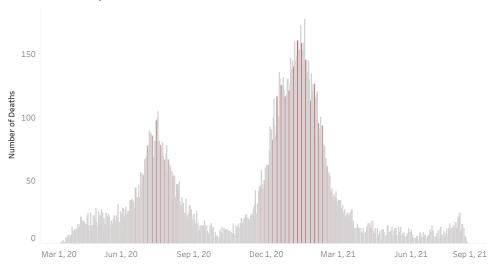




Data will not be shown for counties with fewer than three deaths

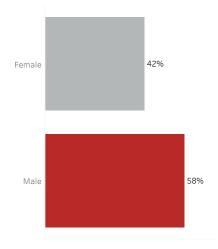


## COVID-19 Deaths by Date of Death

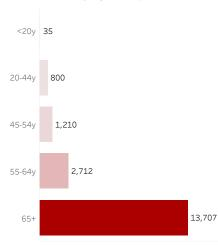


 $Recent deaths may not be reported yet. \ Cases missing the date of death are excluded from the graph above, but are included in all other properties of the date of death are excluded from the graph above. \\$ 

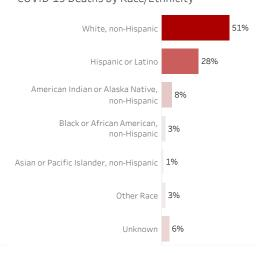




## COVID-19 Deaths by Age Group



## COVID-19 Deaths by Race/Ethnicity



Date Updated:

8/16/2021