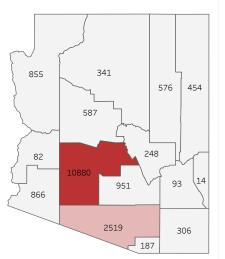
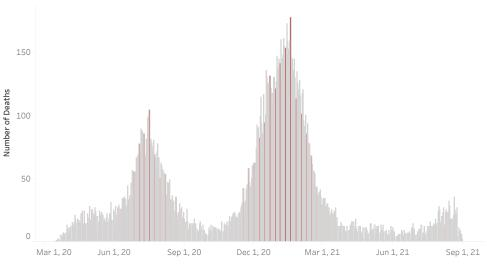


COVID-19 Deaths by Date of Death

COVID-19 Deaths by County Data will not be shown for counties with fewer than three deaths





0

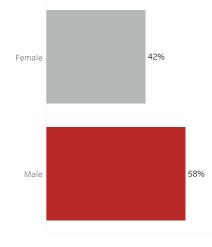
51%

28%

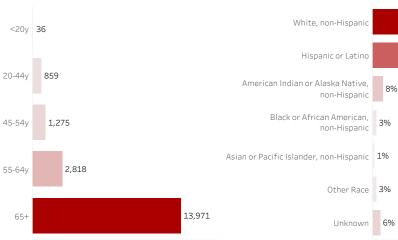
Recent deaths may not be reported yet. Cases missing the date of death are excluded from the graph above, but are included in all other numbers.

COVID-19 Deaths by Race/Ethnicity





COVID-19 Deaths by Age Group



Date Updated:

9/3/2021